

Princeton Architectural Press New York The National Building Museum Washington, D.C.

Alanna Stang and Christopher Hawthorne

NEW DIRECTIONS IN SUSTAINABLE ARCHITECTURE

Published by Princeton Architectural Press 37 East Seventh Street New York, New York 10003

For a free catalog of books, call 1.800.722.6657. Visit our web site at www.papress.com.

© 2005 Princeton Architectural Press All rights reserved Printed and bound in China 08 07 06 05 5 4 3 2 1 First edition

No part of this book may be used or reproduced in any manner without written permission from the publisher, except in the context of reviews.

Every reasonable attempt has been made to identify owners of copyright. Errors or omissions will be corrected in subsequent editions.

This book was made possible by a generous grant from the Graham Foundation.

acquisitions editor: Mark Lamster project editor: Nancy Eklund Later design & typography: Pure+Applied, NYC

SPECIAL THANKS TO: Nettie Aljian, Nicola Bednarek, Janet Behning, Megan Carey, Penny (Yuen Pik) Chu, Russell Fernandez, Jan Haux, Clare Jacobson, John King, Linda Lee, Katharine Myers, Lauren Nelson, Jane Sheinman, Scott Tennent, Jennifer Thompson, Joseph Weston, and Deb Wood of Princeton Architectural Press—Kevin C. Lippert, publisher

Library of Congress Cataloging-in-Publication Data Stang, Alanna, 1970-The green house: new directions in sustainable architecture / Alanna Stang and Christopher Hawthorne. —1st ed. cm. Accompanies an exhibition held at the National Building Museum in, Washington, DC. ISBN 1-56898-481-2 (alk. paper) 1. Sustainable architecture— Exhibitions. 2. Ecological houses-Exhibitions. I. Hawthorne, Christopher. II. Title. NA2542.36.S73 2005 728'.37'09049-dc22 2005000193

For András, Rachel, and Willa; and for architects, writers, and environmentalists to come

Dedication 5

o INTRODUCTION	Camera-Ready
	National Building Museum
	Executive Director
9 FOREWORD	Chase Rynd

20 P.A.R.A.S.I.T.E. Project	Korteknie Stuhlmacher
Rotterdam, The Netherlands	Architecten
26 156 Reade Street New York, New York	Studio Petrarca
30 Colorado Court Santa Monica, California	Pugh + Scarpa Architecture
3 4 Viikki Helsinki, Finland	Various architects
38 1310 East Union Street Seattle, Washington	The Miller/Hull Partnership
12 Sea Train House Los Angeles, California	Office of Mobile Design
48 The Solaire	Cesar Pelli & Associates
New York, New York	Architects

54 Solar Tube	Georg Driendl Architects
Vienna, Austria	
62 Charlotte Residence Charlotte, North Carolina	William McDonough + Partners
68 Villa Sari Pori, Finland	ARRAK Arkkitedhit
74 Little Tesseract Rhinebeck, New York	Steven Holl Architects
80 Mill Valley Straw-Bale House Marin County, California	Arkin Tilt Architects
84 Naked House	Shigeru Ban Architects

92 House with Shades Jebenhausen, Germany	Achenbach Architecten + Designer
96 SolarHaus III Ebnet-Kappel, Switzerland	Schwarz Architektur
100 Great (Bamboo) Wall Shuiguan-Badaling, China	Kengo Kuma & Associates
106 R128 Stuttgart, Germany	Werner Sobek Ingenieure

Contents

112	Waterside	
114	Howard House West Pennant, Nova Scotia	Brian MacKay-Lyons Architects
120	Swart Residence Melbourne, Australia	Cocks Carmichael
126	Lake Washington House Mercer Island, Washington	Olson Sundberg Kundig Allen Architects
130	Walla Womba Guest House Tasmania	1+2 Architecture
134	McKinley House Venice, California	David Hertz Architects/ Syndesis

12 Tucson Mountain He Tucson, Arizona	ouse Rick Joy Architects
48 Giles Loft/Studio San Antonio, Texas	Lake/Flato Architects
54 Loloma 5 Lofts Scottsdale, Arizona	Will Bruder Architects

160 Tropics		
162 Casuarina Beach House Kingscliff, New South Wales	Lahz Nimmo Architects	
168 Taylor House Scotland Cay, Bahamas	Frank Harmon and Associates	
174 Casa de Carmen Baja California, Mexico	Leddy Maytum Stacy Associates	

182 Glide House Michelle Kaufmann Designs

180 Anywhere

188 FEATURED ARCHITECTS
190 RESOURCES

Contents

ACKNOWLEDGMENTS

We are deeply grateful to the Graham Foundation for Advanced Studies in the Fine Arts for its early financial support of this project. We thank Mark Lamster for signing on when the ideas were just half-baked and Nancy Eklund Later for smart, cleareyed edits, as well as their colleagues at Princeton Architectural Press. We're most appreciative of Paul Carlos and Urshula Barbour of Pure+Applied for giving the project such a fitting form. Their generous talent, keen insight, and tireless patience made the process as rewarding as the end product. We're also indebted to our editorial assistants on either coast, Michelle Maisto and Jessica Fine Kleinman, for their fine research and good humor; to Eve M. Kahn and Paul Goldberger for their hearty endorsements; to Jeanne Wikler, Robert Kloos, Johanna Lemola, and Jari Sinkari for helping bridge the gap to architects abroad; as well as to Ann Alter and Harrison Fraker. Finally, we thank each of the architects and photographers whose inspiring work is featured here, along with their staffs.

Alanna Stang and Christopher Hawthorne

FOREWORD

This book, and the exhibition of the same name organized by the National Building Museum, advance a noble if slightly ironic cause—that of making "green" architecture utterly unremarkable. They do so by presenting exemplary projects that are remarkable as architecture, in which environmental responsibility is an integral, if not always obvious, aspect of their design.

A generation ago, the popular imagery of sustainable housing included steeply slanted roofs blanketed by solar panels, rustic walls peeking out above giant earthen berms, and the occasional architectural folly constructed of a motley collection of found items recycled into vernacular building materials. Many such overtly "Earth-friendly" structures were easily mocked by architectural purists, who decried what they saw as the triumph of mundane problem-solving over high-minded aesthetics. Nonetheless, these prototypical green houses played an important role in raising public awareness that the built environment was a significant contributor to the profound degradation and diminishment of limited natural resources.

As with many sociopolitical movements, this early period of radicalism, in which explicit display played a decisive role, was followed by one in which bits and pieces of the philosophy were assimilated into the mainstream, albeit often in a token manner. Some architects appropriated the "look" of environmentalism, perhaps by tossing a sunscreen on a building, but did so with little regard for its solar orientation. Others actively reacted against the movement, especially as historicism once again gained favor among architects and the general public and as developers, at least in the United States, provided eager customers with increasingly gigantic, detached houses.

The contents of this book and exhibition suggest that the sustainability movement, to use a now prevalent term, is reaching maturity. Many architects, engineers, planners, developers, and clients have come to think more strategically about the environmental implications of building, especially in the domestic realm. Moving well beyond the simplistic inclusion of a few green materials or features, they are increasingly conceiving of houses as coherent, holistic systems, with extended life cycles that must be considered throughout the design process. Environmental concerns inform the architecture, of course, but the results can be as aesthetically rich as even the most abstract or theoretical of projects. Sustainability thus assumes another dimension beyond its mere pragmatic and ethical dimensions.

At the National Building Museum, *The Green House: New Directions in Sustainable Architecture* is part of a series of exhibitions about sustainable design. The first of these, *Big & Green: Toward Sustainable Architecture in the 21st Century*, which was presented in 2003, examined skyscrapers and other large-scale structures that successfully address environmental concerns. The museum plans to continue to organize exhibitions and public programs exploring this vital topic and thereby to advocate a future in which environmental sensitivity may be safely assumed in all works of architecture.

Chase W. Rynd Executive Director National Building Museum

Foreword

CAMERA-READY GREEN DESIGN

ONE AFTERNOON SEVERAL MONTHS AGO, we found ourselves waiting in the quiet, impossibly picturesque Swiss town of Domat/Ems to meet an architect named Dietrich Schwarz. Though still in his thirties, Schwarz has already earned a reputation as one of Switzerland's leading practitioners of the environmentally friendly approach to architecture known as sustainable, or "green," design. Using a combination of new, high-tech materials—some of his own invention—and old-fashioned architectural wisdom, he creates houses and other buildings that are snugly energy-efficient and sit lightly on the land.

We had arrived a bit early for our appointment at Schwarz's office, which takes up one half of a pair of shimmery steel-and-glass pavilions he designed in the mid-1990s, not long after finishing architecture school. Although it was a Sunday, and beautiful out, a few of Schwarz's twenty-something staffers were hard at work in the cool, dark interior, their faces lit by glowing computer monitors. One of them led us outside to a sunny courtyard between the buildings, where a modest fountain splashed, and within a couple of minutes Schwarz himself appeared. Though he had driven a short distance from his nearby home, he looked as though he'd come straight from Milan. His dark hair was artfully messy. Precisely edged sideburns curled across each cheek. He was wearing an impeccably tailored dress shirt, perfectly faded jeans, and black leather shoes with the almost violently pointed toes that were just then becoming fashionable.

Standing in front of his elegant, neo-modernist office, Schwarz was a picture of the up-to-date, ready to pose for a spread in *Wallpaper* or *Elle Decor*. At the same time, it became clear once he began talking that he wasn't embarrassed by the idea of passionate environmentalism, unlike many architects who think of themselves as operating close to the cutting edge (and fashion themselves accordingly). On the contrary: his childhood in

this idyllic part of the world has made him committed to an architecture that does its best to protect both the local and the global landscape. And by his own admission he is a zealot when it comes to finding and testing the latest sustainable building materials.

It was on that afternoon—probably at the moment Schwarz launched into an energetic description of Power Glass, a type of superefficient solar paneling for which he has received a patent—that we realized just how quickly the walls between green architecture and high design were crumbling, opening up new opportunities for crossover between the two realms. That new traffic is particularly notable among residential architects. While green design is also growing quickly in the public and commercial spheres, houses offer an ideal testing ground for the latest in sustainable architecture. Relatively small and self-contained, and often funded by progressive private clients (as opposed to bottom-line-oriented commercial ones), they allow for a unique kind of architectural experimentation. Indeed, many architectural movements and breakthroughs have found their earliest expression in residential work; green architecture is only the latest.

What we soon discovered is that all over the world—but particularly in northern Europe,



R128, by Werner Sobek.

Canada, the United States, Japan, and Australia—residential architects are combining eye-catching contemporary architecture with sustainability. For a book that we believe is the first of its kind, we set out to select the finest examples of this new confluence and explain how each of them came into being: who commissioned these houses and apartment blocks, how their designs evolved, and how their architects and builders managed to balance environmental and aesthetic concerns so effectively.

The more we began to search for such projects, the more we realized not just how many are out there (indeed, we ended up with more qualified projects than we had pages to show them on) but the remarkable regional and architectural variety they represent. Green houses now rise from tightly packed city streets as well as from lush hillsides and rocky seashores. They are single-family dwellings and subsidized apartments, primary residences and weekend getaways. They are sheathed in glass, in bamboo, in synthetic panels made from recycled newspaper. They take their aesthetic cues from primitive dwellings, from organic forms, and, significantly, from architectural predecessors who include the founders of the Bauhaus as surely as Paolo Soleri or Frank Lloyd Wright. In fact, it is becoming impossible to ignore how many green houses are now being designed in the sleek, ornament-free style that has once again become the prevailing architectural approach among high-end architects, particularly younger ones in America and Europe. For the first time in the history of the green design movement, sustainability is being embraced by the very same architects who set the field's stylistic and theoretical agendas.

In addition to Dietrich Schwarz's corner of Switzerland, our search for the houses that fill the following pages took us to locations all around the world. On the edge of Lake Washington, near Seattle, we discovered a new house by the wellknown Pacific Northwest firm Olson Sundberg Kundig Allen. Its design is anchored by a curving u-shaped wall that is an engaging sculptural element and—because it both conducts cool air in the summer and bounces sunlight back into the interior in winter—the key to its remarkable energy-efficiency. Down the coast in Marin County, California, we met Michelle Kaufmann, who had recently left a job in Frank Gehry's office to start her own firm. Kaufmann has designed the modular Glide House, the first mass-produced green home. It can be custom-ordered and then trucked directly

to a building site to be constructed in a matter of weeks; it is already on the market for roughly \$120 per square foot, a bargain given the high quality of its materials and design.

A little further south, we went to see Colorado Court, a forty-four-unit low-income apartment complex in Santa Monica designed by the well-regarded firm Pugh + Scarpa. On the opposite coast, we followed the progress of Rafael Pelli's green apartment tower in Manhattan. The Solaire is the first sustainable residential project of its size or ambition in an American city. And a couple hours north of New York City, we discovered that Steven Holl, a much-lauded architect whose name has rarely, if ever, been mentioned in connection with green design, had designed an addition to his own weekend home that includes a long list of sustainable elements, from solar panels to an inventive natural-ventilation system.

In Europe, we found sustainable dwellings with a level of architectural and environmental sophistication that puts most green buildings in the United States to shame. It is well known that many European countries have building codes that pay significantly more attention to issues of sustainability than those in the United States. Less remarked upon, at least in the American press, has been Europe's substantial investment in new housing that meets stringent sustainability benchmarks. Cities like Helsinki and Stockholm have dedicated huge and valuable swaths of land to green developments, some of which contain several thousand units of housing.

Not all the European projects that fill these pages are publicly subsidized, to be sure. On a steep hillside overlooking Stuttgart, we toured the jaw-dropping R128, a steel-and-glass box designed by the German engineer Werner Sobek as his family residence. Since the days of Mies van der Rohe's Farnsworth House in Plano. Illinois, and its see-through sibling in New Canaan, Connecticut, by Philip Johnson (both finished around 1950), the glass house has stood as the epitome of the modernist aesthetic; unfortunately, such dwellings have often been both uncomfortable to live in (too hot in summer, too cold in winter) and, with their high heating and cooling bills and insensitivity to site, hardly kind to the environment either. Sobek set himself the stiff challenge of starting with the famous typology of the glass house and then making it supremely energy-efficient. His design has certainly been a success in that regard: during

much of the year, the solar panels on the roof provide more electricity than he and his family need to operate the house. (They sell the excess back to the local power company.) Sobek is not the first architect to design a house that creates more power than it uses. But to combine that efficiency with exquisitely proportioned, glass-sheathed modernism makes Sobek's design a landmark in the history of green architecture.

Finally, in Asia and Australia we unearthed designs that offer a range of inventive responses to local and regional conditions. In the shadow of the Great Wall, about 50 miles north of Beijing, Japanese architect Kengo Kuma turned a hilly site into a stunning essay on the sculptural possibilities of bamboo, a highly sustainable material given how quickly and cheaply it can be grown. In Tasmania, a weekend house by the firm 1+2 Architecture touches down in its bushland setting with remarkable lightness and grace. In Japan, Shigeru Ban took an unusual request for a family residence with as little privacy as possible and produced the Naked House, an inexpensive and infinitely flexible design with a form that echoes the greenhouses that stand nearby.

Every one of these designs easily satisfied our primary goal: to find houses that are as ambitious architecturally as they are in terms of sustainability. While some are futuristic and others charmingly low-tech, the majority mix new eco-friendly strategies with vernacular ones. Taken as a group, these homes suggest that while there is no particular template that green houses must adhere to, there is also no rule stating that they can't have plenty of style or aim for the highest aesthetic plane.

In other words, green architecture is finally ready for its close-up.

Standards and Practices

So what does it mean, exactly, to say that a house is "green"? It is difficult to define the term with complete precision. For starters, we like the straightforward suggestion from the David and Lucile Packard Foundation that "any building that has significantly lower negative environmental impacts than traditional buildings" qualifies as green.¹ More broadly, the key, most experts agree, is a flexible and holistic approach that involves making careful, ecologically conscious decisions at every point in the planning, design, and construction processes while keeping in mind that the ideal solution may not always be evident. An architect or would-be homeowner deciding, for instance,

between a kind of roofing material created in an environmentally wasteful manner but available locally and an eco-friendly variety that has to be trucked in from 2,500 miles away will not be helped much by a universal green design checklist. In general, though, there are steady guidelines to be followed and priorities to be kept in mind. Residential designs that aim for authentic greenness should, at the very least, be:

- as small as possible, for a house that uses every sustainable technique under the sun will not be as kind to the Earth as practically any house half its size;
- positioned to take advantage of winter sun and summer shade, and to minimize damage to the plants, animals, soil, etc. already there;
- located as close to public transportation, workplaces, schools, and/or shopping as realistically possible.

Those are the basics; importantly, none of them need add any cost to the construction of a new home (save for the potentially higher prices of land in or near a city). Indeed, following the first rule will necessarily lead to lower building costs.

Beyond that, greenness is generally a question of two issues—energy efficiency and the ecofriendliness of a building's materials—along with a broader sense of how a new house or apartment building ties into its local, regional, and global context. Often, these concerns are intertwined, but in general architects committed to sustainability will employ many (and in rare cases all) of the following:

- recycled materials and even existing foundations or building shells;
- wood from stocks that are sustainably managed;
- materials that are low in embodied energy that is, the energy required to extract and produce them as well as to deliver them to a building site;
- natural materials, such as bamboo, that can be easily replenished;
- efficient lighting systems that take advantage of daylight to reduce electricity needs or include sensors and timers that shut off lights when they are not in use;
- water systems that collect rainwater or treat so-called gray water (from sinks and showers) so that it can be reused for gardens or toilets;
- strategies to ensure that a house will have a long life because it is comfortable to spend time in, architecturally significant, or adaptable to future uses;



Great (Bamboo) Wall, by Kengo Kuma.

1 The David and Lucile Packard Foundation, Building for Sustainability Report, October 2002, 9.



Naked House, by Shigeru Ban.

- 2 National Association of Home Builders, "Monthly Housing Starts (2001–current)," at www.nahb.org.
 2 Nation Profit "Concepting Hobitate"
- 3 Kevin Pratt, "Conserving Habitats," Artforum, February 2004, 62.

- insulation, glass, and facades that are energyefficient and that promote cooling by natural ventilation instead of by air-conditioning;
- features that take advantage of the sun's rays, either passively, using thermal massing and high-efficiency glass, or actively through photovoltaic panels, to turn sunlight into electricity;
- interior materials and finishes, from carpets to paints, that minimize chemical emissions and promote good air quality.

After much thought and discussion with various leaders in the field, we decided to use an admittedly flexible definition of sustainability in this book. True sustainability, of course, means a house that produces as much energy as it consumes. More than a few of the houses here would fail to qualify as green by that standard. For architects and clients alike, it is not always realistic to expect perfection. The point is to make careful, informed choices from selecting a site to picking out the cabinetry. Along with the idea that green houses are now being produced by many of the world's most talented architects, what we are interested in communicating here is the notion that sustainability is not exotic or better left to specialists, but based in the kind of common sense that is comprehensible for any potential homebuilder—or home-buyer, for that matter.

It is true that building a new house of any kind will rarely be a positive environmental gesture. But no matter how ecologically progressive our society becomes, demand for new housing is not going to dry up anytime soon. About 1.5 million single-family homes went up in the United States in 2003 alone, according to the National Association of Home Builders2—the vast majority of them, sadly, following not a single green design principle. But more and more, architects are finding ways to reduce the margin between the amount of resources consumed in the construction and operation of a house and those saved or replenished. Indeed, by combining ancient techniques with the latest in super-efficient mechanical systems and materials, the designers of the houses we've documented here are managing to make that margin astonishingly small.

A Very Short History

Perhaps the most important thing to say about the origins of sustainable residential designs is that they lie in ageless vernacular architecture, the

kind of construction that was practiced for most of human history and continues to be practiced in what we in the West call the Third World.

This approach relies on simple, renewable, and naturally insulating materials (such as adobe) and passive strategies like siting, thick walls, and natural ventilation to keep houses cool in summer and retain heat in winter. Roughly one-third of the world's population continues to live in such architecture. The lessons it offers for building environmentally responsible and energy-efficient housing remain as valuable and easy to copy as ever.

In a stylistic sense, to oversimplify at least a little, Western architecture has been drifting away from those traditions since the Greeks. Still, the divorce between architecture and the environment was not really finalized until the beginning of the twentieth century, when the modernists' love affair with new industrial technologies, from the elevator to steel-frame construction, produced an architecture that did its best to exist apart from nature. Indeed, by the early decades of the twentieth century the ideal piece of residential architecture had become a rectilinear, pure-white box set off in a field. The modernist master Le Corbusier called his version "a machine for living," a building that gained its undeniable charisma precisely from the way it was everything that the field was not: hard where the field was soft, monochromatic instead of multihued, closed instead of open, its edges factorycut instead of weather-softened.

The critique of modernist architecture as antigreen is by now a familiar one, and we think it has sometimes been overstated. It is worth pointing out, for example, that modernism began with the same kind of reform-minded ethos that now drives green architecture—and that some of the figures who helped inspire the sustainability movement, Buckminster Fuller prominently among them, were believers in modernism who hoped to harness technology to improve the lives of the average family. As Kevin Pratt, an architect and critic based in London, has pointed out, "Green design speaks to a yearning for the kind of totalizing aesthetic and ideological program the modernists embraced. [It] also shares with the modernist project the righteousness of a cause: improving the world through reform of its material culture."3 In addition, a significant number of green landmarks over the last two decades have been designed by architects, like Britain's High Tech Group, whose approach and methodology grew directly from modernism.

Pratt and other critics have gone so far as to predict that sustainability will be to the twenty-first century what modernism was to the twentieth—its dominant architectural movement.

Yet even we fans of modern architecture have to admit the wisdom—and the foresight—of the writers and architects who lined up to complain about its sometimes blindly universal approach, as well as, more generally, the dehumanizing effects of rapid industrialization. These critics included William Morris and John Ruskin in England and, later, Frank Lloyd Wright and Jane Jacobs in the United States—a diverse group, to be sure, writing across nearly a century. But what they all expressed was a deep anxiety about the ways in which architecture was turning away from the same basic lessons of the profession, passed down from architect to architect and amateur builder to amateur builder, that make up the fundamentals of green design—lessons about human scale and how buildings relate to their natural surroundings and to organic forms that can be appreciated day to day, season to season, and year to year. Their critiques became particularly persuasive in the 1960s, as modernism came to seduce urban planners and bigcity mayors as powerfully as it had private clients.

What finally allowed such misgivings to coalesce into a proper movement was the realization during the second half of the twentieth century that human activity was beginning to put the planet itself in peril. This realization prompted—and was prompted by—many scientific and political milestones, from Rachel Carson's seminal book Silent Spring in 1962 to the inaugural Earth Day in 1970 to assessments like the Club of Rome's 1972 book The Limits to Growth, which predicted, all too accurately, that humans would soon begin using the Earth's resources more quickly than they could be replenished. It was the oil crisis of the mid-1970s, though, that produced real environmental urgency in Western societies for the first time. All of a sudden, every human activity that used up more natural resources than could be replaced became suspect. What this crisis meant for architecture was that the dismay with hard-edged, mechanistic designs expressed by Ruskin, Wright, and their heirs could be regarded as more than mere aesthetic dissatisfaction. It was no longer a simple architectural argument about whether one preferred a building dripping with ornament or a blank facade. The question became whether those responsible for putting up buildings would

help address the increasingly unstable, unhealthy relationship between human civilization and the natural world.

By the 1980s, the movement finally had a name for its goal: sustainability. The term was brought into popular use by the Brundtland Report, a 1987 United Nations document that defined sustainable development as meeting "the needs of the present without compromising the ability of future generations to meet their own." 4 The concept provided architects with a sense of membership in an important larger effort, a way of defining precisely what they hoped to accomplish with their solar panels and walls made from recycled tires.

Even so, it took a while before the concept of sustainability merged vernacular elements with energy-efficient building practices to create what we now call green architecture. As a formal effort, the movement is younger than you might guess. As early as 1981 there were books like Robert Brown Butler's The Ecological House and proto-green developments like Davis, California's Village Homes, but they were isolated efforts that predated any broad sense of eco-friendly architecture. Indeed, The Green Reader, a collection of essays published in 1991 that addressed sustainability in a wide variety of fields, did not mention architecture at all. But certainly by that year and soon after there were networks of architects who had begun to organize their practices around an ecologically sensitive approach to construction. The American Institute of Architects created its Committee on the Environment in 1992. The U.S. Green Building Council, a nonprofit association whose members include architects, developers, and builders, was founded in 1993. The first comprehensive books on the subject, such as Michael J. Crosbie's Green Architecture: A Guide to Sustainable Design, began appearing in bookstores over the following few years, and by the end of the millennium the term "green architecture" had seeped into the popular discourse.

A Movement's Priorities

As green architecture developed throughout the 1980s and 1990s, its leaders tended to pay little, if any, attention to the high-design or academic corners of the architecture world. Instead, they rather stubbornly saw green design's priorities as higher-minded or simply more pressing than style or theory. They were determined to pay most of their attention (and perhaps quite rightly, given



Walla Womba Guest House, by 1+2 Architecture.

⁴ Thabo Mbeki, et al., "We Can Do This Work Together," *International Herald Tribune*, 28 August 2002.

mainstream rather than a marginal or eccentric pursuit.

In that battle they have made tremendous and undeniable progress. Sustainability advocates can finally say with confidence that the goals of green design have been embraced by a wide public. That public may be even wider than we suspect: though they do not advertise this fact, even George W. Bush and his wife Laura have become patrons of green architecture. Their ranch house in Crawford, Texas,

designed by Austin architect David Heymann and

finished the same year Bush became President, has a

number of sustainable features, including a system

for recycling household water.5

who makes the decisions about how and where to

build, especially in the United States) to convincing

corporate America that green design should be a

The Green Building Council's sustainable rating system for new buildings—known by its acronym LEED, for Leadership in Energy and Environmental Design—has achieved wide cultural currency since its formal introduction in 2000. It is not unusual now even for large corporate clients to push their architects to achieve a LEED rating because they know the public equates those standards with environmental responsibility. More than 1,000 buildings in the U.S. have earned LEED certification or are seeking it—roughly 5 percent of all commercial construction in this country, with that proportion surely bound to increase each year. (Already, roughly one in five institutional and government buildings are being built to LEED standards.) A LEED program for commercial interiors was launched in 2004, and one for residential architecture in 2005.

One of the biggest deterrents to sustainable building has been the perception of added expense. According to a study commissioned by the state of California, LEED buildings cost an average of \$4 more per square foot than typical construction. But over twenty years, the study suggests, "they would generate savings of \$48.87 a square foot (in current dollars) for standard- and silver-certified buildings, and \$67.31 for gold- and platinum-certified buildings." To be fair, there is some guesswork involved in these projections; they rely on assumptions that green buildings will not only have lower operating costs than traditional ones but also that they will be more comfortable to work in, thereby increasing employee productivity.

Meanwhile, technological and manufacturing advances have made many green design features

cheaper and easier to obtain than they had been. Solar panels designed to generate electricity, for example, cost about \$100 per watt in the mid-1970s; they now sell for less than \$3 per watt, and the price is continuing to fall.8 And new eco-friendly building materials appear on what seems a daily basis. Consider PV-TV, an inventive version of the solar panel developed in Japan. It can be used on the facade of a building in three ways at once: as a solar collector to generate electricity, as a transparent pane to allow sunlight into the interior, and as a screen to display video images.9

As green architecture was gaining supporters in the political and commercial spheres, however, it was utterly failing to win them in the aesthetic realm. Sustainable building became associated in the public imagination with earnest, uninspired designs that put environmental concerns far ahead of artistic ones, creating what some critics dubbed the curse of "eco-banality." If in recent years you asked the average reader of an architecture or home-design magazine, say, to close her eyes and describe what came to mind at the mention of "green design" or "eco-architecture," she probably would have mentioned a sagging sod roof or a corporate office building with some energy-efficient features but little to recommend it architecturally.

Those architects most often covered in the design and popular press, especially academics and self-styled members of the avant-garde, wasted few opportunities to denigrate sustainable design. For them, as one writer put it, green architecture had "no edge, no buzz, no style." It was not only "populated by the self-righteous and the badly dressed" but "a haven for the untalented, where ethics replace aesthetics and get away with it."10 The architect Peter Eisenman, long a member of the architectural vanguard, had this to say on the subject as late as 2001: "To talk to me about sustainability is like talking to me about giving birth. Am I against giving birth? No. But would I like to spend my time doing it? Not really. I'd rather go to a baseball game."11

There have been many explanations put forth about why so many of the most famous architects in the world spent the last several years fleeing sustainability as quickly as their Prada-clad feet could carry them. Harrison Fraker, dean of the College of Environmental Design at the University of California at Berkeley, suggests that they have feared allowing anyone to pull back the curtain on the mystique that maintains any kind of

- 5 Andrew Blum, "George W. Bush Builds his Dream House," The New Yorker, 24 July 2000, 27.
- 6 Barnaby J. Feder, "Environmentally Conscious Developers Try to Turn Green into Platinum," *The New York Times*, 25 August 2004.
- 7 Ibid.
- 8 Barnaby J. Feder, "A Different Era for Alternative Energy," The New York Times, 29 May 2004.
- 9 Eliza Barclay, "PV-TV: A Multifunctional, Eco-Friendly Building Material," Metropolis, 27 July 2004, online edition, at www.metropolismag.com.
- 10 Susannah Hagan, "Five Reasons to Adopt Environmental Design," Harvard Design Magazine, Spring/ Summer 2003, 5.
- 11 Quoted in Christopher Hawthorne, "The Case for a Green Aesthetic," Metropolis, October 2001, 113.

celebrity. Even those famous architects who design environmentally conscious buildings—Fraker cites the highly regarded Swiss duo Herzog & de Meuron as an example—are weary of the "green designer" label. "They worry that talking about green design will make environmentalism the center of their public reputation," he argues. And that, in turn, might diminish their appeal.

A different assessment comes from Susannah Hagan, who runs a master's program in sustainability at the University of East London and has written extensively on the subject. For her, the traditional distance between the avant-garde and green design has had more to do with the former's preoccupation with theory over material. Though the sustainability movement rests on a philosophical foundation made up of figures as diverse as John Muir, Henry David Thoreau, Edward Abbey, and Rachel Carson, on a day-to-day level the practice of green architecture has more to do with hands-on, practical considerations than it does with deep thinking or dazzling theory. In the theoretical wing of the architecture profession, Hagan senses what she calls "a sometimes explicit, sometimes subliminal resistance to architectureas-matter."13 And for star architects, their celebrity kept aloft by buzz and mystery, matter can seem dangerously close to mundane.

The Damage Done

Those architects' complaints about green design's lack of style, of course, were the design-world equivalent of fiddling while Rome burned. Indeed, for anyone who hasn't heard them before, the statistics on the amount of damage that the building industries do to the environment can be staggering. By one recent measure, buildings use 48 percent of all the energy consumed in the United States each year and are responsible for about half of American greenhouse gas emissions, which drive global warming.14 More than one third of the material clogging U.S. landfills is produced by the construction and demolition of buildings.15 Worldwide, the numbers are not quite so bad but still drastically worse than they ought to be, and soaring population growth and rapid industrialization and urbanization in China, India, and elsewhere promises to wipe out the environmental progress being made in both the developed and developing world. Indeed, China now ranks second in the world, behind only the United States, as an emitter of greenhouse gases and is likely to take over the top spot on that dubious list within the next decade.16 And without a drastic

global commitment to green architecture, the situation promises to get much worse. According to William Clark, a professor at Harvard's Kennedy School of Government, "Over the next twenty to forty years, by any of the prevailing demographic calculations, there will be more urban built environment created than in all prior history." ¹⁷

Much of the environmental damage is the indirect result, many green design advocates say, of an architecture that has increasingly alienated its users from the natural world. "Our culture has adopted a design stratagem that essentially says that if brute force or massive amounts of energy don't work, you're not using enough of it," says the architect William McDonough, among the best-known practitioners of sustainable architecture.

We made glass buildings that are more about buildings than they are about people....
The hope that glass would connect us to the outdoors was completely stultified by making the buildings sealed. We have created stress in people because we are meant to be connected with the outdoors, but instead we are trapped....People are sensing how horrifying it can be to be trapped indoors, especially with the thousands upon thousands of chemicals that are being used to make things today.¹⁸

Green design experts have pointed out that most contemporary architecture is connected to globalization of the most destructive order. "Phillipine forests are clear-cut for plywood used to build offices in Japan," notes the Rocky Mountain Institute's *Primer on Sustainable Building*.

Homes in Southern California are framed with old-growth lumber from Washington and powered by burning coal strip-mined from Navajo sacred lands in Arizona.

Ultimately, the costs of poor design are borne not solely by a building's owner and those who work and live there, but by everyone.¹⁹

In the face of such statistics, it is easy to despair about the possibility of a turnaround, especially one led by architecture—and, more specifically, by residential architecture. After all, the number of private homes designed by architects each year around the world is tiny compared to the many buildings, from housing developments to office parks, that are constructed without the benefit of a design professional. What's more, those designed by the architects on the cutting edge of the profession would seem to have little direct

- 12 Ibid, 123.
- 13 Hagan, "Five Reasons," 11.
- 14 Christopher Hawthorne, "Turning Down the Global Thermostat," Metropolis, October 2003, 104.
- 15 Hawthorne, "The Case for a Green Aesthetic," 113.
- 16 "Climate Change: The Big Emitters," BBC News, 23 July 2004, online edition, at http://news.bbc.co.uk.
- 17 William Clark, "What Can We Do?" Harvard Design Magazine, Spring/ Summer 2003, 58.
- 18 William McDonough, "Design, Ecology, Ethics, and the Making of Things," Earth Island Journal, Spring 1996, online edition, at www.earthisland.org/eijournal.
- 19 Dianna Lopez Barnett, et al., Primer on Sustainable Design (Snowmass, Colorado: Rocky Mountain Institute, 1995), 2.



Charlotte Residence, by William McDonough + Partners.

- 20 Quoted in Calvin Tomkins, "The Piano Principle," *The New Yorker*, 22 August 1994, 63.
- 21 Elizabeth Wilhide, Eco: An Essential Sourcebook for Environmentally Friendly Design and Decoration (New York: Rizzoli, 2003), 8.
- 22 Danny Hakim, "A Shade of Green: SUV's Try to Soften Image," The New York Times, 16 February 2004.
- 23 Hawthorne, "Turning Down the Global Thermostat," 104.
- 24 Hawthorne, "The Case for a Green Aesthetic," 113.

connection to the kind of suburban tract houses produced on a massive scale.

But architecture is a field, like fashion, where style, and even avant-garde style, matters more and more and is separated from the man on the street less and less with each passing year. Architects and builders alike—even those without fancy reputations—read the architecture and design press as surely as merchandisers for Target or Macy's follow what is on the runway in Milan or Paris. Since the 1997 opening of Frank Gehry's branch of the Guggenheim Museum in Bilbao, Spain, there has been a much-touted explosion of interest in design and architecture, and new connections have been forged between high-design architecture and the public at large. Even before it opened in 2003 in downtown Los Angeles, Gehry's Walt Disney Concert Hall was appearing in car ads in glossy magazines—surely proof, if any were still needed, that contemporary architecture is no longer estranged from popular culture.

Meanwhile, the number of well-known or avantgarde architects whose firms have been pursuing sustainable design in good faith has been growing. This group now includes such luminaries as Renzo Piano, Sir Norman Foster, Glenn Murcutt, and Herzog & de Meuron, all of whom have won the Pritzker Prize, architecture's version of the Nobel. Santiago Calatrava, designer of the critically acclaimed new transit hub for the World Trade Center site in lower Manhattan, lent his skills to a progressive sustainable neighborhood in Malmo, Sweden. What all of this means for the green design movement is simple: not only do architects have a celebrity status that they did not possess a decade ago, but even their experimental work has become part of mainstream culture. The fact that many famous architects are turning to green architecture suggests sustainability will gain exposure, in the media and elsewhere, that it might not receive otherwise.

It is also encouraging that technological progress, so long the enemy of the natural world, is increasingly being put in the service of saving and restoring nature—and that this new partnership is producing some of its most significant dividends in the realm of architecture, where modeling programs, to pick one example, now help designers measure the efficiency of their buildings with remarkable accuracy while they are still on the computer screen. As a result, green architects of all kinds are ditching their old reputation as regressive Luddites who were content to labor in isolation from cultural—and

architectural—developments. "At the beginning of the [twentieth] century, technology was like a big train breaking everything, a killing machine," Piano has said. "It was really an adversary to nature. But today you can begin to see that technology and nature are not so far apart."

To be sure, there is no shortage in today's world of threats and sources of anxiety, from terrorism to emerging strains of disease. But as the author Elizabeth Wilhide points out in her recent book Eco, "Of all the dangers that threaten our world, damage to the environment is one menace we can all do something about."21 And it makes better sense than we may realize to begin that effort with architecture. Though the construction industry, as we've seen, does more damage to the environment than any other single sector of society, it somehow continues to escape the sort of public scrutiny or scorn that greets other polluters. Why, for example, does the S.U.V. continue to qualify as the bête-noire of environmental advocates, as The New York Times recently put it,22 when the building trades do about six times more damage than automobiles in terms of energy consumption and carbon dioxide emissions?23

If we began to look at the damage that is done by the buildings where we work, play, and live, we might find a more appropriate place to attach our worry and begin to do the slow, persistent work of turning the environmental situation around. Indeed, it is precisely because American homes and other buildings are so wasteful of energy that they represent such a tremendous potential for newfound savings. Just to pick one example of inefficiency, every year \$16 billion worth of energy in the form of heated or cooled air escapes through cracks and holes in residential buildings in the United States alone.24 Even if we are not homeowners, our residence remains the one place where we control the institutional behavior, as it were. And for those of us lucky enough not just to buy but to build our own homes, the level of control shoots way up. Home is where green architecture begins—or at least where it ought to.

Cities have been around for more

than six thousand years, drawing successive waves of new residents with their blend of commerce, culture, energy, and opportunity. The first city to surpass a population of one million was Baghdad, thirteen centuries ago. London topped five million in 1825; New York exceeded ten million a hundred years later. The metropolitan area around Tokyo surpassed twenty million in 1965 and is now closing in on thirty.

At the start of the twentieth century, there were sixteen cities with one million inhabitants; by the end of it, there were nearly four hundred. Today's "mega-" or "hypercities" have become choked with people: Bombay, São Paulo, Mexico City, Los Angeles, Shanghai, and Buenos Aires all have populations in excess of ten million. For the first time in human history, more people live in cities than outside of them.

For a long time, cities had a horrible reputation when it came to the environment. They were thought to be concrete jungles where residents were cut off from grass, trees, and fresh air and lived out of ecological balance. Some of that reputation is deserved: cities today consume more than 75 percent of the world's resources, although they take up a mere 2 percent of its land surface. But recently a more complex assessment of the relationship between urbanism and sustainability has emerged. First, cities have become more livable, thanks to falling crime rates and increased attention to issues like air quality. Second, cities are inherently dense, and density can greatly reduce a society's overall drain on natural resources. An apartment dweller who occupies less than 1,000 square feet, has no lawn to water, shares a heating system with his fellow tenants, and uses public transportation is far kinder to the environment than his counterpart in the suburbs who drives everywhere and lives in a single-family house on its own landscaped plot.

The most successful green projects in cities are small and moderately dense, such as apartments clustered in structures of less than six stories. But low-impact

materials and technologies are also increasingly common in residential high-rises, which take advantage of green construction methods developed for commercial buildings. Builders have made great strides in reducing environmental impact by using harvested lumber and recycled materials, the installation of non-toxic and energy-efficient insulation systems, and the selection of building sites that take maximum advantage of solar and wind power as well as access to public transportation. It is worth noting that one of the most popular types of urban construction—converting industrial buildings into residential properties—is intrinsically green. Recycling and renewing old structures are among the best ways to minimize waste and preserve resources.

Cities large and small have deployed successful programs to halt sprawl with the help of tax breaks and other incentives for inner-city development. Some have begun to redevelop their waterfront districts into cultural and residential zones, renovating their existing stock of buildings in the process. Planners are also narrowing commuting distances between commercial and residential areas and designing ever more sophisticated systems of transportation within residential developments. Many architects and planners are thinking more broadly about the environmental impact of their building methods, for example, by including transportation costs in their calculations about the sustainability of different materials. With its recyclable resources, existing infrastructure, and density of suppliers, the city turns out to be a potentially eco-friendly site for home construction.

Urban construction offers numerous opportunities for securing buildings against energy loss. Many structures, especially in dense urban cores, are erected between existing buildings and therefore exposed to the elements on only two sides. And, increasingly, cities are turning building tops into "eco-roofs," planted with sod or native grasses, which help lower a structure's energy use by promoting natural evaporation in summer and providing insulation in winter. Green roofs are appearing at a time when we are realizing that cities resemble nature more closely than we once admitted—and vice versa. As Jane Jacobs wrote in a 2004 article for *The New York Times Magazine*, "In its need for variety and acceptance of randomness, a flourishing natural ecosystem is more like a city than like a plantation. Perhaps it will be the city that reawakens our understanding and appreciation of nature, in all its teeming, unpredictable complexity."

City 19



P.A.R.A.S.I.T.E. PROJECT

Korteknie Stuhlmacher Architecten

Rien Korteknie and Mechthild Stuhlmacher Rotterdam, the Netherlands

2001

At first glance, it's hard to tell what the angular building, painted a shade of light green bordering on chartreuse, is doing attached to the roof of a warehouse near the Maas River in Rotterdam. It looks as though it could be a sculpture or temporary artwork, or a piece of architecture produced as a lark. Actually, the building is a prototype for an entirely new kind of urban housing, one that mixes pragmatism and sustainability with a design sensibility that is far more sophisticated than it initially appears to be.

This is the P.A.R.A.S.I.T.E. project, designed by a pair of Dutch architects named Rien Korteknie and Mechthild Stuhlmacher. It is the first realized project in a series of experimental small houses developed to coincide with Rotterdam's designation as the European Cultural Capital in 2001. The idea was to enlist young architects to design prototypes for housing that make parasitic use of existing urban infrastructure. As the program's materials put it, the sites for these projects are meant to be "all kinds of urban locations that are usually regarded as being unsuitable for permanent inhabitation, such as former industrial sites, the flat roofs of existing buildings, locations on the water," or other "disused" spots in the contemporary city. The acronym P.A.R.A.S.I.T.E. stands for Prototype for Advanced Ready-made Amphibious Small-scale Individual Temporary Ecological dwelling.

The building site for Korteknie and Stuhlmacher's P.A.R.A.S.I.T.E. project is the top of a warehouse in Rotterdam called Las Palmas, which has been renovated and now serves as an exhibition space for art shows, design exhibitions, and other events. Their prototype is designed to explore the potential of new architectural systems that combine sustainability and prefabrication. In this case, the architects used large, laminated panels called LenoTec that are made of European

waste wood and can be used for walls, floors, and even roofs. The panels are load-bearing and insulating at the same time, though in some climates additional insulation may be needed.

The project's most sustainable feature is the way it relates to the city. The structure suggests a type of housing that would take advantage of existing (and often underused) water and heating systems in old industrial buildings. It would also tie directly into urban transportation systems and add to the density of European cities, cutting back the need for resource-draining suburban sprawl. Indeed, the design of this Rotterdam P.A.R.A.S.I.T.E. offers something of a critique, the architects say, of housing policy in the Netherlands, a country that has struggled to control development in the suburban areas between its biggest cities. What they propose is a stylish new kind of urban infill, a type of city apartment that doesn't require an empty lot or the demolition of an existing building.

Korteknie and Stuhlmacher designed the house with advanced computer modeling software. They used the same program to run the milling machines in the LenoTec factory as they used to design the panels. The panels were trucked to the site and basic assembly was completed in just four days. The P.A.R.A.S.I.T.E., just under 1,000 square feet in total, was built for about \$115 per square foot—less than half the average cost for architect-designed homes in the United States, which run roughly \$250 per square foot and up.

From the outside, the building may look temporary and even fragile, but inside it feels surprisingly permanent and finished. The spaces are beautifully and intelligently proportioned and offer dramatic views of Rotterdam, including, most prominently, UN Studio's highly acclaimed Erasmus Bridge.

This attention to detail is also part of the architects' commentary on typical residential construction in the Netherlands, particularly in the suburbs; while some of the country's best-known architects have been hired to produce new suburban developments, they have tended

← The first P.A.R.A.S.I.T.E. project, a prototype for a sustainable, opportunistic kind of urban housing, is attached to a stairwell atop a renovated warehouse in the Dutch city of Rotterdam.



















to lavish more care on the exterior architecture than on the interiors, making for complexes that look great in magazine spreads but don't always please their residents. The P.A.R.A.S.I.T.E. project is designed with different priorities. Though the house looks ad-hoc from the outside, most visitors given the opportunity to tour the interior make exactly the same pronouncement: they wouldn't mind living here themselves.

waste wood were shipped to the site and assembled on the roof of the warehouse before being raised into place.

↑ Factory-built panels made of

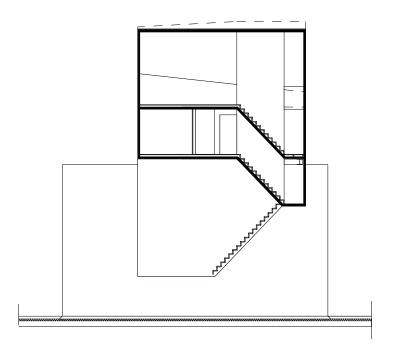
→ A bird's-eye view of the finished house reveals its parasitic use of the infrastructure of the building underneath.

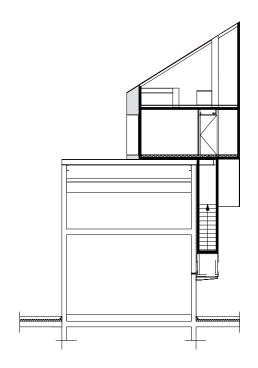




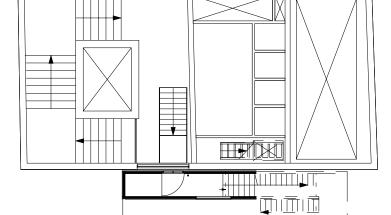








- house perches atop the existing building's stairwell.
- \downarrow The floor plan shows interior stairs leading from a single room on the lower level to a living space and terrace upstairs.



← A long stair, bottom left, leads to two floors of interior space and a terrace. The rooms look unfinished but achieve a surprisingly sophisticated feel.



156 READE STREET

ARCHITECTURAL FIRM DESIGNER YEAR

Studio Petrarea John Petrarea 2001

It is easy to see why hurried Manhattanites might overlook the architectural uniqueness of 156 Reade Street. While the six-story Tribeca townhouse boasts a striking glass-and-steel facade, its scale and ground-floor fenestration intentionally echo the neighborhood's historic cast-iron loft buildings. But even slow-paced, inquisitive pedestrians and architecture buffs will fail to notice the most astonishing feature of the structure, since it is hidden 1,100 feet underground.



← Prefabricated in a local bridge-building shop, the south-facing steel facade of John Petrarca's Tribeca townhouse was assembled on the street and then lifted into place in what he described as an "urban adaptation of a barn raising."

↑ The fire-engine red stairwell features a stainless-steel mesh drape and glass treads.

Standing on a small, shallow lot, only 25 feet wide, the building is heated and cooled with a geothermal pump that is nearly as deep as the Empire State Building is tall. The water under New York City has a constant temperature of 55 degrees. With a network of heat exchangers and chillers, the pump system capitalizes on the earth's own heat, using up to 75 percent less energy than conventional heating systems because of the relatively small differential between the 55degree water temperature and a comfortable room temperature. The system also produces no air pollution and, over time, saves on costs. Each floor in the house has its own thermostat, allowing for targeted climate control, which further reduces energy demand. In the summer, the pump operates in reverse, sucking heat out of the house and circulating cool water.

The geothermal pump is just one of several environmentally progressive features that the late architect John Petrarca integrated into the home and office he designed for himself and his family. (Sadly, he only lived in it briefly before succumbing to lung cancer in 2003, at the age of 51.) According to Roberta Woelfling, who was an associate of Petrarca's while he was working on the project, "his goal was to make the house as environmentally sensitive to its inhabitants as it would be to the Earth." All the interior and exterior materials—from the steel of the facade to the concrete walls and natural wood finishes—were chosen for their non-toxic and low-impact

properties. The house features a ventilation system that provides an unusually high level of filtration and fresh air, free of pollen, mold, and particulate. Neither the cabinetry nor the wood flooring contains formaldehyde, and anything with vinyl or varnish was strictly off-limits. Petrarca was "always looking for green sources, local sources, and for ways to conserve fuel and electricity," Woelfling says.

LOCATION

New York, New York


Petrarca, who became interested in finding creative solutions to local problems during a stint in the Peace Corps after college, devised an environmentally sensitive construction protocol. For the poured concrete walls, he used Styrofoam forms to raise energy efficiency and conserve material. The foam provides extra insulation and, unlike standard wood forms, which are typically discarded, it stays in place and becomes part of the structure itself. The 20-ton steel facade was prefabricated—another environmentally efficient solution—by a New Jersey bridge-building shop and assembled on-site in Tribeca.

An open-plan living area on the fourth floor takes advantage of the natural light flowing in through the large, south-facing windows. Beneath the family room's 22-foot-high ceiling, richly marbled walnut paneling (which Petrarca found through a service that re-purposes trees people have cut down for one reason or another) warms up the living area. That space is further distinguished by a Chinese quartzite stone fireplace wall and radiantheated limestone floors. A fifth-floor mezzanine hanging over the living room offers desk space and a lounge from which to admire the sweeping views of lower Manhattan and the Hudson River. Above it is the penthouse guest room, which includes a balcony and kitchenette. The master bedroom suite encompasses the entire third floor and incorporates a split-faced marble master bath. The second floor, with two bedrooms and a playroom, is the children's realm. On the ground floor is a generous storage space and what Petrarca's widow, Sarah Bartlett, calls "the engine room," where the controls for the pump and its monitoring devices are housed.

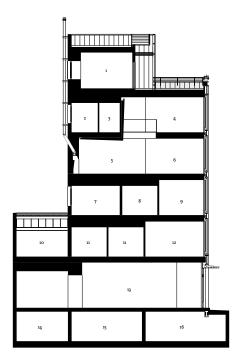
156 Reade Street 2.7



- The ground-floor entryway is paneled in reclaimed walnut and incorporates two cast-iron columns from the site's original building.
- ← On the fifth-floor mezzanine, large south- and west-facing windows offer sweeping views.
- LV The living room, which extends off the dining area, has a 22-foot-high walnut-paneled ceiling, a limestone floor, and a Chinese quartzite fireplace surround.
- ∠ Below the mezzanine, the fourth-floor open-plan kitchen and dining area are set off by a wall of formaldehyde-free Bulthaup cabinets.



↑ A geothermal pump that heats and cools the building uses water raised from 1,100 feet beneath Manhattan, roughly the height of the Empire State Building.



Section

- 1 Penthouse/guest
- 2 Guest bathroom
- 3 Pantry/laundry
- 4 Study
- 5 Living room
- 6 Kitchen/dining
- 7 Master bathroom
- 8 Dressing room

- 9 Master bedroom
- 10 Playroom
- 11 Bathroom
- 12 Kid's bedroom
- 13 Home office
- 14 Conference room
- 15 Storage
- 16 Workshop

A dramatic steel-and-glass staircase, painted fire-engine red and capped by a large skylight, knits together the floors of the 6,500-square-foot building. From the top of the stairwell Petrarca draped one long swath of stainless-steel mesh, which cascades all the way down to the basement level in lieu of a handrail. The result is a visually dramatic—and fireproof—centerpiece to the highly trafficked staircase. (The house, which was designed so that it could be easily converted into separate apartments, also includes a private elevator.)

For Bartlett, who has vivid memories of the three noisy days it took to drill for the pump, the

house has become a technological teaching tool since her husband's death. "I never expected to be living here without him, but now that I am, I've learned a lot about how all the systems work. Luckily, John labeled everything and left extensive documentation—he was obsessive that way," she says. "At first it all seemed a bit overwhelming—I had no clue about things like monitoring the chillers—and I thought about leaving. But how could I go? My kids get such a psychic benefit from being here. I know it's a good place to live."

156 Reade Street 29



COLORADO COURT

Pugh + Scarpa Architecture

Angela Brooks

Santa Monica, California

YEAR 2002

The most advanced sustainable projects tend to serve highend clients, whether they are wealthy, far-sighted individuals willing to pay extra to push the boundaries of green design or deep-pocketed companies banking on the long-term benefits and positive publicity that come along with environmentally efficient architecture. Very few commercial clients who are scrambling to make ends meet decide to invest aggressively in sustainable design. And most landlords are not about to install solar panels or recycled water systems just so they can help lower their tenants' utility bills. But at the corner of Fifth Street and Colorado Avenue in Santa Monica stands a monument to a different kind of green thinking, its grid of 199 blue solar panels reflecting the bright Southern California sunshine. Colorado Court, a five-story, forty-four-unit apartment complex that welcomed its first tenants in early 2003, is the first large residential complex in the United States to combine advanced sustainability with low-income housing. It was named one of the Top Ten Green Projects of 2003 by the American Institute of Architects.

Designed by the Santa Monica firm Pugh + Scarpa, Colorado Court produces enough energy to satisfy 92 percent of its power needs. And it includes a list of sustainable features as long as any building in America, from age-old gestures like natural ventilation to recycled materials. It also makes an effort to fight sprawl by keeping its low-income tenants within walking or biking distance of their jobs and shopping.

There is no doubt that residents of Santa Monica are finding themselves squeezed when it comes to affording a place to live. In the years between 1996 and 2001, according to one estimate, the average

cost of a two-bedroom rental in San Monica nearly doubled, jumping from \$818 per month to more than \$1,500. During the same period, the median value of a house in the city rose by 44 percent.

The apartments in Colorado Court offer a muchneeded alternative. The single-residency studio apartments, though small at 300 to 375 square feet, are a bargain by the city's standards, renting for around \$350 per month. Furthermore, tenants pay virtually no utility bills. As the architects explain in a description of the project they prepared for the U.S. Department of Energy, Colorado Court's aim is to "maintain socioeconomic diversity in this highly desirable beach community [with] an accelerating cost of living."

Pugh + Scarpa partner Angela Brooks suggests that low-income tenants are precisely the kind of residents whom green architecture ought to be serving — particularly in California, where the utility markets have been prone to huge price upswings in recent years. "This group of people is the least able to pay for things like water and power," she says. "When utility bills go up, it hurts them much more than others."

Needless to say, rental revenues are not enough to pay the mortgage. The building's total budget of \$4.7 million—not including the land it sits on, which was donated by the city—was funded by a complicated mixture of sources and coordinated by its developer, the nonprofit Community Corporation of Santa Monica. Direct grants were combined with tax breaks to get the building off the ground. The architects estimate that the green features added about \$14,000 to the cost of each unit, or just over \$600,000 in total.

From the beginning, it was important to the architects, who work in the modernist vein, that the building have some architectural panache. Though they bemoan some of the "rather primitive" ways in which the contractor translated their design into three-dimensions, the building is nonetheless quite unusual among low-income projects for its clean, contemporary aesthetic and bold sense of color.

[←] The forty-four-unit Colorado Court complex is covered with deep blue photovoltaic panels and graced by open-air walkways that allow residents to enjoy breezes from the nearby Pacific Ocean.





 \Rightarrow | \Rightarrow The 199 photovoltaic panels covering the facade (and portions of the roof) represent a rare effort to turn solar power into an aesthetic virtue. The 5-by-5-inch panels generate more than 90 percent of the building's electricity needs.





← The building is w-shaped in plan, with two long wings at the perimeter and a shorter one in the middle. In plan, Colorado Court is made of three arms—two long ones on the outside and a shorter one in the center—that reach out to catch the prevailing breezes, some of which come right off the nearby Pacific Ocean. In elevation, it has a precise, squared-off look, with outdoor hallways connecting the units on each floor. The indigo solar panels, comprised of 5-inch square receptors, make the building immediately recognizable even from a distance of a several hundred yards. Natural light, breezes, and 10-foot ceilings help the units feel open to the outside and less cramped than their square footage might suggest.

Brooks is upfront about the problems the architects and developer faced in trying to see the project through to completion with its sustainable elements intact. Dealing with the city and the local utility was especially tricky, she says, because each of those entities was simultaneously in charge of the regulatory process and also an investor in

the building. Sometimes the architects would meet with one city or utility official and be given positive news, only to have it revoked by a different official a few weeks later. Funding and approval for the gas-powered micro-turbine generator on the roof, designed to supplement the solar generation, were particularly tough to secure.

Looking back, Brooks says, "A lot of the hurdles we had to go through had nothing to do with the actual systems or materials themselves—those were relatively easy to figure out and deal with. But we had resistance from the utility company, the building department, subcontractors, the solar panel company and, surprisingly, our own engineers." In the end, though, the legacy of Colorado Court is not likely to be the difficulties that the architects faced in getting it built but rather how dramatically it has raised the bar for green projects of its size and degree of social consciousness.

Colorado Court





CATION

Helsinki, Finland

YEAR Ongoing

The Viikki section of Helsinki is still several years away from completion, but it already ranks, easily, as the largest and most ambitious green housing development in the world. Located in the geographical center of the city and about five miles northeast of downtown, it includes approximately 5,000 units as of this writing, with about 8,000 to come. It is home to a satellite campus of the University of Helsinki and a biotechnology incubator, as well as public schools scattered throughout its streets. Eventually it will accommodate 6,000 jobs and 6,000 students to go along with its 13,000 residents. Theoretically, it will be possible for a child born to a family living there to go through primary, secondary, and university education, and then begin working within its confines, all without having to leave the neighborhood.

The project is essentially a proving ground for any number of green building strategies, from mixed-use development to innovative energy generation. The idea is to put sustainability to the test of actual construction and occupation and see what works and what doesn't, and then apply those lessons to building codes to control residential development throughout the country, particularly in publicly funded projects. There are a variety of approaches to renewable energy on view in Viikki, from wind turbines to several kinds of active solar collection. Rainwater is collected throughout and used for gardening, while gray-water systems recycle water from sinks and bathtubs for use elsewhere in the development.

The master plan for Viikki and its early housing blocks were selected via competition, beginning in 1998. Entries were judged on a thirty-four point scale in the following five categories: how well they limited 1) pollution and 2) the use of natural

resources, how much they promoted 3) healthiness and 4) biodiversity, and 5) the extent to which they provided opportunities for residents to grow their own food. The general guidelines were slightly less strict but were still governed by sustainability at every turn: they required a 20 percent reduction in carbon dioxide emissions from building materials and pure water consumption, 10 percent less waste on building sites during construction, and a 20 percent cut in the average mixed refuse produced by each resident annually. The biggest savings are in the area of heating energy, where solar power, primarily, is helping reduce consumption by 60 percent per year. In addition, Viikki is closely tied to public transportation, reachable by several bus lines and by Helsinki's subway.

Walking around Viikki, it's easy to get a sense of those priorities in action. It's not just the solar panels shimmering on the facade of architect Reijo Jallinoja's eight-story apartment block near the main entrance but also the gardens full of fruits and vegetables that stretch between buildings; the sounds of children playing on schoolyards echoing throughout; and the fact that marshland and even grazing areas for livestock have been preserved in the midst of brand-new architecture, allowing for remarkably wide-open views—given Viikki's urban location—from some of the apartments.

As with any project of this size, the architecture in Viikki is a mixed bag. But at least a half-dozen of the development's apartment blocks stand out as models of aesthetic as well as sustainable excellence. These include Kirsti Siven's detached townhouses, completed in 2003, and a wood-and-glass mixed-use building by Mikko Bonsdorff that wouldn't look out of place in Portland or Seattle. Though Viikii remains little-known among architects and planners outside of Finland, it deserves to be an object of envy for the comprehensive, forward-looking way it treats urban growth. It aims to be nothing less than a fully self-contained, sustainable community, and is not far from reaching that ambitious goal.

← Viikki's residential areas include townhouses by Finnish architect Kirsti Siven that open onto private gardens and gravel walking paths.



← The Viikki development is one of the most ambitious experiments in sustainable architecture and urban planning in the world, with buildings designed to generate solar and wind power, direct rainwater to communal gardens, and preserve marshland—all in the geographical center of Finland's biggest city.

 \downarrow Among the most impressive pieces of architecture is this design by Mikko Bonsdorff.



 \downarrow The complex is a testing ground for a range of experiments in sustainability that includes schools, such as this one by ARKhouse Architects, and incubators for various industries, along with a projected 13,000 residential units.





1310 EAST UNION STREET

The Miller/Hull Partnership

David Mille

Seattle, Washington

2001

When former high-tech executive Liz Dunn decided to start a new career, she revisited her old dream of becoming an architect. After taking a few classes in architecture, urban planning, and real estate development at the University of Washington, she embarked on an ambitious project—a real estate venture that would blend high architectural aspirations with environmental responsibility. Already a committed environmental activist, she was particularly concerned about the cultural causes of environmental degradation, especially the tendency for successful executives like herself, for example, to commute to work daily from Disneyesque McMansions outside Seattle.

That's how she hit upon the idea of transitoriented housing—a solution to the evil twins of suburban sprawl and gasoline emissions. She looked for a location that would be convenient to people who use mass transportation. The site she selected to develop, in the Pike/Pine neighborhood of Seattle's Capitol Hill, is within walking distance of a proposed light-rail station. One parking space in the eight-unit building's garage is reserved for use in Seattle's shared car program.

Dunn hired Miller/Hull to design the project. The award-winning architectural firm produces buildings characterized by "regional modernism"—a plainly modernist style that emphasizes closeness to nature through the use of exposed timber, large windows, fine detailing, eco-friendly materials, and other design solutions inspired by the northwestern landscape. The firm has a strong reputation for matching a building's structure with the particular climactic, physical, and cultural demands of its site.

Located on the site of a former sex shop, the 17,000-square-foot, five-story building features eight

loft condominiums, from 600 to 1,700 square feet in size (the design allows any two units on each floor to be joined into a single, spacious apartment). Zoned for both residential and commercial occupancy, the project is a mid-rise, mixed-use building with large operable overhead doors and storefront windows at its base.

Essentially a 40-foot-wide glass box, the structure is held together by an exposed steel frame that features a prominent, brick-red diagonal x-bracing to protect against earthquakes. The north and south sides are fully glazed to allow for maximum sunlight. Low-emission coating and Argon gas-infused windows from Hartung Glass Industries enable the residents to enjoy plentiful natural light without losing much heat. Most units are double-height along the window walls, with bedrooms located on a mezzanine. The flexible interiors are designed in a chic, industrial style, detailed with exposed steel beams, corrugated metal decking at the ceilings, and smooth concrete floors that downplay the building's environmental agenda. When their wall-size aluminum-framed glass garage doors are rolled up, the loft-style interiors take on the feel of a covered terrace. Small balconies and a large rooftop garden provide additional outdoor access.

The 1310 East Union Street project is part of a growing trend that is luring suburbanites back to the city. The building also represents an effort on the part of the developer to bring some of the best European design ideas to the United States. For example, since the 3,200-square-foot parcel was too small to accommodate the eight parking spaces required by the number of housing units in the building, the architects installed hydraulic parking lifts that allow two medium-size cars—the space is intentionally too small for S.U.V.s—to be stacked vertically in a single space. Equally ingenious is the use of the roof as outdoor space. Configured as a series of decks and accessed by metal spiral staircases, the roof offers panoramic views of Puget Sound and the Olympic Mountains.

[←] The five-story, mixed-use loft building in Seattle's Pike/Pine area has a limited number of parking spaces and is within walking distance of a light-rail station.

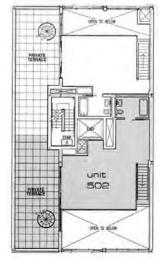




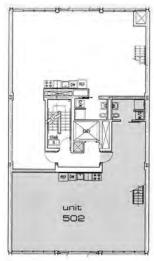


← Designed for flexibility over time, most of the units are doubleheight with open mezzanines and can be partitioned with panels or furniture arrangements for use as work or living space as needed.

 $\angle \lor \angle \lor \lor \lor$ Honest, unfinished materials such as corrugated metal decking and concrete were used for interior finishes as well as for exterior cladding.



Mezzanine Floor Plan



Main Floor Plan



↑ Large garage-style doors can be rolled back, allowing residents maximum exposure to fresh air and sunlight.

1310 East Union Street 41



SEATRAIN HOUSE

Office of Mobile Design

Jennifer Siegal

Los Angeles. California

YEAR 2003

When Richard Carlson, a Los Angeles developer who spends six months of the year traveling, decided to build a new house for himself, the last thing he had on his mind was green design. He wanted a home that would fit his recently single, semi-retired, globetrotting lifestyle. He also wanted to use up some of the materials lying around the East Los Angeles salvage yard where his family-owned construction firm stored old equipment and other random objects. "I wasn't thinking about sustainable architecture at all," he says. "It just made sense to build with what's here and to use the industrial materials I've known and worked with all my life."



← | ↑ Wedged in between a scrap metal yard and an industrial building in a gritty section of downtown L.A., the lush, tropical garden fronting the Sea Train house appears like an oasis behind the property's decidedly urban front gate.

The result is a hidden patch of emerald rainforest in the middle of one of the most industrial neighborhoods of downtown Los Angeles — and even more surprising, one of the more ecologically sensitive houses constructed in the United States in recent years. The reason is simple: the home is almost completely recycled. Nearly all of the structural elements in the 2,600-square-foot house were already on site.

The vision for the project was partly Carlson's and partly that of his architect, Jennifer Siegal, a devotee of sustainable construction methods and of buildings on wheels who also has some rather unconventional ideas about houses—for example, she dislikes "the idea of walls." Carlson and Siegal met in the late-1990s, when Siegal was earning her degree at the Southern California Institute of Architecture and living in the Brewery loft complex, which is directly across the street from Carlson's new house. Carlson and his father had developed the lofts, turning a former Pabst Blue Ribbon building into artists' live-work studios. "They gave me a lot of free materials," says Siegal, who founded her own firm, Office of Mobile Design (OMD), to develop dynamic structures that rest lightly upon the land. "The first thing they donated was a trailer. That was

the beginning of a conversation we had around recycled materials."

Carlson decided to live next to the lofts, which he manages, because he did not want to waste time on a commute. He earmarked a 50-by-200-foot strip of the facing blacktop lot for his soon-to-be built home. The site is bounded on one side by the rear wall of a light-industrial factory. He surrounded the other exposures with a 12-foothigh wall of giant steel slabs. From the street, the front gate's rusty surface looks menacing—privacy and security were important considerations—but it also evokes the austere beauty of a Richard Serra sculpture.

Nothing prepares the visitor for what lies within. The house, which is located at the rear of the property, is completely eclipsed by a lush and pungent garden that appears like an oasis behind the big steel gate. To get to the front door, one must pass around a nasturtium-covered berm, then walk along a winding path next to an 85-footlong stream and a waterfall (which uses recycled water) and hundreds of varieties of plants that Carlson, a lover of the tropics, has imported from all over the world. The flowers and shrubs attract colorful butterflies and dragonflies year-round. Hiding in the vegetation are families of tropical turtles and firebelly toads, two iguanas, and several chameleons. Wildly varied, the garden, which was designed by James Stone, insulates the house from its jarring environment.

Carlson wanted to reuse the metal containers that had been sitting in his storage yard for years. It was partly about saving money and partly about his "love affair with industrial materials," he says. The generic, 40-foot-long by 9-foot-high seagoing containers can be purchased for \$1,500 each. (The industry is moving to 53-foot-long containers, so the old ones are classified as junk.) The idea was to stack two on either end of the house, put a roof above them, and create a central living space in between.

It was Siegal's first full-scale residential project. Carlson acted as general contractor and, according





 \uparrow The exterior fish pond, set off to one side of the garden, is made from a salvaged produce trailer.

↑ Lit up at night, the house resembles an exaggerated box lantern, glowing brightly at the end of the long garden path.

to Siegal, "he made it very, very clear from the beginning that the project would be about the client, not about the architect." This meant that he wasn't after an architectural statement, but a place that would be tailored to his needs. "I knew I wanted an uncluttered, minimalist space," he explains, but in the end, "Jennifer came up with all the shapes." She also gave the project a level of polish that belies its industrial roots as scrap metal and shipping containers.

The house, which took three months to build and sits three feet above the ground on reclaimed earth, is a simple arrangement of steel-and-glass volumes. The central living space is separated from the garden by an expansive glass wall. The slanted roof is supported by two massive, inverted steel beams. The crossbeams are made of recycled Douglas fir from a local construction site (the bedecking for the ceilings is also recycled). The roof insulation, which Carlson helped to devise, circulates cool air via narrow shafts from the

shady lower section of the roof up toward the exposed higher end.

Siegal and OMD senior designer Kelly Bair sliced open, extended, and connected the shipping containers to form a unified house with a series of clearly designated functions. Each of the original trailers had its own architectural program. The master bedroom falls under the roof's highest section, connected to a sky-lit bathroom. Underneath is a media room and library. On the opposite side of the house, the top container functions as an office and lounge while the bottom one houses mechanical units, a guest bathroom, and a laundry room. Translucent sliding doors of laminated glass separate the upper-level spaces. Carlson's friend David Mocarski, principal of design firm Arkkit Forms and a professor at Art Center College of Design in Pasadena, designed all the custom cabinetry and chose the interior colors throughout the house.

The defining feature of the main living-kitchendining area is a waterfall by Rik Jones of Liquid

Works that supplies recycled water to an indoor fountain, home to a school of ornamental koi and Chinese carp. Carlson wanted it for climate control (he prefers a humid atmosphere to the typically dry desert air of downtown Los Angeles), but it also creates a visual anchor that pulls the house together. The pool, and its counterpart in the garden on the other side of the glass facade, are made from recycled produce trailers, also from Carlson's yard. He had the wheels taken off and added layers of epoxy insulation before sinking it into the cherrywood floor of the living room.

Carlson is a tidy man who travels a lot, so the place looks impeccably clean. The Zen simplicity of the interior forms a perfect complement to the ethic of practical yet beautiful sustainability that inspired the structure in the first place. "Everything was here already," Carlson says. "What Jennifer and I did was figure out a way to lean it all together."



ADAPTIVE RE-USE
OF MATERIALS
The house's structural
elements are old sea-going
storage containers, some
of which had been on site
before the project began.

NATURAL LIGHT
With a glass curtain-wall
facade and strategically
placed exposures on the
side and rear elevations,
the house uses nothing but
natural light during the day.

RECLAIMED WOOD
The massive Douglas fir
crossbeams, which support
the cantilevered roof, were
reclaimed from a nearby
construction site.

NATURAL MICROCLIMATE
The lush front garden, which
includes a stream fed by
recycled water, generates
cool breezes and fresh air,
both of which are lacking in
Sea Train's asphalt-covered
neighborhood.

Sea Train House 45







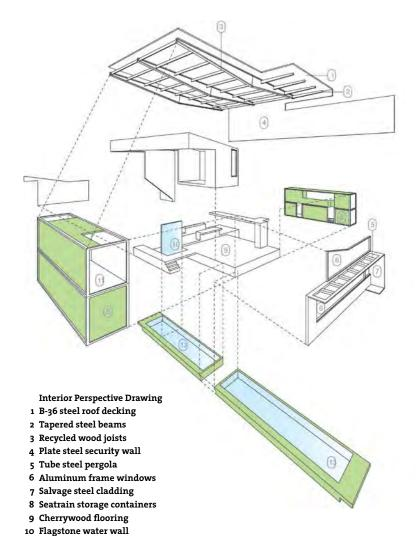


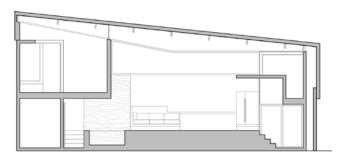
- ← The interior koi pond, made from an old trailer, is aligned with the exterior pool, creating the illusion of one continuous body of water.
- ∠∠ The front end of the master bedroom container was replaced with an arrangement of glass and steel that allows for ventilation and views of the garden.

11 Recycled carpet

12 Aluminum grain trailer koi pond, interior 13 Aluminum grain trailer koi pond, exterior

- \leftarrow In the living room, a 15-foothigh flagstone waterfall that runs on recirculated water masks the stairwell leading to the master bedroom.
- ∠ Elevated windows, pale gray slate, and banana-colored walls enhance the natural light in the minimalist bathroom.





Front Section



Second Floor Plan



Main Floor Plan

Sea Train House



THE SOLAIRE

Cesar Pelli & Associates Architects

Rafael Pelli

New York, New York

YEAR 2002

While the Manhattan skyline is full of instantly recognizable icons, the days when the Big Apple stood at the forward edge of architecture are largely in the past. The tallest skyscrapers are now rising in Asia, and the latest technical engineering innovations are more likely to be realized in Europe. Until the redevelopment at Ground Zero prompted a recent surge of public interest in architecture and urban design, bottomline pressures and preservation struggles tended to dominate discussions about architecture in New York City.



←↑ Facing west across the Hudson River at the southern tip of Manhattan, the Solaire has embedded photovoltaic panels that capture sunlight throughout the day and even at dusk, above, as it bounces off the water.

An exception to that rule is Battery Park City, one of New York's most progressive urban planning ventures in the past three decades. Built on 92 acres of landfill created by excavating the World Trade Center site in the 1960s, the mixed-use development hugging the southwestern edge of Manhattan has functioned as a laboratory for a new approach to urban living, one that combines proximity to culture and commerce with amenities available to few New Yorkers—harbor views, a marina, and finely landscaped parks embellished with public art. One of its boldest experiments was establishing, in 2000, a set of environmental guidelines requiring all new housing to be "appreciably ahead of current standards and practices for development." The Solaire, a 27-story apartment building at the southern tip of the development, is the first residential tower in New York to systematically embrace sustainable design and the first to comprehensively satisfy Battery Park City's green guidelines.


"I think of the Solaire as a great big guinea pig," enthuses project architect Rafael Pelli, a principal at Cesar Pelli & Associates. "It will educate an industry across a big sector, and education is a huge part of bringing sustainable building practices into the mainstream."

Pelli, who grew up watching his father, architect Cesar Pelli, design the master plan and several buildings for Battery Park City, and his mother, landscape architect Diana Balmori, create parks and urban gardens, developed an early interest in sustainable design. After joining his father's New Haven, Connecticut—based practice in 1989, he opened the firm's New York City office in 2000. The Solaire commission also came in 2000, following the announcement of the new guidelines.

From the start, one of the biggest challenges for Pelli and his team was translating what they knew as general principles of sustainable building methods into specific design decisions. "There is a huge gap between the technology that exists and what is actually available from manufacturers," says Pelli. For example, the photovoltaic cells that fit the budget came only in blue, not the originally specified charcoal color. Ultimately, Pelli embraced the blue tiles; their lively, light-reflecting surfaces create a stippled quality that works well with the building's taut-skin facade. Other decisions were dictated by the team's self-imposed commitment to working with local manufacturers—half of all materials used in the construction were procured locally and another fifth had to be manufactured within 500 miles.

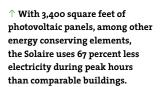
Pelli's team went to great lengths to make the right environmental choices at every stage. Materials and systems were tested and designs revised accordingly. A plan for bamboo flooring was scrapped when the adhesive backing was determined to be toxic. New insulation was added after an elaborate wall model—built full-scale and tested in a wind tunnel at the developer's expense—indicated that one extra layer of sealant could make a huge difference in terms of limiting air infiltration. "It turned out to be a simple solution—one guy with a goop gun goes in and the whole thing is taken care of," Pelli says. "But without those studies we would never have known it was necessary."

Incorporating a long list of sustainable technologies, the Solaire surpasses all current environmental guidelines in effect in New York. It is 35 percent more efficient than the State Energy Code requires. The tower generates 5 percent of its energy with the help of 3,400 square feet of



← Two pesticide-free terrace gardens planted with native grasses provide a private retreat for the residents and a means of natural insulation for the building.







↑ All the interior surface materials and paints—in both the public spaces and the individual apartments—contain no off-gassing chemicals.

photovoltaics integrated into its western facade. Most of the electricity is harvested in the summer months, when power plants struggle to keep up with the city's air-conditioning demands. Natural gas absorption chillers, high-efficiency lights and appliances, acoustic and ceramic tiles, window treatments, and interior surfaces were all selected for their energy efficiency, low toxicity, or high percentage of recycled content.

In the lobby, daylight sensors regulate artificial light levels in response to changes in natural light levels. In public stairwells and corridors, lamps are triggered by motion sensors. And inside the apartments, master switches encourage tenants to turn off all lights before walking out the door.

All of the apartments, which average 1,000 square feet, are outfitted with low-emission glass that allows sunlight to pass through while

preventing heat loss as well as low-VOC paint, recycled-content carpeting, and water-sparing plumbing fixtures and toilets. A blackwater plant in the basement purifies and recycles wastewater to flush toilets, circulate in the evaporative cooling tower, and irrigate the landscaping. Rooftop plantings provide protective shade in the summer and insulation in the winter. A storm water retention tank connected to the "green roof" collects the water for later use.

The cooling, heating, and ventilation systems were designed to benefit both the environment and the tower's occupants. In fact, the building's indoor air quality is superior to the outside air. Windows open to allow in the harbor breeze while a centralized air system filters, humidifies, or dehumidifies depending on the season. Air conditioning runs on natural gas rather than

electricity and uses water instead of ozonedepleting coolants. Efficiency-enhancing features include an exchanger that recovers heat from the air and uses it to create hot water.

High-tech sustainable solutions do come at a cost, especially when there are new regulations and no precedents to follow. The Solaire's construction ran about 8 percent above the costs of neighboring Battery Park buildings, which are already on the high end for New York. But for the developer, the up-front investment in efficiency pays off in tax credits and lower operating costs in the long run. The benefits to the residents' quality of life are harder to quantify, though no less significant. For the city, the Solaire's success has generated a new awareness of how sustainability can be effectively incorporated into the urban fabric—a value that speaks for itself.

The Solaire 5

Suburbs are everywhere,

everywhere cities are found. Conceived as a kind of utopia that would allow city workers to live in pastoral surroundings, the suburb, with its voracious appetite for open space and low-rise, low-density development, has turned out to be one of mankind's more harmful intrusions on the environment.

Indeed, the ballooning size of the typical new suburban home—now averaging more than 2,500 square feet in the United States—and the infinite replication of lawns, garages, septic tanks, heating systems, laundry rooms, and other amenities for each household has made the suburb a convenient metaphor for wastefulness in modern society. Even weekend homes on sites outside of traditional, planned suburbs—what wealthy New Yorkers, for example, call "the country"—are getting bigger and more extravagant. Primary residence or vacation retreat, these houses, at their most wasteful, are less about living closer to nature than an architectural ploy to have one's cake and eat it too—to combine the convenience of an urban area with the private open space of the countryside.

While architects are making great strides in bringing sustainability to the suburbs, they continue to face unique challenges there. A site for a house in the desert can be picked in accordance with sustainable planning principles—for example, on the southern incline of a hill, instead of the northern. But a typical quarter-acre suburban plot permits no such flexibility. In large tract developments, prospective homeowners usually have no say over what materials or construction methods are used or how a house is sited. Ecological solutions, however, can be introduced during subsequent renovations.

If suburbs are truly to go green, planners must look beyond the classic stand-alone family house with private garage and front and back yards. Real progress toward sustainability depends on increasing density and reducing individual house size. The embodied energy in building materials accounts for most of the energy used in construction, so smaller homes and semi-detached

or townhouse-style buildings can help to reduce overall ecological impact. Such designs also reduce heating and cooling costs and allow functions such as laundry, storage, parking, and gardens to be shared with neighbors.

There is no shortage of successful models along these lines. London's Garden Suburbs of the 1910s and 1920s provided an early example of how to rethink the balance of individual and collective space in suburban developments. And from the German Siedlungen of the 1920s and 1930s to postwar Scandinavian experiments in suburban density, most notably, by Arne Jacobsen and Jørn Utzon, architects have long sought to provide models for a "compressed suburbia." More recently, the New Urbanist movement has raised valid concerns about suburban sprawl and neighborhoods that are scaled for cars rather than people.

One of the suburb's most damaging ecological consequences—pollution from residents' long daily commutes—cannot be mitigated by architecture alone. But other issues, from energy efficiency to the use of recycled materials to driveways that use permeable paving instead of asphalt, can be directly addressed by designers. And for those suburbanites and weekend-home buyers lucky enough to build from scratch, the opportunities for sustainable solutions are limited only by the imagination.

Of course, new homes are often subject to community building codes that determine size, color, setback distance, and other features. But within the confines of even the most rigid neighborhood rule book, new houses can be sited for optimal solar exposure, constructed from local, renewable materials, and equipped with maximally efficient heating, cooling, and waste systems. And when the neighbors hear how much the owners of the new sustainable house down the block are saving on their energy bills, they may just rally for a greener set of community planning regulations.

Suburb 53



SOLAR TUBE

Driendl Architects

Georg Driendl

YEAR 2001

LOCATION

Vienna, Austria

weaken the steel.

a standardized concrete core and pre-fabricated steel skeleton pieces that are designed to "snap into place," he explains. The steel frame, which both supports the building and gives it its unique

form, is kept on the inside of the glass paneling.

This arrangement protects the steel structure by preventing its exposure to the climate's extreme

temperature fluctuations, which can stress and

Designed for two doctors and their three young children, this structure is just one iteration in a series of "Solar" houses—including Solar Deck, Solar Box, Solar Atrium, Solar Cube, Solar Blade, and Solar Trap—that Driendl has built or designed with the same energy-efficient principles. "We created the Solar series in response to research about our climate in Austria," says Driendl. "Although the coldest part of the winters only last a few months here, the region generally requires indoor heating for about half the year. All of our Solar houses require only three to four months of heating—this is the greatest source of energy saving for us Austrians and we manage to do it without high-

tech equipment or high prices."

Set on a tight lot with tall trees, the 2,500-squarefoot house takes maximum advantage of light and shade all year round. In the winter, defoliation exposes the house to an abundance of solar energy, which it captures through the isolation glass and stores in its massive concrete core for heat throughout the cold months. During the warmer summer months, the house is protected from overheating by thick foliage as well as a ventilation system that acts as a chimney, funneling warm air up and out. Wherever possible, Driendl used local materials—maple wood from a nearby forest, granite from a nearby quarry and pre-fabricated parts for all the integrated furniture, including kitchen cabinets, library bookshelves, and various storage units that he designed to match the building.

Like a rounded glass "tube," the glazed walls slope strikingly around the curved, wood-covered steel structure of the three-story house. Up top, a

The quiet residential district of Döbling, on the northwestern edge of Vienna, is not the kind of place you'd expect to find one of the most startling works of green architecture built in recent years. But nestled in a heavily wooded site in a neighborhood of high-priced single-family homes there, Georg Driendl's Solar Tube house looks like the stuff of science fiction. And in a way, it is. Unconventional aesthetically and environmentally, the house pushes the style and science of sustainable architecture to the extreme, transforming a single, energy-saving technology into a design concept for a whole building.

A "solar tube" is a small light-and-heat capturing device that is typically installed on the roofs of high-efficiency homes. In the hands of the Viennabased Driendl Architects, it has shaped the design of the entire house. Using the principles of radiant heating, thermal massing, and passive solar collection together with large expanses of lowemission thermal glass, the building is designed to maintain a temperature of 68 to 77 degrees Fahrenheit. Both light and heat come into the house through what Driendl calls "isolation" glass. A twoply glazing widely used in Austria, Germany, and other middle and northern European countries (thanks to progressive legislation that mandates energy efficiency), it contains a layer of metal sandwiched between the two sheets of glass that conducts the short, warming rays, while deflecting the longer, damaging UV rays. The house's central core of reinforced concrete absorbs and stores the warmth, keeping the whole house within a comfortable temperature range.

Built in only five months, the Solar Tube exemplifies Driendl's commitment to designing for energy and cost efficiency during the construction process as well during the life of the building. His affordable building method revolves around

[←] Stacked three floors high on a small, wooded lot, the Solar Tube is architect Georg Driendl's idea of a twenty-first-century tree house.




semi-transparent sliding roof increases ventilation and the family's proximity to nature. On the upper-level mezzanine, each of the four bedrooms enjoys two exposures. Below the sleeping quarters, the main floor allows for an open-plan arrangement of kitchen, living, and dining areas. And on the ground floor, the design accommodates a large foyer, a storage room, and an office. Thanks to textured glass

floors on the two upper levels, the house becomes its own atrium, with the tree-shaded roof visible all the way from the ground floor.

"I like to think of it as a tribute to the children," says Driendl. "For them, it's like living in a tree house. What a good way to teach them about the love of nature."

- ↑ The Solar Tube's rear facade, which faces north, features a downward-facing angle that diverts the high rays of the summer sun.
- ightarrow The front facade is inclined upward so that the house can absorb the warming southern light.





Dual-ply windows containing a thin metallic layer that attracts winter's short rays while deflecting summer's long ones help regulate interior temperatures. A massive base of reinforced concrete serves as both structural anchor and passive solar collector, absorbing heat during the day and then slowly releasing it at night.

In the warm months of summer, the retractable glass roof provides a convenient escape hatch for rising hot air as well an easy ingress for cool breezes.

LOCAL MATERIALS
Driendl used locally quarried
granite as floor covering for
both the first and second
levels and maple wood
grown in a neighboring
forest for the custom
cabinetry and furniture.





← On the ground floor, the entire rear facade opens garage-doorstyle onto the garden, eliminating the division between indoors and out.

↑ With a glass ceiling, the house's third story, which contains all four bedrooms, funnels light down to the two levels below.

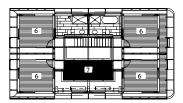
Solar Tube 59



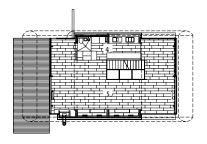
- ↑ An open staircase and inlaid glass floor panels on the second story keep the kitchen and living rooms, as well as the groundfloor offices below, flooded with natural light.
- → The cool angularity of the prefabricated interior steel support structure is offset by curved, wood-covered beams that define the Solar Tube's unique form.
- →→ Even the bathrooms are enclosed by the same wide swaths of glass used in the more public areas of the house. Strategically placed opaque panels ensure privacy.



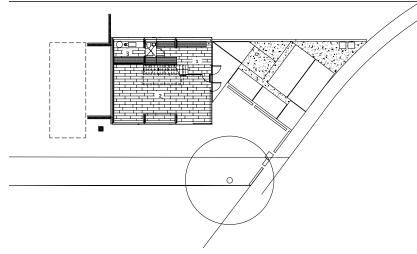




Second Floor Plan 6 Bedroom 7 Gallery

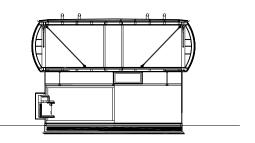


Ground Floor Plan 4 Kitchen 5 Living room

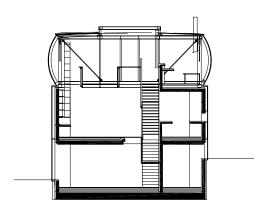


Basement Plan

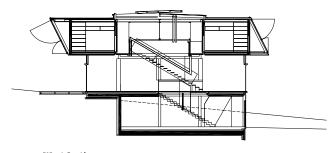
- 1 Foyer
- 2 Office
- 3 Technical room



South Section



North Section



West Section

Solar Tube



CHARLOTTE RESIDENCE

William McDonough + Partners

Allison Ewing and William McDonough

LOCATION Charlotte, North Carolina

YEAR 2002

Charlotte, North Carolina, a banking center and one of the fastest growing cities in the southern United States over the last couple of decades, has a population of more than half a million. But you'd never know it from looking at the five-acre piece of land for which the Charlottesville, Virginia firm William McDonough + Partners—long a leader of the greendesign movement—designed this two-story, three-bedroom house. Though the house sits within the Charlotte city limits, its rustic exterior finishes and sprawling, leafy grounds make it seem much further removed from urban life than the twenty miles that separate it from the heart of downtown.

"The site is essentially a hundred-year-old forest," says Allison Ewing, the McDonough + Partners architect who led the design team. The property is dominated by stands of loblolly, or yellow southern pine trees, which grow thin and tall—up to 100 feet, in some cases. On this site, they've woven their branches together over time to form canopies that provide shade and an always-shifting variety of light patterns.

"We asked the client when they hired us to get a survey done," Ewing adds. "Not just the site contours but a real tree survey. That identified the key, really beautiful trees we wanted to design around."

Positioning the house along axes already defined by the existing trees was the firm's first step in defining sustainability on this particular project. "Bill talks all the time about how and when we become indigenous to place, native to place, ourselves," Ewing says, referring to William McDonough, the firm's founder. In addition to running his thirty-person firm, McDonough is a noted author and frequent lecturer on sustainability and a partner in the design and consulting firm MBDC, which advises companies, including multinational corporations such as Ford,

about how to design and produce without waste, or according to the principals of what he has termed "cradle to cradle" design.

For the Charlotte house, it wasn't just a matter of knocking down as few trees as possible during the construction process. The architects aimed, from the outset, to create interior spaces that would mimic the experience of standing outdoors on the site. They also designed a vaulted roof above the main living areas to suggest the expansive sense of a canopy rising above.

"When you get right down to it, we think people deep down would rather spend their days outdoors," Ewing says. "So we try to create architecture that gives them that feeling."

Other features of the design pointed toward the same experiential goal. The ground floor is generally open and fluid in plan, with high cabinets helping to divide the space and broad expanses of low-emission windows for abundant light. Two fieldstone walls, perpendicular in plan, run through the center of the L-shaped house.

"Originally the client came to us saying they wanted a stone house," Ewing says, "but a house entirely of stone was going to be prohibitively expensive. We felt we could give them the sense of having a stone house by combining wood and glass with the prominent stone walls." The walls within also help ground the house in a firm horizontality, drawing the eye back outside, in what Ewing calls "a key element in integrating the house with the landscape." Also important in reaching that goal was the firm's work with the landscape designers on the project, Nelson Byrd Woltz.

The result of that constant emphasis on marrying house and site is what Ewing calls "both an anomaly in its urban setting and an archetype: a home in the woods."

And since this is a McDonough + Partners house, the green elements don't end there. A geothermal system, which taps into the heat of the earth by digging several hundred feet down into the ground, provides radiant heat. (Because of high installation costs and because few residential builders have

← The site for this McDonough + Partners design sits within the Charlotte city limits but has the look of a secluded retreat with its canopy of loblolly pines, which the architects worked hard to protect.



↑ Since the North Carolina climate allows residents to spend time outdoors nearly year-round, the house is designed to provide easy exterior access.

ightarrow The facade's stone base is echoed in the gravel landscaping by Nelson Byrd Woltz Landscape Architects.






↑ The interior spaces sit under a vaulted roof that the architects designed to resemble a canopy of tree branches. High cabinets and freestanding walls divide the house into discrete rooms while maintaining the sense of a loft-like open space.

experience working with them, geothermal systems remain a rarity in single-family homes, even those that aspire to high levels of green design.) All the wood used in the house is either reclaimed, like the eastern white cedar siding, or certified as sustainably harvested. The trees, not surprisingly, offer good shading in the summer, aided by deep roof overhangs. In winter there is good heat retention from passive solar orientation, though Ewing says that "we weren't dogmatic about orienting the house directly to the south. It was a synchronicity between passive solar and the views." In addition, no formaldehyde or vinyl was

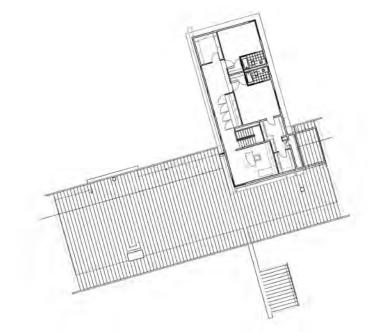
used, and all the materials are non-toxic and were bought locally where possible. The walls are made of SIPS panels, a super-efficient building material that sandwiches a polystyrene core between two layers of oriented strand board, or OSB.

Still, every architect at McDonough + Partners would tell you that green design fails the minute it becomes a mere checklist. "We try to define sustainability as broadly and holistically as possible," Ewing says. "You can figure out a million green features, but in the end it's about the clients, how they live, and their health and well-being."

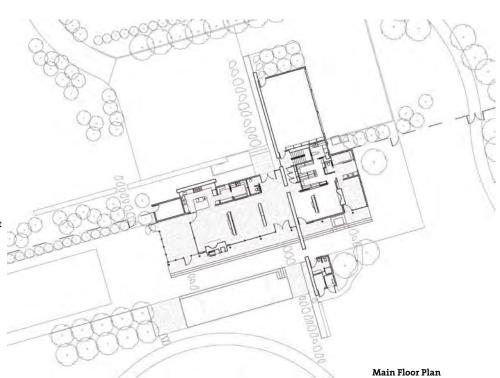


↑ The view of the surrounding woods is accentuated by large, gridded windows. Sunlight floods the interior during the winter, when the sun is low enough to slip beneath the exterior overhangs.

Suburb



Second Floor Plan



→ The inverted L-shaped plan is bisected by a fieldstone wall that runs through the interior and extends outside.

Charlotte Residence

Suburbs are everywhere,

everywhere cities are found. Conceived as a kind of utopia that would allow city workers to live in pastoral surroundings, the suburb, with its voracious appetite for open space and low-rise, low-density development, has turned out to be one of mankind's more harmful intrusions on the environment.

Indeed, the ballooning size of the typical new suburban home—now averaging more than 2,500 square feet in the United States—and the infinite replication of lawns, garages, septic tanks, heating systems, laundry rooms, and other amenities for each household has made the suburb a convenient metaphor for wastefulness in modern society. Even weekend homes on sites outside of traditional, planned suburbs—what wealthy New Yorkers, for example, call "the country"—are getting bigger and more extravagant. Primary residence or vacation retreat, these houses, at their most wasteful, are less about living closer to nature than an architectural ploy to have one's cake and eat it too—to combine the convenience of an urban area with the private open space of the countryside.

While architects are making great strides in bringing sustainability to the suburbs, they continue to face unique challenges there. A site for a house in the desert can be picked in accordance with sustainable planning principles—for example, on the southern incline of a hill, instead of the northern. But a typical quarter-acre suburban plot permits no such flexibility. In large tract developments, prospective homeowners usually have no say over what materials or construction methods are used or how a house is sited. Ecological solutions, however, can be introduced during subsequent renovations.

If suburbs are truly to go green, planners must look beyond the classic stand-alone family house with private garage and front and back yards. Real progress toward sustainability depends on increasing density and reducing individual house size. The embodied energy in building materials accounts for most of the energy used in construction, so smaller homes and semi-detached

or townhouse-style buildings can help to reduce overall ecological impact. Such designs also reduce heating and cooling costs and allow functions such as laundry, storage, parking, and gardens to be shared with neighbors.

There is no shortage of successful models along these lines. London's Garder Suburbs of the 1910s and 1920s provided an early example of how to rethink the balance of individual and collective space in suburban developments. And from the German Siedlungen of the 1920s and 1930s to postwar Scandinavian experiments in suburban density, most notably, by Arne Jacobsen and Jørn Utzon, architects have long sought to provide models for a "compressed suburbia." More recently the New Urbanist movement has raised valid concerns about suburban spraw and neighborhoods that are scaled for cars rather than people.

One of the suburb's most damaging ecological consequences—pollution from residents' long daily commutes—cannot be mitigated by architecture alone But other issues, from energy efficiency to the use of recycled materials to drive ways that use permeable paving instead of asphalt, can be directly addressed by designers. And for those suburbanites and weekend-home buyers lucky enough to build from scratch, the opportunities for sustainable solutions are limited only by the imagination.

Of course, new homes are often subject to community building codes that determine size, color, setback distance, and other features. But within the confines of even the most rigid neighborhood rule book, new houses can be sited for optimal solar exposure, constructed from local, renewable materials, and equipped with maximally efficient heating, cooling, and waste systems. And when the neigh bors hear how much the owners of the new sustainable house down the block are saving on their energy bills, they may just rally for a greener set of community planning regulations.

Suburb 53



VILLA SARI

ARRAK Arkkitehdit

Hannu Kiiskilä

YEAR 2000

LOCATION

Pori, Finland

Though the winters in Pori, a town on the west coast of Finland about 120 miles northwest of Helsinki, aren't as frigid as those farther north in the country, the region is nonetheless a place of extremes. In the dead of winter, the sun stays above the horizon for a few precious hours, hanging low in the sky. In the summer, it sets only briefly. The spread between a year's lowest and highest temperatures can top 100 degrees. Because conditions can be harsh and winter heating bills high, says architect Hannu Kiiskilä, "we have good reason here to pay attention to sustainability."

Kiiskilä's design for a young couple and their three children keeps those considerations at the forefront while also producing a remarkably assured piece of architecture. The Villa Sari is a four-bedroom, 2,500-square-foot home mostly on one level, with a finished basement below and generous exterior space—a rarity for this region—that allows for a mixture of indoor and outdoor activities in nice weather. The structure acts as both a barrier against winter cold and as a breathable shell. The exterior materials are hardy—they include rectangular panels of a stiff laminate made of recycled newspaper and coated in resin—but they also promote a visual sense of variety and openness.

"We have a tradition in Finland of making very warm boxes," says Kiiskilä, a principal in the Helsinki firm ARRAK Arkkitehdit, "with barriers between outside and inside that are very strict. Our houses don't give us very many opportunities to extend our living spaces to the outdoors. Here, we've tried to use a very flexible arrangement, which keeps the house warm in an efficient way in winter but also open to the land, to the sun, and to the air."

The site, a rocky outcropping about five miles inland from the Gulf of Bothnia, which separates Finland from Sweden, offered some natural

advantages in that regard. Sloping down gently from north to south, it allowed Kiiskilä to expose the southern edge of the house, which holds the dining area, kitchen, and a courtyard, while tucking three bedrooms on the northern side into the rocky hillside. (A fourth bedroom is below, in the basement.) The courtyard is thus usable through much of the year, warmed by southern exposure and protected by a υ -shaped extension of the wings of the house—with the kitchen on one side and a sauna on the other—around it. A second outdoor terrace, constructed of stone quarried at the site, extends from the western side of the house.


Solar loss and gain are tightly controlled in a number of ways, beginning with the building's orientation. The windows on the southern facade are relatively large, but they are covered with moveable louvered panels aligned to block summer sunlight while letting winter sun stream into the house. A thin band of clerestory windows along the top of the facade is similarly positioned to maximize winter sunlight indoors. In addition, the windows have a reflective glazing on the inner layer that bounces heat back into the interior before it can escape.

With the exception of some Canadian cedar in the latticework, all of the wood used in construction—mostly pine and fir—was grown within a few dozen miles of the site. The air circulation system is even more ambitious in terms of sustainability. It constantly moves approximately 60 percent of the interior air through the house, filtering it and mixing it with air from the outside as it does so; this helps keep the temperature inside the house steady from one end to the other.

It also helps keep the heating bill low. When the fireplace is lit, Kiiskilä explains, the heat is distributed throughout the house. All in all, the architect estimates that the Villa Sari uses about three-quarters as much energy as a typical house of its size in this part of Finland.

In plan, the house is organized around a central


← ARRAK's Villa Sari is located on a rocky site near the western coast of Finland. Its horizontal design soaks in winter sun and uses deep overhangs to provide shade to outdoor spaces in summer.



open kitchen. The rest of the rooms spin out from there in a sort of flywheel pattern, with a dining area and adjacent sunken living room in one direction and the sleeping quarters in the other. South of the bedrooms is a sauna—practically a requirement in any Finnish home.

From the outside, the house suggests a cubist assemblage of interlocking boxes arranged along a horizontal plane—as if one of Frank Lloyd Wright's prairie-style houses had been crossed with the work of a Scandinavian modernist.

↑ The southern facade is covered with hard laminate panels made of recycled newspaper and coated in resin. Windows are shaded by adjustable louvers.



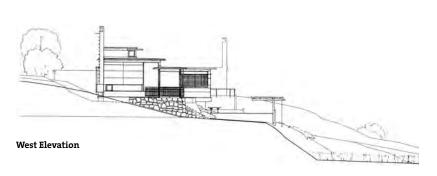


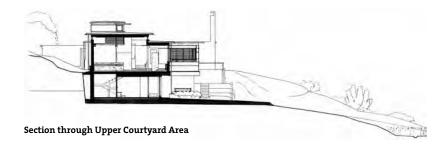
← The site's existing pine and fir trees, which were carefully protected during construction, enclose the house on its western edge. ↑ Nestled into the undulating terrain, the house is outfitted with large windows that permit unusually good exposure on its southern side.


Villa Sari 7



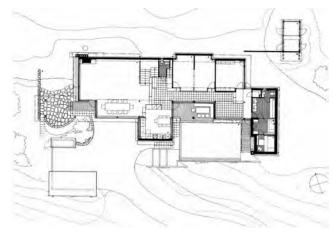
South Elevation



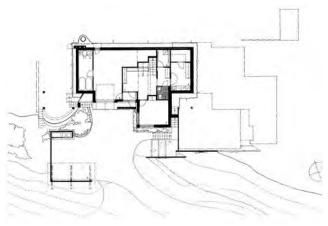




Section through Living Room Area



Second Floor Plan



First Floor Plan





←↑ An ambitious circulation scheme allows heat from the fireplace to flow throughout the interior. The windows' interior reflective coating keeps heat from escaping during the winter.

Villa Sari



LITTLE TESSERACT

Steven Holl Architects

Steven Holl

Rhinebeck, New York

2004

Steven Holl is one of the best-regarded American architects of his generation, well known for designs including the Kiasma Museum in Helsinki and Simmons Hall at M.I.T. He was also a member, with architecture-world heavyweights Peter Eisenman, Charles Gwathmey, and Richard Meier, in the so-called Dream Team group that was named a finalist in the master plan competition for the World Trade Center site. What he hasn't been known for is a commitment to sustainable architecture.

That may change, however, once more architects, critics, and environmentalists get a look at the Little Tesseract, an addition to Holl's own weekend house in Rhinebeck, New York, about 80 miles north of Manhattan. The new structure—which was largely finished by 2004, though Holl says he is still tinkering with it—adds about 1,200 square feet of space on two levels to a small existing stone house built in the 1950s. By any standard the addition qualifies as green. And it is also perhaps less of an anomaly for Holl than it would appear. He says he has been exploring a range of sustainable strategies in recent projects, including a geothermal project in Nanjing, China.

The first sustainable decision Holl made in Rhinebeck was not to tear down his existing house, which was built of fieldstone gathered from the property itself. "The original house is small," he says, "but I figured, why tear something down if it's good? Why not just expand it?"

That was a little bit easier said than done, as it turned out. The existing house is U-shaped, and although it would have made the most sense to extend the new, light-filled wing toward the south, to take advantage of winter sunlight, that edge of the old structure forms the closed-off end of the U, which made an addition there impractical. So Holl came up with a plan to build the new structure on the opposite side, at the open end of the U. The addition takes the form of an L-shaped structure in

steel and glass wrapping around two sides of a new, slightly warped cube. Sheathed in stucco painted a charcoal-gray color, the cube is punched through with steel-framed windows. The L-shaped portion of the addition, on the western and southern sides of the new cube, forms what Holl calls "a temperate zone," helping retain warmth from the sun in winter and bring in cooling breezes in summer.

At the same time that he was beginning to sketch plans for the addition, Holl was working on a new architecture school for Cornell University (a project that ultimately fell through). The concept at Cornell was to build the new architecture school using the tesseract, which is essentially a four-dimensional version of a cube, as a symbolic guidepost, suggesting an effort to expand the traditional architectural cube. ("What a square is to a cube," Holl explains, "a cube is to a tesseract.") That project, with a budget of \$25 million, was taking up most of his creative attention; not surprisingly, ideas from Cornell began to overflow into his work on the weekend house—enough that Holl began referring to it as the Little Tesseract.

At Cornell, Holl wanted to include a huge stack of glass planks on the south and east walls that would take advantage of the so-called chimney effect. In the winter they would absorb sunlight and slowly release it back into the building. In summer they would draw warm air up and then release it at the top of the building. Holl had received some sample versions of the glass planks from a manufacturer, and he decided to put them to use in Rhinebeck. "I put them in as an experiment," he says, "but it's been an experiment that has really worked. On a sunny day when it's 30 degrees outside the studio upstairs is close to 70 degrees, without turning on the heat."

In warm weather, the planks combine with other features to keep the house cool. Breezes come along a specially designed pond, which is fed exclusively by rainwater collected from scuppers on the roof. Then those breezes are drawn up the solar stack wall, which has summer vents open at the top.

← Steven Holl's addition to his own weekend house north of New York City is positioned near a pond. A smaller pond was also added immediately adjacent to the house to help cool approaching breezes.







- ← The two-story addition is made up of a warped cube covered with charcoal-gray stucco and punched through with steel-frame windows.
- ↑ The so-called temperate zone in the addition created a new dining room lined by large, hinged windows that pivot out almost completely to promote natural ventilation.
- → The addition includes a studio above a bedroom and dining room, with a small triangular patio. Glass planks line the southwest facade.

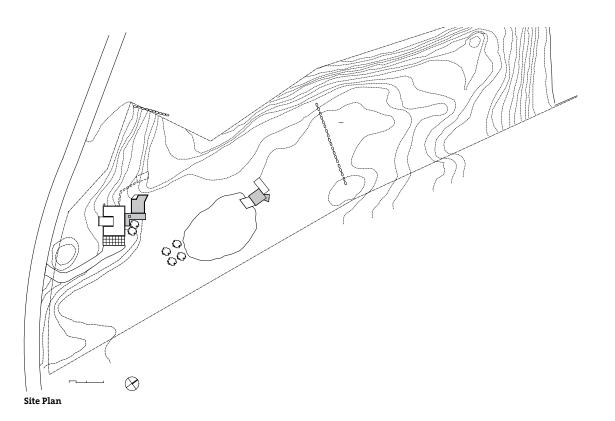
As Holl explains, "All the windows in the steel L are hinged, and they pivot out to open almost completely so that it can become essentially an outdoor space in summertime. The wind blows right through. We don't have air conditioning, and you know what? We haven't missed it. On a really hot day, if the house has been shut up, you open those windows and pop the skylight, and you can drop the temperature 20 degrees in about 15 minutes."

Holl's final green touch on the building, literally, will be planting a sedum roof on the addition to help keep it cool in summer. The roof of the original house already signals Holl's interest in

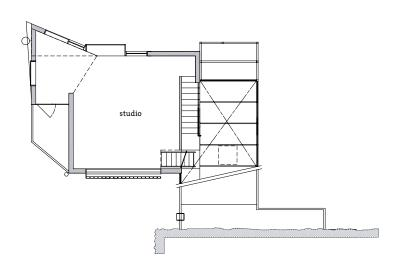
sustainability: it is covered with photovoltaic solar panels that the architect added in the late 1990s.

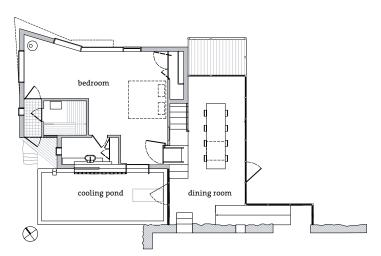
"When we had that huge blackout [in the summer of 2003]," Holl recalls, "we happened to be up at the house. Everybody else was going out to buy gas generators and then had to line up at the gas station." While his neighbors fiddled with their generators, Holl was able to relax inside thanks to the power generated by the solar panels. "It's not a huge amount if that's all you're relying on," he says, "just enough to power a few light bulbs, a stereo, and a fan for one room. But for those nights that was the perfect amount."

Little Tesseract 77



ightarrow The addition is designed to maximize light and air. The new dining room is surrounded by windows.





Second Floor Plan First Floor Plan











MILL VALLEY STRAW-BALE HOUSE

Arkin Tilt Architects

David Arkin and Anni Tilt

Marin County, California

YEAR 2001

Arkin Tilt Architects is a small, environmentally minded firm in Berkeley, California, founded in 1997 by the husbandand-wife duo of Anni Tilt and David Arkin. (Tilt worked for nine years with the Bay Area firm Fernau and Hartman; Arkin is a veteran of the green-design pioneers Van der Ryn Architects.) According to the principals, the firm keeps five goals in mind with every project. The first is to harmonize with the site. The second is to build as little as possible, which "is somewhat ironic for architects, because we're in the business of building," Arkin says. "But we always try to convince clients to build less house, of higher quality." The third goal is to design homes that will heat and cool themselves. The fourth is to maximize resource efficiency. Finally, the architects always aim to show that, as they put it, "ecological design can be beautiful," which helps to bring it into the mainstream.

← Straw bales make up the ground-floor structural system and also provide efficient insulation for this house, which sits on a relatively private lot just north of San Francisco.

A superb example of the Arkin Tilt philosophy is this compact, four-bedroom, 1860-square-foot straw-bale residence in the coastal hills about 15 miles north of San Francisco. Though the site looks exceedingly private, and actually includes a goat pasture, the architects shaped the structure so as not to block the views of an existing house on a neighboring property and to preserve precious open space. As a result, they positioned the house on a north-south axis, rather than an east-west axis, which might have been more advantageous for passive solar gain. Despite that seeming handicap, the house maintains an interior temperature that typically stays within 5 degrees of 68 degrees Fahrenheit throughout the year without the use of additional heating or cooling methods.

The structural system uses straw bales with a sprayed-earth finish. In a few areas, such as the sleeping bays and the cupola, a more conventional system of wood-frame walls clad in fiber-cement is

used. The roof is insulated with sprayed cellulose, a material made from treated recycled newspaper and strawboard panel ceilings.

Other green features include a unique builtin system that allows the homeowners to put recyclable materials into bins in the kitchen that can be emptied via a hatch on the outside of the house; a composting bin built into the kitchen island cutting board; posts in the great room made of eucalyptus trunks harvested on site; countertops made from recycled glass; salvaged doors; and remilled Port Orford cedar used as window and door trim on both the interior and the exterior.

The architects are often interested in making the sustainable elements of their designs visible, instead of keeping them under wraps. Usually, this means keeping materials chosen for their green credentials, like certified sustainably harvested lumber, in as natural a state as possible. But sustainable features are not always so easily seen, and in these cases Arkin Tilt—like more than a few green firms—uses a device known as a "truth window": a glazed cutout designed to reveal what lies beneath a wall, ceiling, or floor. In the Mill Valley house, a truth window proudly displays the straw-bale construction system.

The design of the house is comfortable, open, and pragmatic. A long, load-bearing wall that runs nearly the entire horizontal length of the house divides public from private spaces and provides a substantial amount of flexible storage. The wall is topped by a cupola lined with clerestory windows that help keep the interior awash in daylight. At both the clerestory and ground levels, the windows are shaded by deep overhangs that keep out summer sun while allowing in warming winter rays. These overhangs also serve to protect the straw-bale walls. The cupola zone is tall enough to provide space for a future office addition, if needed, adding room without significantly compromising the light that floods the interior each day.


Altogether, Arkin says, the house represents the firm's ongoing efforts to achieve "maximum kick with minimum impact."

→ The public rooms of Arkin
Tilt's compact Breeze House are
contained in a single doubleheight space with large clerestory
windows. A load-bearing storage
wall divides that space from
bedrooms on the other side.





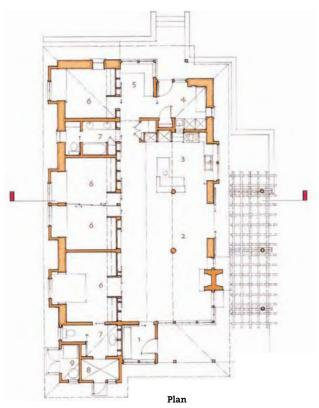
← An exterior fireplace makes socializing outdoors possible despite Northern California's cool summer evenings.



← Openings in the long interior storage wall give way to bedrooms; these two are separated by a sliding door that can be opened to connect them.



← The kitchen includes columns of unfinished, locally harvested eucalyptus; countertops that contain recycled glass; and a hatch that allows the residents to put recyclable material into a bin that can be accessed directly from the outside.



- 1 Entry
- 2 Living/dining room
- 3 Kitchen
- 4 Laundry
- 5 Office
- 6 Bedroom
- 7 Bath
- 8 Shower
- 9 Mechanical room



Section



Shigeru Ban Architects

Shigeru Ban

Kawagoe, Japan

YEAR 2001

In the late 1990s, an unusual fax came chugging through the machine at Shigeru Ban's Tokyo office. A man who wanted Ban to design a new house for his family—and whom Ban had met just once before—was writing to make some very precise and unusual requests about the project. The note explained that the man, who was in his thirties and lived with his wife, his two children, and his seventy-five-year-old mother, wanted a house for all of them that, as Ban remembers the man describing it, "provides the least privacy, so that the family members are not secluded from one another—a house that gives everyone the freedom to have individual activities in a shared atmosphere, in the middle of a unified family."

Even in Japan, a country known for tight family bonds and for residential architecture that takes pains to respect them, this was a startling design goal: as *little* privacy as possible. It was certainly enough to pique the interest of Ban, who, as one of the most talked-about young architects in the world, and one of the busiest, receives far more requests for design help than he can possibly accommodate. (It also helped that the man transmitted his thoughts in the form that he did: the peripatetic Ban, who keeps his office small and rejects the usual trappings that accompany his level of prominence, is known for communicating almost exclusively by fax.)

"It always takes some time of careful thinking before accepting a private residential project," Ban explains. "I often wonder if what I want to achieve as a designer, in a project, meets the client's needs and desires for his home, without either of us having to compromise our own beliefs."

This project suggested none of that compromise. The client himself, after all, was the one who wanted to pursue a radical design, asking Ban in effect to re-imagine the way family space is divided within a house. The budget also presented a challenge—

and for Ban, a challenge is almost always a positive thing—because the family wanted to spend only 250 million yen, or about \$225,000. And so Ban accepted the commission and got to work on what turned out to be a highly unusual house about 1,700 square feet in size. The architect calls it the Naked House because of how exposed and unadorned he has left its structure and rooms.

The site is near a river in Kawagoe, a city 30 miles or so north of Tokyo. Though Kawagoe has a population of more than 300,000, the site for the Naked House is quiet, even pastoral. Ban himself describes the agricultural setting as located "by a river and...surrounded by fields, with greenhouses here and there."

It is from those greenhouses, more than any modernist precedent, that the spare, supremely functional Naked House takes its aesthetic cues (though certainly the way it does so recalls the way early modern architects looked to grain elevators and warehouses instead of churches and villas for their formal inspiration). The design is basic: a double-height rectangular shell, made of corrugated plastic panels affixed to a wooden frame and lined on the interior with sheets of nylon attached with Velcro strips. Insulation is provided by clear plastic bags—the same type used to ship fruit—stuffed with polyethylene foam. During the day, the interior is lit by soft, diffuse light filtering through those materials.

Along the edges of the main rectangular space are a few fixed elements, like a kitchen (which can be closed off by drawing a curtain), and a bathroom. In the middle of the structure float four open, rolling boxes, raised on casters and open on two sides, which serve as bedrooms. In profile these mobile units recall the boxes that magicians pull together and apart while they seemingly saw a woman in half. The bedrooms can be joined together, their sliding doors removed, to create a larger combined space; but individually they are small, Ban says, in order to encourage simplicity and minimal furnishings, and to allow them to be moved around more easily—even, in good

← Shigeru Ban's Naked House, designed for a three-generation family, is made up of a completely open two-story building envelope within which four portable bedrooms, raised on casters, can be moved around. Curtains help turn the open kitchen, for example, into a private space.



↑ The simple exterior form, with its minimal number of doors and windows, is meant to evoke the greenhouses rising from the fields nearby.

weather, to the outside. Essentially Japanese tatami rooms on wheels, they combine with the basic building shell to create the ultimate open plan.

What makes the house green, exactly? More than anything, its modest efficiency of materials, size, and budget. The amount of materials Ban used was stunningly small given the fact that he was being asked to create a custom house for a family of five. The design is full of elements that can be reconfigured or simply used for more than one function. The tops of the rolling bedrooms, for example, serve as play areas for the children. And Ban has clearly thought inventively about ways of


lowering the operating costs and use of resources. The architect suggests, for example, rolling the bedrooms near the air conditioning units on warm days or the heaters on cold ones, to keep the family comfortable while keeping energy demand down.

Perhaps it is the house's nakedness, both literal and figurative, that makes it most green: it is completely comfortable baring the ways it solves its architectural and budgetary challenges. It is a radical design, but it is also hospitable and full of lessons for any architect or client who wants to live simply and stylishly at the same time.



frames, the wall panels are made of corrugated plastic on the exterior and lined with nylon fabric on the inside. Clear plastic bags stuffed with polyethylene foam inserted in between serve as insulation.

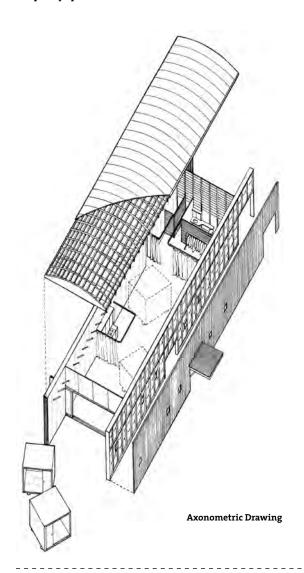
Naked House

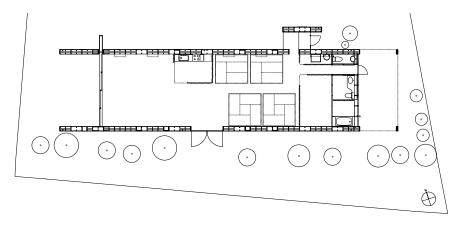




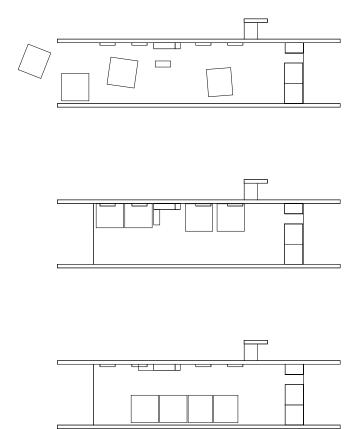


- ← A covered breezeway is lined with a series of doors instead of windows that can be opened to bring in light and air.
- ∠∠ The portable bedrooms-onwheels can be joined together to create larger, combined spaces.Weather permitting, they can even be moved outside.
- ∠ The bathroom, like the rest
 of the house, is designed as
 a series of contiguous spaces
 that can be enclosed or kept
 completely open.





Floor Plan



Alternate Configurations of Rolling Bedrooms

Naked House 80

More than ten billion acres

of the Earth's surface are covered in forest, and most of that land falls in sparsely populated mountainous regions. These stunning landscapes, among the last to resist industrialization, urbanization, and suburban sprawl, are essential to the survival of the planet. They promote water and soil conservation, provide flood control, synthesize huge amounts of oxygen, help protect against climate change, and promote long-term biodiversity.


But more than 140,000 acres of forested land are being destroyed every day. Although great strides are being made in forest management and conservation, just 2 percent of forests worldwide are officially protected, the majority of these in Europe and the United States. And while most of the problems that plague mountainous regions won't be solved by architecture alone, it's not hard to see that building in these areas carries its own specific responsibilities.

The mountainside's often-steep, elevated terrain also suggests its own specific architectural gestures and responses. In no other geographic landscape does residential design take its cues so directly from the landscape. Historically, mountainside houses have displayed an aesthetic of rough-hewn durability and timelessness. And while contemporary examples are a far cry from the log cabins and mountain lodges of the popular imagination, they share with those earlier buildings a taste for the vernacular and a loyalty to local materials. Part of that has simply to do with remoteness: it makes little sense, practically or environmentally, to haul exotic materials halfway up a mountain and, as a result, the architects who work in such regions have learned to use local stones and even boulders—natural building blocks found close by. And assuming the forests from which it comes are managed sustainability, wood can be an eco-friendly building material.

Mountainous building sites, like those in the tropics and desert, face the challenge of extreme weather. Houses must withstand freezing temperatures and frequent rain and snow, and protect themselves against the possibility of mudslides. The sun, when it shines, can be harsher at high altitudes than at sea level. But these extremes also make it possible for green architects to take advantage of solar and wind power, and even the rushing water of rivers and streams, to generate electricity. Snow accumulation and frequent rainfall permit the harvesting of fresh water.

Architects working in the mountains have to be particularly mindful of the landscape. During construction, it makes sense to limit the use of heavy trucks and machinery, and to minimize the damage to existing trees and plants, whose shade-giving properties and protection against erosion will be missed if they are knocked down while the house is going up. Finally, it's worth remembering that a house on a mountain slope is more visible than one on a flat piece of land, which means its architecture will necessarily have a visual impact on more than just its immediate neighbors. This doesn't mean that contemporary design is automatically inappropriate in such areas, or that architects ought to rely exclusively on traditional or quiet facades when building houses on the mountainside. It simply means that sightlines from the outside in have to be considered as carefully as those from the inside out.

Mountainside 91



HOUSE WITH SHADES

ARCHITECTURAL FIRM

Achenbach Architekten + Designer

DESIGNERS

Joachim and Gabriele Achenbach

Jebenhausen. Germanv

2000

In the Bavarian section of the Tessin, a scenic stretch of lakelaced Alpine foothills at the intersection of Italy, Switzerland, and Germany, tradition governs home-building in both style and structure. Wood frames, thick walls, vaulted ceilings, and white-trimmed windows are part of the regional protocol. But when a local couple approached Achenbach Architekten + Designer — a high-tech firm known for bravura steel-andglass structures — to build their new home, they knew they would not end up in a quaint villa with geranium-filled window boxes

The clients, a German doctor and her British husband, a stay-at-home dad, were "open to unconventional building solutions," says architect Joachim Achenbach, who has overseen the small eponymous firm in Stuttgart with his wife and partner, Gabriele, since 1990. Unconventional is exactly what they got. In look and in function, the sharply rectangular energy-efficient house is unlike anything the small village of Jebenhausen and its 1,500 residents have ever seen. With an exposed steel frame, floor-to-ceiling windows, and a prominent exterior awning system, it looks more like a chic urban storefront than a rural chalet. The interior is similarly anomalous. Its open, light-filled space has nothing in common with the layouts of neighboring homes, which adhere to the traditional practice of dividing living areas into clusters of cozy rooms.

Despite appearances, site-specificity guided the Achenbachs' every design decision. From its subgrade entryway to its rooftop pergola, the house has the high-altitude aptitude of a championship skier. The three-story structure is nestled deep into a narrow, sloping plot; its transverse placement on the site allows for a southwest orientation. An insulated-glass curtain wall optimizes the solar benefits of the region's bountiful sunlight while affording panoramic views of the snow-capped Schwäbische Alb, the region's towering peak,

ten miles away. The house's most prominent feature, a row of retractable textile shades that runs the entire length of the facade, makes a bold defense against unwanted solar gain in the searing summer months without blocking out the magnificent mountain vistas.

Composed of a series of intersecting boxes, the house has four bedrooms, three bathrooms, an open living-dining area off the kitchen, a garage, and a finished basement resting on a reinforced-concrete base. The residential portion, which measures 25 feet deep by 43 feet wide, sits within an exterior steel skeleton, which extends almost 60 feet lengthwise. A central staircase ascends from the sunken ground floor to the top-level garden, connecting all the private areas to the open, double-height gallery that runs the entire length of the middle floor. Interior sliding doors made of translucent light-diffusing glass provide a measure of privacy in the otherwise open interior.

For their teenage daughter, the clients requested the addition of a spacious music room and workshop, which the Achenbachs placed in the partially submerged ground level, next to the canopied main entrance. The front door had to be located on the valley side due to ingress constraints on the site, a drawback that the architects turned to the house's advantage: sinking the entry on one side of a thin trench sliced from the garden not only makes room for an external staircase, which smoothly connects the garden and veranda, it also allows light to penetrate the sub-grade rooms.


Energy efficiency is the thread that binds the various elements of the house together. The Achenbachs' goal was to introduce as much natural light into the interior as possible, allowing the space to capture and store solar heat and reduce artificial lighting needs during the day. The high ratio of insulated envelope surface to building volume maximizes these effects. A mechanically controlled ventilation system (with a thermal mass exchange unit) works in concert with the exterior shading to minimize heat loss and regulate temperatures. Two large solar panels on

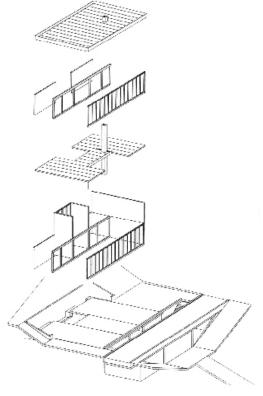
← Joachim and Gabriele Achenbach's sensor-driven automatic shades block the sun but not the Alpine views.





- ← In the winter, the exterior shades stay up nearly all the time, allowing the warming rays of the sun to help heat the house.
- ∠ In the summer, the shades are raised or lowered depending on sun and weather conditions. A solar sensor triggers automatic adjustments based on light levels.
- → Laminated wood floors, ceiling panels, and siding made from locally grown pine trees help to visually and acoustically soften the glass-enclosed spaces.





Axonometric Drawing

the roof transform sunlight into electric power for heating water, while a series of photovoltaic cells generate enough energy to fuel the air-circulation system. A wood-burning stove, which depends on air circulation for heat distribution, generates extra warmth in the cooler months. When even more heat is needed, a gas-burning heater does the trick. Native grasses planted on the roof absorb the abundant rainwater, improving the house's microclimate and mitigating excessive runoff, the main source of the frequent flooding that plagues the area.

The house's textile shading system extends over the entire southwest facade and terrace. When drawn down, the nylon panels, which hang off a steel truss a few feet out from the glass front, extend the spatial boundaries of the house. Strategically deployed light and wind sensors automatically regulate the optimal amount of sun and heat exposure, triggering the shades to rise or descend accordingly. In the summer, the nylon shades are programmed to follow the sun and to fold up in periods of heavy wind. In the winter they stay up nearly all the time.

The Achenbachs, whose practice ranges from new construction to preservation work to experimental structural innovations (for example, they developed a high-load-bearing laminated glass tube that functions as a building block), have experimented with shade systems before, but never on this scale. "We were very glad to find clients who were willing to try it, and even more glad that they ended up liking it. They love the fact that when the shades are drawn, the interior still seems very large."

Tucked in among its traditional neighbors, the house makes no pretense at trying to fit in. Still, it was only after the planning process, when the house was actually built, that the clients began to realize just how much it would stand out. These days, the project has become something of a destination, especially for architects and design buffs, who frequently come by to see it. "The clients needed a couple years until they were strong enough to cope with the difference," Joachim Achenbach says. "Now they feel fine. But as far as I know, the neighbors still think the house is strange."

House with Shades 95



SOLARHAUS III

Schwarz Architektur

Dietrich Schwarz

YEAR 2000

When it comes to Dietrich Schwarz's SolarHaus III, the Roman numeral tells a story. The house, which sits in a low-rise, low-density collection of single-family designs in the Swiss town of Ebnat-Kappel, looks simple. Its long wood and glass profile is attractively spare and rectilinear, and noticeably horizontal against the rising backdrop of the Alps. But the building's very simplicity also represents a substantial breakthrough for

the architect when it comes to his approach to green design.



- ← This low-lying and supremely efficient wood and glass design by Dietrich Schwarz is set against an idyllic landscape he knows well the Alps in the small Swiss town of Ebnat-Kappel.
- ↑ The main entrance is tucked away near the rear of the house, at the end of a gravel path, and thus doesn't interfere with the spare regularity of the wide southern facade.

Schwarz's first SolarHaus was finished in 1996 in the nearby town of Domat/Ems. It now holds the architect's offices as well as a rental apartment for a young family. In that design, completed when Schwarz was just thirty-two years old, the architect used a host of cutting-edge, even experimental, green features. It was the first building, in fact, in which Schwarz employed Power Glass, a material of the architect's own invention that is attached to a structure's facade. It absorbs solar energy with an unusual level of efficiency while also allowing some translucency to help light the interior. SolarHaus II, meanwhile, was finished in 1999 in Gelterkinden, near Basel. It is a bold, modernist building that looks a bit like a cube raised on stilts. If it appears perhaps a bit less futuristic than its predecessor, it nonetheless stands out on its site as a visitor from some other place.

SolarHaus III is different. It is the simplest of the three projects but also a savvy, effective combination of new materials and age-old knowledge about making the most of a site. Its design suggests an architect who is comfortable enough with his talent to step back from bold gestures and concentrate on efficient, well-made architecture — not unlike a writer whose style grows sparer and less flashy as he becomes more confident and experienced.

"The first SolarHaus was like a Formula One race car," Schwarz says. "It had a very high budget, because we were trying out a lot of advanced

techniques. It was a manifesto, in a way, to draw attention to the progress we were making with solar materials. But the house in Ebnat-Kappel is different: it's actually more efficient than the first one and at the same time was built for very little money."

Ebnat-Kappel, Switzerland

Indeed, the house is something of a case study in modest efficiency, featuring the kind of sustainability that doesn't call any attention to itself. The single-story, two-bedroom, one-bath house measures only about 900 square feet. On the north, east, and west sides, it turns a timbered facade with very few windows to the outside world. Those paneled surfaces are filled with energy-efficient cellulose insulation made mostly from newspapers.

The southern facade, in contrast, is made up entirely of alternating bands of triple-insulated glass and Power Glass. The roof of the house slopes up from north to south, allowing the southern facade to catch as much winter sun as possible. For Schwarz, the profile created by the slope suggests what he calls "a revival" of the Modernist credo "form follows function" in the service of environmentalism.

In his first two solar houses, Schwarz says he was preoccupied with pursuing "a gain strategy": that is, using Power Glass and other materials to create as much electricity from the sun as possible. But in doing so, he admits, he lost sight of the "loss strategy": keeping a tight lid on the amount of energy lost in the cold Swiss winters. In Ebnat-Kappel, he tried combining the two approaches, and the result is a zero-energy house—an airtight box that produces 100 percent of the electricity it needs for its operation. For Schwarz, the third time really has been the charm.



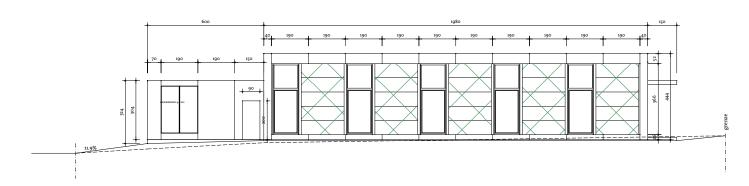
← The roof of the house slopes up, allowing the southern facade to be as tall as possible. Glass panels alternate with bands of Power Glass, a material Schwarz invented, to catch and store the winter sun.



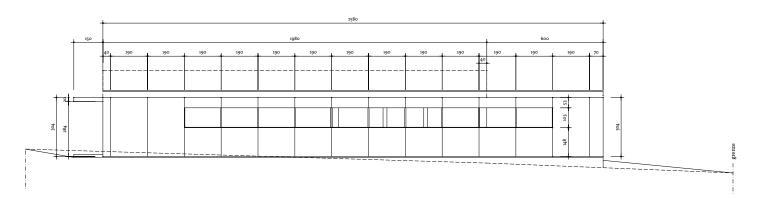
← The Power Glass panels appear greenish-blue when seen from the inside.

ightarrow The simple interior features unfinished plywood panels on the walls, ceilings, and floor.





South Elevation



North Elevation

SolarHaus III 99



GREAT (BAMBOO) WALL

Kengo Kuma & Associates

Kengo Kuma

Commune by the Great Wall, Shuiguan-Badaling, China YEAR 2002

Fifty-one-year-old Kengo Kuma, among the best-known Japanese architects of his generation, tends to use each of his residential commissions to explore a single building material. In a dense Tokyo neighborhood, for example, he designed the so-called Plastic House, in which nearly all the walls and floors (and even the screws) are made of a translucent, luminous plastic the color of green tea. Finished in 2002, it is a surprisingly beautiful piece of architecture—a meditation on the hidden aesthetic properties of a material rescued from the scrap heap of the design world.



← Kengo Kuma's bamboo house north of Beijing includes an openair tea house, which seems to float above a shallow reflecting pool. The space provides views of the surrounding hillside, on top of which the Great Wall itself stands.

In his design for a villa in a new development north of Beijing called the Commune by the Great Wall, Kuma used the same approach—and displayed the same knack for wringing beautiful forms from commonplace materials—in building a house that is as much an ode to bamboo as a house constructed from it. Bamboo is one of the most sustainable materials architects and builders have at their disposal, because it grows so quickly that its stocks can be replenished very efficiently. Commonly mistaken for a type of tree, bamboo is actually a grass, which helps explain the rate—among some varieties, several feet per day—at which it shoots upward.

The Commune by the Great Wall, planned by the ambitious Chinese husband-and-wife developers Pan Shiyi and Zhang Xin, features eleven private villas and a clubhouse, each designed by a leading Asian architect. Along with Kuma, the list includes Shigeru Ban from Japan, Gary Chang and Rocco Yim from Hong Kong, and several mainland Chinese architects. The development is located in the shadow of the Great Wall, about an hour's drive north of Beijing and only six miles from Badaling, the spot where most Western tourists visit the wall.

The developers hope to eventually sell the houses (or copies of them on a secondary site up the hill) to private owners. But at least in the first phase

of the development's existence, as a marketing vehicle, the villas are being rented out on a pernight basis to tourists and for corporate gatherings, forming the most exclusive—and probably among the most expensive—boutique hotel in Asia. The Great (Bamboo) Wall house, for example, rents for \$1,088 per night—a fee that includes the services of a private butler.

Kuma's design for the house borrows its low horizonal profile from the Great Wall itself. But while the Wall symbolizes permanence, solidity, and exclusion, Kuma's bamboo wall is meant to suggest the easy transfer of light and breezes from one side of the house to the other, as well as a certain lightweight, unfinished, and even fragile quality. Of bamboo, Kuma says he finds "charm in the material's weakness."


The heart of the plan is a delicate tea house that floats on a square pool just outside the living room and is surrounded by what Kuma calls a "scaffold" of bamboo that offers privacy as well as views of a mountainside that is dense and green even in winter.

The house is also designed to mimic the way the Great Wall, as Kuma puts it, "runs almost endlessly along the undulating ridge line without being isolated from the surrounding environment." Kuma wanted to keep the house long and low rather than have it stand out as an object, with a single story at grade above a basement level. That shape helps the house look smaller than it is.

The design probably doesn't qualify as the most modest project in Kuma's portfolio. Indeed, the Commune development has already drawn fire from critics who take issue with the way it cheekily uses icons of Chinese communism (beginning, of course, with the word "commune" itself, and continuing with the Maoist uniforms—all black with a red star pin—worn by the staff) as branding and marketing tools as it tries to sell luxury housing to the country's growing ranks of entrepreneurs.

Those criticisms notwithstanding, Kuma has done much here to dramatize the design possibilities of bamboo, just as he did with plastic in the Tokyo

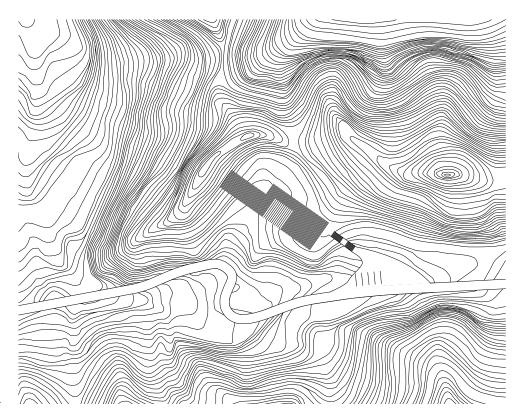
[↑] Of bamboo, the architect says he finds "charm in the material's weakness."






↑ The house, with its long, horizontal profile, is designed to mimic the Great Wall, which runs along the ridgeline above.

尽 Both inside and on exterior walkways, Kuma plays up the contrast between the polished marble flooring and the rough bamboo siding.



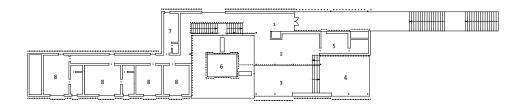
Site Plan



house. Who knew, after all, that bamboo could be sculptural, or cast such a variety of shadows, or add rhythm to a facade so effectively? If Kuma thus inspires other architects to trade mahogany or some other endangered hardwood for this most friendly of environmental materials—especially in China, where there is rising demand for American-style residential excess and no green design movement to speak of—his decision to accept the developers'

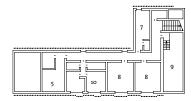
invitation to take part in this early stab at Chinese luxury housing will be fully justified.

Kuma has also shown how luxurious sustainability can appear if put in the right architectural hands. In the end, the house may wind up operating as a kind of architectural Trojan horse, helping to sneak green-design ideas behind the lines drawn by zealous developers.

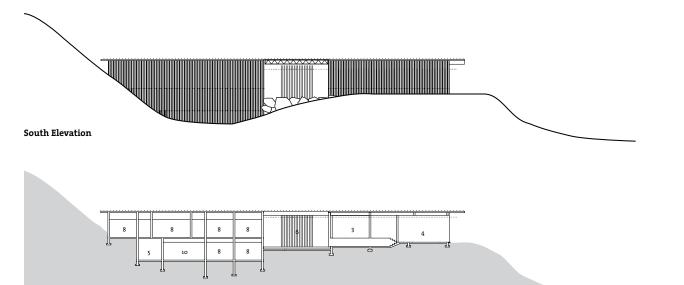


Main Floor Plan

- 1 Entry
- 2 Kitchen
- 3 Dining room
- 4 Living room
- 5 Storage
- 6 Lounge
- 7 Bathroom
- 8 Guest room
- 9 Machine room 10 Staff room



Ground Floor Plan



Section

104 Mountainside



 \uparrow The tall windows of the living room provide expansive views of the lush hillside nearby.



Werner Sobek Ingenieure

Werner Sobek

LOCATION

Stuttgart, Germany

2002

Werner Sobek's design philosophy is simple. "Architecture is environmental design. It therefore mirrors society, its behavior and ambitions," he says. The four-story residence Sobek designed for his family in 2002 is an elegant embodiment of that credo. The glass house is so efficient, it actually generates more energy than it uses. Its openplan interiors and its high-tech features — touch-screen temperature controls, computer-controlled heating system, voice-activated doors, and radar-controlled faucets—say a lot about social behavior in a technologically advanced society. Its sleek, impeccable design projects an aesthetic ambition rarely seen in sustainable buildings. But Sobek did not set out to create a high-tech wonder: "I was governed by the ideal of living in three-dimensional transparency so that I could always feel close to nature. The technology just helped me achieve that ideal."

> Sobek, who has a doctorate in structural engineering and is director of the Institute for Lightweight Structures and Conceptual Design at the University of Stuttgart, spent a year at Skidmore, Owings & Merrill in Chicago in 1982 on the first Fazlur Khan fellowship, which has been awarded twice since. His architecture remains firmly rooted in the ideals of modernism, and his firm, Werner Sobek Ingenieure, which has 110 people working in Stuttgart and three others in New York, has consulted on such large-scale projects as the Bangkok International Airport and the Sony Center in Berlin. His futuristic R128—so named after its street address, number 128 Römerstrasse—is a compendium of Sobek's ideas and research about sustainability, energy conservation, and recycling. With its allusions to Mies van der Rohe's Farnsworth House and Philip

Johnson's Glass House, it is clearly intended as the latest chapter in the history of transparent case study houses designed by modernist architects.

Perched on a steep hillside overlooking downtown Stuttgart, the crystal box of a house has a glass-skinned steel frame that was erected on site in a mere four days. The building reuses the cement foundation of the dilapidated 1923 house that once stood there. Designed to be installed and dismantled with minmal impact on the land, the modular structure arrived in just one truckload. Every part can be easily detached and recycled. The wooden floors, for example, are made of prefabricated panels that are suspended between the steel I-beams without screws or bolts. All pipes and communication lines are concealed in shallow troughs behind removable laminated metal covers positioned along the floors. Since the house contains no plaster walls, almost nothing would have to go to waste if the structure were ever demolished.

The steel framework that holds the house together weighs only 10 tons. It consists of twelve pillars reinforced with a network of horizontal and diagonal I-beams. Additional cantilevered steel elements and external staircases and walkways complete the house. Visitors enter through a steel footbridge on the fourth floor, which contains the living and dining areas. Bedrooms for Sobek and his wife and for their son as well as additional living, office, and service areas are located on the lower floors. All floors are completely open and flexible, with the exception of a two-story unit that houses the toilets and bathrooms.

The house brings together some of the most up-to-date energy management technologies available to home builders today. "My goal was to build a house that would be perfectly green, more ecologically advanced than anything to date: that was the challenge I set for myself," says Sobek. "I didn't want to create something that future generations would have to cope with, so I made sure everything is easily recyclable." The coated and triple-glazed 90-by-53-inch window

← Facing southwest on a steep hillside outside Stuttgart, Werner Sobek's R128 is an emmission-free house that requires no external energy input for heating or cooling.





panels—which have the insulating properties of 4 inches of rockwool and had never been used in residential construction before, according to Sobek — allow solar radiation to pass through the facade and into the house, where it is absorbed by water-cooled panels in the ceiling. A heat transformer conveys energy to an accumulator, which then releases it over the colder months through ceiling radiators. The triple glazing also makes sure the house doesn't overheat in the summer (there are no shades or curtains inside the home; privacy is provided by trees). Electricity is generated by forty-eight roof-mounted photovoltaic cells. In peak times the house draws energy from the public network, but on balance it actually adds energy to the municipal power grid. Because it is completely self-sustaining, the house produces no emissions of any kind.

Life in this radical glass box may not be for everybody. Convention clearly takes a back seat to purist design solutions, like the absence of door handles, switches, and closets. The architect and his family own only a few items of furniture, several pieces designed by Sobek himself. There is not much privacy or creature comfort in a house so directly exposed to nature. However, for enthusiasts of architectural minimalism and hightech sustainable solutions, R128 has few peers. It is a functioning laboratory for the home life of the future.

- N All of the electrical energy needed to power the house is supplied by forty-eight frameless solar panels embedded in the roof. The system uses the public grid as a zero-loss energy store, tapping in only when there's an energy shortfall.
- ← The triple-glazed panels of the facade contain a metal-coated plastic foil that deflects the long infrared rays that would pass through normal glass and overheat the space.

SOLAR PANELS
The electrical energy needed
to run the mechanical
ventilation system is
supplied by solar receptors
embedded in the roof.


SPLIT-SYSTEM OF AIR CONDITIONING Each floor has a separate temperature control, which allows the system to cool or heat only the space being used.

From the wood panel flooring and glass walls to the bolted steel skeleton, every component of the house was chosen for its capacity to be recycled.

With three layers of glass containing a film of metal-coated plastic foil in the air space between the outer and central panes, as well as inert gas between each layer, the windows have an extremely low heat transmission value.

NATURAL LIGHT of Floor-to-ceiling windows eliminate the need for artificial light during the day.

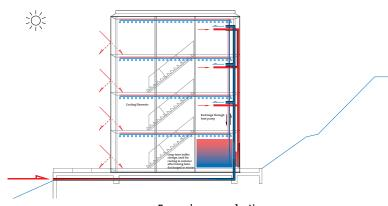




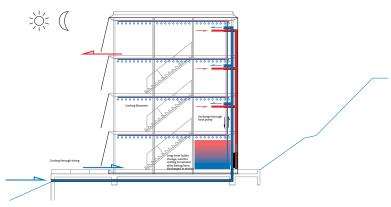
- ← The floors consist of prefabricated, plastic-covered wood panels that are less than 2.5 inches thick and rest on beams without screws or bolts.
- ← Aluminium panels clipped to ceilings incorporate an accoustically absorbent surface as well as the lighting system and water-filled pipe coils for heating.
- → Energy studies for summer daytime, summer nightime, and winter show the changes in both incoming and outbound air temperatures.

- ← The four-story staircase and large openings in the floorplates create a feeling of continuous vertical space. The absence of internal partitions extends the space horizontally.
- ← Bathrooms are the only enclosed spaces in the house. Opening and closing their opaque doors requires swiping a hand in front of an infrared sensor.

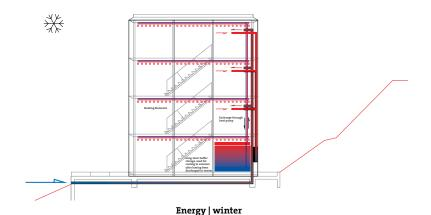
- ← All pipes and cables for electricity, water, and communication systems are run in aluminium ducts along the inside of the facade.
- ← The exposed internal duct system allows for maximum flexibilty. A free-standing bathtub, for example, may be "plugged in" to the water line at any point simply by opening the appropriate duct.



Energy | summer daytime



Energy | summer nighttime



R128

While few of us make a living from

the sea or a river these days, more and more people are moving to the water's edge. Communities small and large are dismantling ports, repurposing docks, and greening embankments for the benefit of their citizens and businesses. The recent evolution of cities like Barcelona, London, and New York has been closely tied to the renaissance of their once-decrepit waterfronts, with the rehabilitation or addition of residential units there among the most prominent improvements.

Throughout history, however, most waterfront homes have been built as places of escape from the city. From secluded cabins to modern beach houses to lakefront retreats, such homes are usually designed to maximize a sense of connection to nature and even to the elements; for this reason waterside living has long been synonymous with sensitivity to the natural environment's beauty—and its vulnerability.

It is no coincidence that some of the most notable experiments in rethinking the principles of residential development and community life have occurred in waterside locations, both because they are seen as isolated, even utopian sites and because they can be so fragile. Here as elsewhere, green design goes hand in hand with progressive approaches to land use and urban planning. Amsterdam's Eastern Harbour Docklands development, with its eight thousand row houses standing on reclaimed docks, and the paradigmatic New Urbanist town of Seaside, Florida, are good examples.

Among the most architecturally celebrated planned waterside communities is Nothern California's Sea Ranch. For over three decades, it has stood on the Pacific Coast as a touchstone for designers seeking a better balance between the needs of individual families and those of the natural environment. Early on, houses at Sea Ranch were built in clusters to enhance energy efficiency. The Condominium

One development was built of weathered wood by the firm of Moore Lyndon Turnbull Whitaker and designed to "capture the sun and shield the wind." In what amounted to a radical idea at the time, large portions of the windy bluffs were left free of development so that views of the sea and the coastal meadows could be shared by the entire community. Such macro-planning choices are just as green as the decision to add solar panels to one's roof.

Whether they are designed for relaxation or year-round living, waterfront properties are commonly exposed to extreme heat, wind, sunshine, salt, water damage, and sudden climate change. On small islands or remote lakes, waterside homes can lack access to gas, electricity, waste disposal, and even potable water. Green houses in these locations combine the necessary responses to such site conditions with technologies that maximize energy efficiency and minimize the house's impact on its surroundings. And green builders know that preserving the land on which the house sits is the key factor in protecting the water itself.

Waterside homes can exploit the advantages of their location by making use of solar or wind power, by siphoning breezes that blow across the top of a pond or lake and using them for natural ventilation, and by employing locally available, often inexpensive building materials, from beach pebbles to bamboo husks. At the same time, waterside homes have a special responsibility to preserve the natural resources of both the land and the water. Protection goes both ways—safeguarding the house from nature, and nature from the house.

The greatest damage to waterside locations stems from large-scale collective development rather than the choices made by an individual homeowner or architect. Still, overcrowding and seaside destruction happen one house at a time, and there is plenty each architect can do both to conserve the landscape and to set a standard for others to follow.

Fears about the demise of the seashore as a result of encroaching urban development have been with us for generations, and they are not likely to fade anytime soon. "We shall have before long to change our ideas about the seaside. It is losing its old glamour through being brought so near to the town," complained Ella Carter in her 1937 book *Seaside Houses and Bungalows*. With current advances in green design, our ideas about the waterside are changing once again.

Waterside 113



HOWARD HOUSE

Brian MacKay-Lyons Architects

Brian MacKay-Lyons

West Pennant. Nova Scotia. Canada

YEAR 1999

In the small, craggy fishing villages along Nova Scotia's remote southeastern coast, local fishermen have been recycling for years. Transforming old cargo containers into boatsheds, they've created a landscape of weathered metal boxes that plainly reflects both the ruggedness and modesty of their tradition. On the edge of one such village, wedged in among the boulders of a hook-shaped peninsula that reaches into the sea, stands Brian MacKay-Lyons's Howard House.

Long and lean and clad in corrugated metal, the 110-by-12-foot, three-bedroom, single-family residence is so well camouflaged that for several years the local governing council actually thought it was just another container-cum-boatshed and taxed it accordingly. For MacKay-Lyons, a Nova Scotia native who has based his practice on what he calls "an architecture rooted in place," that miscalculation was proof of the design's success. "I think of the building as being a kind of didactic instrument that's meant to explain the cultural landscape, to enhance the sense of the place. I think of it as cultural sustainability," he says.

The Howards are an academic couple—he's an art historian, she's a librarian, and both are passionate about architecture—who decided to relocate from British Columbia to Nova Scotia with their two small children. For them, MacKay-Lyons was an obvious choice. His site-specific architectural investigations appealed to their interest in the conceptual connections between art and architecture. In early discussions, client and architect began formulating the project in terms of land art—a concept that for both parties has as much to do with artistic expression as it does with respect for the land.

Sited on a north-south axis at the western edge of a 4-acre parcel, the house incorporates a host of low-impact strategies—including passive solar collection, passive venting, thermal massing, and infloor radiant heating—that make it not only appear to fit into the landscape but ensure its welcome

there. In addition, MacKay-Lyons chose materials that were locally available and forms that respond to the site's complex microclimate. The lack of overhangs, for example, reflects the area's constantly fluctuating temperatures. "With a regular if unpredictable freeze-thaw cycle, thanks to the warm gulf-stream air that runs through here, overhangs create leaks," he explains. "The frequent freezing and then expanding and then thawing action will wreak havoc on materials and joints."

For each of its three ocean exposures, MacKay-Lyons devised different structural and fenestration strategies. The lengthy west side, which parallels the open ocean, is defended against the prevailing winds with a concrete casement. Jutting squarely out of the house's narrow profile, it functions like a jetty or "shoulder against the wind," as MacKay-Lyons describes it. Underneath, sturdy steel trusses help the rest of the house manage the wind load. On the east side, which overlooks a glaciated landscape of shallow rocky pools, a wide swath of corrugated Galvalume is punctuated by an assortment of windows, each sized differently to frame a particular view. Facing south, where the peninsula forms a quiet bay and a beach that has become the children's playground, MacKay-Lyons placed double-height steel-frame windows for maximum solar gain. A set of sliding glass doors opens to a narrow balcony extending the house out toward the water, which is a mere 3 feet away.

The wood-frame building's monolithic pitched roof climbs to the south, toward the water.

Below, one continuous, unobstructed living space progresses from garage (separated from the house by a covered breezeway and two massive barnstyle rolling doors), to entry court, to kitchen and living room, and then out to the cantilevered deck. On the ground floor, three bedrooms are lined up along a corridor. Upstairs, a mezzanine loft provides a secluded space for the master bedroom and a study. "Part of the idea was taking a thin tube and domesticating it," MacKay-Lyons explains.

The other part was finding an economical means of building. With a budget of less than \$200,000

← The western, ocean-facing facade of Brian McKay-Lyon's Howard House is protected against Nova Scotia's prevailing winds with a concrete casement. The southern end features a balcony that cantilevers out toward the water.



Canadian, each decision had to be about efficiency both in terms of materials and labor costs. MacKay-Lyons chose locally grown maple for the cabinetry, exposed polished concrete for the floors (even in the bedrooms, since the whole house has radiant heating), and de-laminated chip rock for the walls. The exposed ceiling reveals the structure's conventional light-timber platform framing. For MacKay-Lyons, the lack of expensive finishes and elaborate detailing did not detract from the design at all. In his view, the restrictive palette enabled

him to create a house much more in keeping with the Nova Scotia ethos. "In this place people shun ostentation. You would never want to call attention to yourself. Buildings are supposed to be frugal."

With what the architect describes as "zero detailing," the house has a clean, modern, minimal look. But this is not a heavy-handed or overwrought minimalism: "I like to draw a line between minimalism and plainness. Minimalism is a fancy term. Plainness is the term common folks use," he maintains.


MacKay-Lyons is keenly attuned to the use of language, both verbal and architectural. For him, making reference to the vernacular is about more than clever quotations. Using the materials and forms of local buildings is his way of staying in tune with the uniqueness of his native land and helping his buildings do the same. "The only source of real sustainable building is the vernacular," he says. "The vernacular is what you build when you can't afford to get it wrong environmentally."

← The narrow, boxy silhouette of the Howard House was designed to resemble the local boat sheds Nova Scotia fishermen have been building in the area for decades.





Howard House




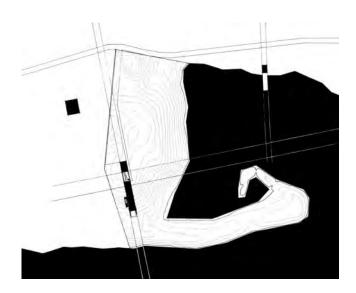


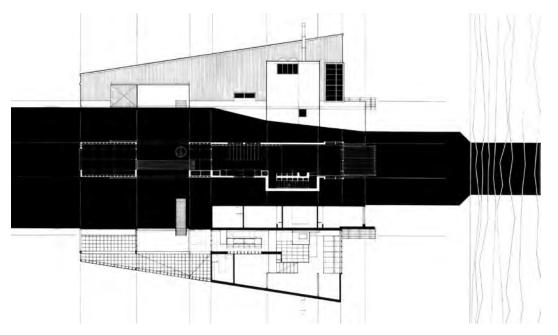




- ←← The breezeway is clad in unfinished plywood and paved with gravel.
- ← The mezzanine office space has de-laminicated chip rock walls and cabinets made of locally grown maple.
- ∠∠ The living room features pigment-free concrete floors and maple cabinets.
- ∠ The staircase is made of inexpensive annodized aluminum treds.







Site Plan

Combined Elevation, Plan, and Section

Howard House



WART RESIDENCE

Cocks Carmichael

Peter Carmichael

Melbourne. Australia

2004

For years, Melbourne resident Ricci Swart monitored the realestate listings for properties on Beaconsfield Parade. The two-mile stretch of stately old townhouses facing Port Phillip Bay held the promise of satisfying her childhood dream of living by the water. By the time her own kids had grown up, Swart, a multimedia producer, was ready for a change. So when she saw a for-sale sign on the very block she had coveted, she made her move. The fact that the property was a complete eyesore—the old Edwardian had been brutalized by an insensitive renovation decades earlier—only increased her enthusiasm, since it meant she could start from scratch.



- ← Facing Melbourne's Port Philip Bay and a busy motorway, the Swart Residence is designed to accentuate views of the water while minimizing traffic noise and pollution on the interior.
- ↑ Photovoltaic cells and solar hot water panels on the roof capture enough energy to make the house self-sufficient much of the year. An inverter ensures that excess electrical energy can be returned to the electrical supply authority.

Swart knew she wanted to build a sustainable house, but the 30-foot-wide lot, hemmed in on both sides by frilly, nineteenth-century terrace houses and subject to tight local building codes, presented a host of design constraints. Peter Carmichael, a principal of the Melbourne-based architectural firm Cocks Carmichael, has been experimenting with sustainable technologies in his neo-modernist projects since the 1970s. But he is also well versed in the complexities of building in historic districts. After seeing his bold yet respectful renovation of a nearby Victorian, Swart gave him the commission. Her brief was tri-fold: she wanted a contemporary house that nevertheless respected its traditional neighbors, a configuration of rooms that didn't waste any space, and materials and systems that required little or no maintenance.

The three-story concrete-and-glass residence is a house at the beach, not a beach house. With a spare, lofty aesthetic and two separate apartments—a skylit upper duplex with two bedrooms and a study for Swart, plus a two-bedroom ground-floor apartment that can be rented or lent to guests—it belongs as much to the city as to the seaside.

Carmichael used both passive and active solar strategies and materials that were either locally available, renewably harvested, or durable enough to withstand the effects of evaporating salt water and exhaust spewed by the passing traffic. He also paid particular attention to context. "We picked up the rhythm of the adjacent row; for example, the columns are at the same spacing as those of the houses on either side, and the arch form that sits next to the big front door is a direct reference to the neo-Italianate neighbors," he says. The freestanding frontispiece has several practical functions: in addition to framing the bay, it absorbs vibrations from the passing traffic, buffers the interior from exterior noise and gusty winds, and blocks out the burning rays of the late afternoon summer sun. Its gentle curve is angled to align the house with its two neighbors, each of which has a different setback.

Carmichael also drew inspiration from the characteristics of the site. The combination of beach, boardwalk, and oceanside motorway skirting a row of gracious homes reminded him of the Mediterranean towns along the French Riviera where Henri Matisse had painted. And the graceful, curving motifs found in The Dance and other Matisse works are echoed in the geometry of the Swart house, making surprise appearances throughout the interior.

The proximity of beach and motorway guided most of the design decisions, from the addition of sealed front windows that fend off traffic noise and pollution to the glazed interior airshaft that slices through the center of the house, ventilating all three levels with fresh air drawn in from a height that limits the intake of vehicular exhaust. Carmichael's aim was to optimize air quality and views of the bay while minimizing energy use. Consequently, the roof is heavily insulated and the front wall is inset with half-inch-thick glass, primarily for acoustic reasons but also because its thermal transfer resistance is much better than that of thinner glass. To the rear, overhangs control the intense north sun, permitting penetration in winter but blocking the harsh rays of summer. Photovoltaic panels on the roof are connected to the electricity grid. When sunshine is abundant, they accumulate a surplus, which is credited back to the home for use in the gray winter months.







The north-facing rear terrace, which is protected by a deep overhang and stainless-steel louvres, extends the third-floor living space, offering sweeping views of the city beyond.

→ Made of poured concrete, the semi-detached, curving facade acts as a vibration sink as well as a sun visor to shade the living room from all but the low afternoon sun.



Waterside



Insulation and heat management are partly reliant on the site's preexisting characteristics—sharing side walls with the neighboring houses helps moderate temperatures—and partly through the deployment of high-tech devices. The house is wired to accommodate a fully integrated control network that enables lights, blinds, air-conditioning, security, and even landscape features to be programmed to respond to light conditions, temperature variations, occupancy circumstances, and security needs.

Rainwater collected from the roofs of both the main house and the detached garage is distributed to the back garden by an automated irrigation system. The front waterfall—a poetic form of noise reduction—runs on a separate system of recycled

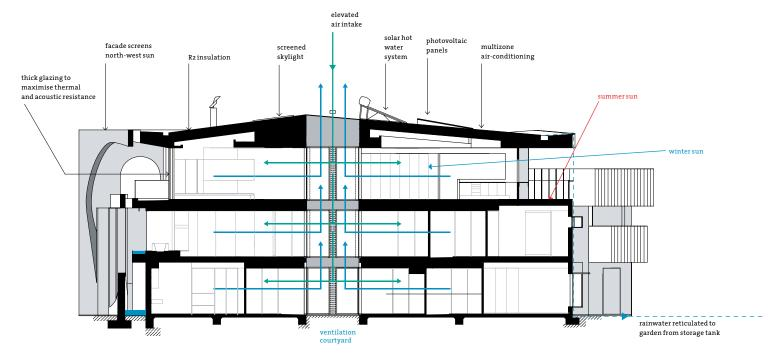
water. (On the advice of a hydraulics consultant, a planned gray-water system was ruled out due to the compact site area available and the likelihood of saturating and souring the soil.) Watering needs, however, are relatively minimal: rather than an incessantly thirsty lawn, Carmichael laid out a stone patio flanked by two small flowerbeds and a vegetable patch. The scheme appealed to Swart both environmentally and practically. "One of my primary requirements was that the house be easy to run, easy to take care of," she says. "I wanted to be able to walk out of the house, get on a plane, and stay away for three months without worrying about upkeep."

Other low-maintenance and energy-efficient solutions include low-voltage halogens with

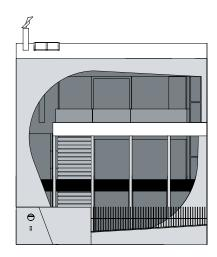
dimmer controls and high-efficiency fluorescent bulbs that reduce power demands. Solar hot water panels, which operate on a closed-circuit thermosiphon system with gas boosters, offer the most efficient format for Melbourne's temperate climate, according to Carmichael. And seven separate split-system air-conditioners allow for focused heating and cooling in designated areas of the house.

"Despite all the high-tech features, or perhaps as a result of them, I've become much more connected to the environment since living here," says Swart. "Since the house is constantly adjusting itself, it makes me conscious of subtle changes in the wind and the tides and the light. And I really like that. I really like the connection."

Swart Residence 126



Passive and Active Systems



South Elevation



North Elevation



CENTRAL AIRSHAFT
Cutting through all three
levels at the center of the
house, the airshaft is a sitespecific feature that improves
the internal air quality by
drawing fresh air from the
exterior above the traffic line.

PHOTOVOLTAIC CELLS
The solar collectors on the roof, which supply most of the house's electric power, are connected to the power grid with a 0.2KV inverter so that excess electrical energy can be returned to the electrical supply authority.

RAINWATER COLLECTION
Rain is collected from the
roofs of the main house and
the garage and distributed to
the garden by an automated
irrigation system.

AUTOMATED CLIMATE
CONTROLS
An integrated system
controls lights, blinds, airconditioning, and security,
and can be programmed
to respond to light and
temperature conditions
as well as patterns of
occupancy.

Swart Residence 19

While few of us make a living from

the sea or a river these days, more and more people are moving to the water's edge. Communities small and large are dismantling ports, repurposing docks, and greening embankments for the benefit of their citizens and businesses. The recent evolution of cities like Barcelona, London, and New York has been closely tied to the renaissance of their once-decrepit waterfronts, with the rehabilitation or addition of residential units there among the most prominent improvements.

Throughout history, however, most waterfront homes have been built as places of escape from the city. From secluded cabins to modern beach houses to lakefront retreats, such homes are usually designed to maximize a sense of connection to nature and even to the elements; for this reason waterside living has long been synonymous with sensitivity to the natural environment's beauty—and its vulnerability.

It is no coincidence that some of the most notable experiments in rethinking the principles of residential development and community life have occurred in waterside locations, both because they are seen as isolated, even utopian sites and because they can be so fragile. Here as elsewhere, green design goes hand in hand with progressive approaches to land use and urban planning. Amsterdam's Eastern Harbour Docklands development, with its eight thousand row houses standing on reclaimed docks, and the paradigmatic New Urbanist town of Seaside, Florida, are good examples.

Among the most architecturally celebrated planned waterside communities is Nothern California's Sea Ranch. For over three decades, it has stood on the Pacific Coast as a touchstone for designers seeking a better balance between the needs of individual families and those of the natural environment. Early on, houses at Sea Ranch were built in clusters to enhance energy efficiency. The Condominium

One development was built of weathered wood by the firm of Moore Lyndon Turnbull Whitaker and designed to "capture the sun and shield the wind." In what amounted to a radical idea at the time, large portions of the windy bluffs were left free of development so that views of the sea and the coastal meadows could be shared by the entire community. Such macro-planning choices are just as green as the decision to add solar panels to one's roof.


Whether they are designed for relaxation or year-round living, waterfront properties are commonly exposed to extreme heat, wind, sunshine, salt, water damage, and sudden climate change. On small islands or remote lakes, waterside homes can lack access to gas, electricity, waste disposal, and even potable water. Green houses in these locations combine the necessary responses to such site conditions with technologies that maximize energy efficiency and minimize the house's impact on its surroundings. And green builders know that preserving the land on which the house sits is the key factor in protecting the water itself.

Waterside homes can exploit the advantages of their location by making use of solar or wind power, by siphoning breezes that blow across the top of a pond or lake and using them for natural ventilation, and by employing locally available, often inexpensive building materials, from beach pebbles to bamboo husks. At the same time, waterside homes have a special responsibility to preserve the natural resources of both the land and the water. Protection goes both ways—safeguarding the house from nature, and nature from the house.

The greatest damage to waterside locations stems from large-scale collective development rather than the choices made by an individual homeowner or architect. Still, overcrowding and seaside destruction happen one house at a time, and there is plenty each architect can do both to conserve the landscape and to set a standard for others to follow.

Fears about the demise of the seashore as a result of encroaching urban development have been with us for generations, and they are not likely to fade anytime soon. "We shall have before long to change our ideas about the seaside. It is losing its old glamour through being brought so near to the town," complained Ella Carter in her 1937 book *Seaside Houses and Bungalows*. With current advances in green design, our ideas about the waterside are changing once again.

Waterside 113



LAKE WASHINGTON HOUSE

ARCHITECTURAL FIRM

Olson Sundberg Kundig Allen Architects

Jim Olson

Mercer Island. Washington

2004

"The main idea was to make beauty out of green techniques," says Jim Olson of the house he designed at the edge of Lake Washington on Mercer Island, a predominantly suburban community just east of Seattle. Olson, a principal in the Seattle firm Olson Sundberg Kundig Allen, is known for combining the clean lines of modernist design with a Pacific Northwest regionalism featuring wood, steel, and glass.

Though he has certainly designed his share of expansive single-family residences, Olson has also shown a continuing interest in modest design and environmental consciousness. His own family cabin in western Washington, for example, which he has slowly updated over the years, is a tiny exercise in architectural restraint and sits lightly on its thickly wooded site.

This Lake Washington house, finished in 2004, is bigger but in its own way no less concerned with sustainability. Olson arranged the design around a large curved wall, sheathed in recyclable Rheinzink panels, which is 50 feet long and 28 feet tall at its highest point. The centerpiece of the house's natural ventilation system, the wall acts as a chimney to funnel air up, down, or sideways, depending on the season, and follows a u-shaped path as it curves through the center of the residence. It is aligned to follow the path of the sun atop the house's lakefront site. In summer, it pulls lake breezes through the house at its lower level and pushes warmer air out the top. In cooler parts of the year, it bounces daylight back into the living and dining rooms. The skylight adjoining it heats air during the winter; that air is trapped by the chimney and then vented down to heat the rooms.


There are other sustainable features in the design, to be sure. Radiant heating warms the floors. Part of the roof is planted with sedum, a drought-tolerant plant that helps keep heat inside in winter and repel it in summer. The handsome siding is reclaimed redwood. Trickle vents bring in fresh air year-round,

and sun-control shades not only help define the clean, contemporary look of the lakefront facade but stop the sun's heat before it enters the house. Even in the summer, no air conditioning is required.

Outside, the noted landscape architect Kathryn Gustafson, who is based in Seattle and Paris, has continued the green theme. She designed a driveway with permeable paving and added shade trees to aid climate control for the house. She retained existing trees wherever possible and added mostly native, drought-tolerant plants, along with what she calls "limited, consolidated 'injections' of ornamental plantings requiring more water."

But for Olson, the curved wall, or chimney, stands as an icon for the entire project. "The chimney becomes a sculptural form expressing its function—turning function into art," he says. It forms the backdrop for a permanent installation by glass artist Ed Carpenter, which will refract sunlight entering the house and then project it into the interior of the curving wall. Olson calls the result a "light painting."

On a symbolic level, the wall represents a successful effort to marry organic and modernist forms. The rest of the house is largely rectilinear, heavy on horizontal lines and rooms arranged as a series of boxy, redwood-covered forms. But in the end, those right angles are forced—perhaps persuaded is a better word—to yield to the curve and tilt of the wall, and by extension to the natural world.



↑ The architects used a digital climate-modeling program to predict and control the effect of solar gain inside the house.

Covered by Rheinzink panels, the house's large curved wall looks purely sculptural but is in fact hightly practical; its rounded form catches breezes coming off the lake and directs them into the house, keeping the interior cool.




← The house is a collection of boxy, modernist rooms. The sedum on the roof helps repel heat in summer and retain it in winter.

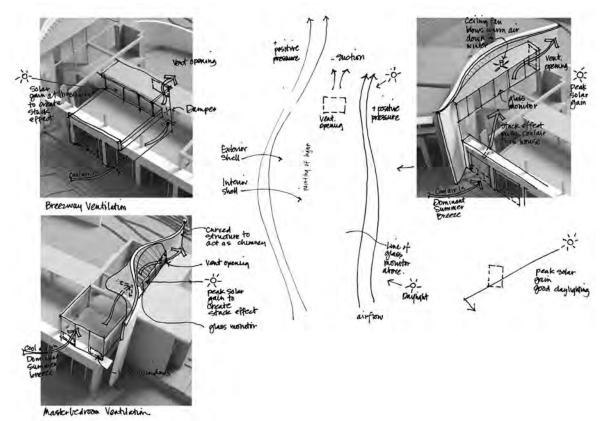


← The largely glazed lakefront facade provides the doubleheight living room and bedrooms with lake views. Aluminum sun shades on the windows deflect sunlight in summer. ightarrow | ightarrow Interior spaces gain drama from high ceilings. Views of the lake from the living room, and of trees from the library, are precisely framed.





→ Diagrams by Jim Olson illustrate the way the house is designed to direct breezes through the interior in summer, pushing warm air out the top of a natural chimney created by a υ-shaped wall. In winter, the wall directs sunlight inside, lessening the need for artificial light—not an insignificant detail in the rainy Pacific Northwest.





WALLA WOMBA GUEST HOUSE

architectural firm

1+2 Architecture

DESIGNERS

Cath Hall, Mike Verdouw, Fred Ward

Bruny Island, Tasmania, Australia

YEAR 2003

Reaching this vacation house on Bruny (one of the smaller of several islands that make up the Australian state of Tasmania) from Hobart, the state's capital, requires the following: first, drive about thirty minutes from Hobart to the coastal town of Kettering; then take the car ferry across the D'Entrecasteaux Channel to Bruny; finally, drive about one hour, much of it on unpaved road, to a remote part of the thin island that overlooks the water in three directions, including a dramatic vista through eucalyptus and slender casuarina trees back to the Tasmanian mainland.

It was in this remote setting that the Tasmanian firm 1+2 Architecture set out to create what Cath Hall, one of the firm's three principals, calls "a hidden retreat" and "an escape from the pressures of contemporary urban living." From the start, Hall says, the firm wanted the house "to slip quietly and with minimum impact into its delicate context."

To that end, practically every feature of its architecture has been selected with restraint—and with sustainability—in mind. To begin with, the architects (and a tight budget) convinced the clients to build a house much smaller than the one they originally envisioned (the total square footage is 2,150) and to keep it to a single story. The house sits on a raised steel frame that minimized the need for excavation and keeps natural drainage patterns intact. All waste is dealt with on site, and rainwater is collected for drinking and household use. The house is completely independent of local power, water, and sewer connections. Electricity is generated by photovoltaic panels on the roof, with backup provided by a gas generator.

Overall demand for power is kept low through a number of passive-solar strategies, including high-value insulation, double glazing, and siting of most sleeping areas on the cooler side of the lot. (In the southern hemisphere, that side faces south.) On the north side of the house, the large windows take full

advantage of the low-hanging winter sun. Indeed, the striking form of the house flows naturally from this passive-solar strategy: its two swooping roofs, one much taller than the other, rise as they extend north to allow for larger windows on that side of the property.

Under the lower roof, on the south side of the house, one pavilion holds three bedrooms and two bathrooms—what the architects call the "sleeping/private" spaces. Under the more dramatic, higher roof on the north side are the double-height "living/public" areas: a combined living room and kitchen, which opens onto a broad deck on the west and north sides of the house, and a large master bedroom. A hallway running along the house's precise east-west axis unites the two pavilions.

"The bushland experience is central to the design," says Fred Ward, another of the firm's principals. The temperate climate, generally with warm summers and mild (if wet) winters, means that sliding aluminum-framed glass doors in the living room and the master bedroom can be kept open for much of the year. That allows immediate access to the outdoors, where the clients have planted only native species.

From the inside looking out, the drama of the views is heightened by the use of an unassuming palette of materials in the main living and dining space: pale hardwood floors, neutral carpeting, and plasterboard painted off-white, along with joinery and contemporary furniture made from recycled Tasmanian timbers. The result is a space that draws one's attention immediately outward through the trees and bush to the water. A similar respect for the site led to choices of materials on the exterior facade, from oiled timber cladding to deep gray paint for the steel. The house sits in harmony with the remote setting without apologizing for its contemporary profile.

While the architects are happy to take credit for leading the client to accept a long list of green features, there was one battle they admit they lost. Originally, says third principal Mike Verdouw, the firm designed a walking route from a parking

← This weekend house by the Tasmanian firm 1+2 Architecture uses a raised steel frame to sit lightly on its thickly wooded site, which is dotted with eucalyptus and casuarina trees and overlooks the water in three directions. Lifting the house also helps keep natural drainage patterns intact.



← The way the house is aligned to take advantage of summer shade and winter sun can be easily discerned from its dramatically sweeping roof and deep overhangs.



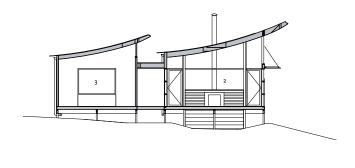
← Porches, a key amenity in Tasmania's mild climate, are directly accessible from the double-height living room. Thin steel columns and vertical members echo the site's slender eucalyptus trees.

area set roughly 100 yards from the house, so that the first-time visitor would follow a prescribed "sequence of arrival, entry, and discovery of the building" in the trees. But the clients balked, insisting that they be able to drive their cars right up to the edge of the house.

Even in remote Tasmania, apparently, and even when it comes to clients who are clearly committed to sustainability, the lesson is the same as it might be in Los Angeles or a suburb of Atlanta: don't mess with the driveway.

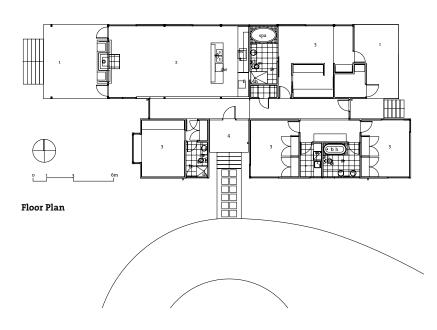


↑ The living room uses pale hardwood floors and neutral carpeting to draw the eye through the windows toward the view of trees and the water surrounding the island of Bruny.



Section

- 1 Outdoor living room
- 2 Living room
- 3 Sleeping room
- 4 Entry





MCKINLEY HOUSE

David Hertz Architects/Syndesis

David Hertz and Stacy Fong

Venice, California

2004

David Hertz calls it "McKinley 2.o."

The Southern California architect runs a firm called Syndesis that is well known for its sustainable design expertise and for developing a "green" concrete called Syndecrete. He first designed a 2,400-square-foot house for himself and his family in 1996 in Venice, California, which he dubbed the McKinley House after the street on which it sits, just a stone's throw from the Pacific Ocean. Since then, his family has expanded—he and his wife now have three children between the ages of eight and twelve—and after a while he decided maybe the house needed expanding too. Luckily enough, the property directly north of the existing house became available. Hertz bought it and found himself with a lot that had precisely doubled in size, from 40-by-90 feet to 80-by-90 feet.

← The pool house features doors of certified, sustainably harvested mahogany that slide on custom-designed tracks, allowing nearly the entire ground floor to be opened to the outdoors. Solar panels hidden on the roof heat the pool itself.

Hertz's original design for the house featured two separate volumes: one holding the main residence and the other, a ground-level garage below children's bedrooms, with the two boxes linked by a second-story bridge and passageway. In designing an addition, he decided to extend that theme of separate, smallish structures, each with its own use, and created two new buildings on the new lot. By pushing them to the periphery of the property, he opened up space in between for a semi-enclosed courtyard.

The result, which Hertz says was inspired by Indonesian architecture and is executed in a style that might be called Balinese Modern, with mahogany stairs and trellises, is a compound made up of four discrete two-story buildings linked by three enclosed bridges. All four structures face onto the courtyard, which now includes a thin lap pool with its own open-air shower. On the exterior the buildings feature rough, poured-in-place concrete walls. On the interior courtyard side, they are

covered with cast concrete that is smooth and polished enough to be nearly reflective.

One of the new buildings holds a play room on the ground floor and two bedrooms for the kids on the upper story; it is connected to the original children's bedroom above the garage by a glassenclosed breezeway, which means that a new "children's axis" now runs along the eastern edge of the property on the second story. The second new building holds a pool house with a studio above, which can also be used as a guest house for visitors or even, as Hertz puts it, "for a garage band once the kids get a little older." It is connected to the kids' building by a third bridge that echoes the bridge linking the two parts of the original house and includes a second-floor bathroom designed to glow, like a lantern floating above the ground, at night.

There was only one snag in the whole process, Hertz says. As an architect who thinks of himself as a staunch proponent of green design, the mere fact of adding that much space, however much his family needed it, nagged at him. "There's no getting around the fact," he says, "that on a purely ecological level 4,400 square feet is a lot of house by most of the world's standards."

His solution was to try to make it the greenest house of its size he'd ever seen. "I employ green techniques in all my work," he says, "but I've thought of my own house—both the original and now this addition—as a kind of case study, even a working laboratory, for me to live with environmental systems, materials, and methodologies."

An array of twenty solar panels on the roof generates about 70 percent of the house's energy needs. Other sections of the roof are given over to flat-plate collectors that provide hot water to the water heater, which then sends it into the concrete floors as part of a radiant heating system. Additional hot water is provided by vacuum tubing on the roof, which uses a parabolic collector to focus the sun's rays. All the wood used in the house has been sustainably harvested, and much









- $\ ^{f \setminus}$ The same wood makes up the slats that help shade the breezeway running along the length of the new wing.
- ← The ground floor reuses an existing foundation slab as a finish floor, negating the need for additional flooring.
- ← Natural light is abundant in the top floor of the pool house, which includes a "frameless" skylight above the stair and windows placed to maximize natural ventilation.



↑ The combined living-dining room is hidden from the street by a poured-in-place concrete slab, but light, air, and a sliver of palm-tree view are brought in by operable clerestory windows. of the concrete is Hertz's own Syndecrete, which contains about 41 percent recycled content and is twice as light, with twice the compressive strength, of normal concrete. The material acts inside the house as a kind of "solar sink" for passive solar energy transfer, storing up the sun's warmth during the day—thus keeping it from overheating the interior—and then slowly releasing that heat during the night.

Hertz hopes that by using Syndecrete in architecturally sophisticated projects like his own residence, he can help speed the adoption of recycled and environmentally friendly products to what he calls "a high-end, design-oriented market segment" that in the past has turned up its nose at green architecture.

He won't be hurt in that effort by the charisma of the house as a whole, which takes full advantage of the balmy coastal climate of Southern California. Wherever possible, Hertz's design blurs the

distinctions between inside and out. "I designed the house in the spirit of architects like Rudolf Schindler, trying to match that manner of living in the California climate, where the building just opens up to the outside," Hertz says. "Being in this climate zone near the ocean allows for a lot of these energy-efficient methodologies to be used."

Indeed, while Hertz says he was careful to keep the literal green-design elements hidden, that strong regional sense helped shape the architecture of the extension as well as the original house, with walkways and sliding doors designed to catch the ocean breezes and the ground-floor rooms flowing seamlessly into the courtyard.

"I always try to make the sustainable elements, even if they're ambitious, subservient to the aesthetic of the architecture," Hertz says. "But you could also say that the way this house responds to the climate became the progenitor of its form."

McKinley House



- ← The combined living-dining room includes a table made from Syndecrete, a "green" concrete designed by the architect.
- L'L' This detail of a poured-inplace concrete wall shows glass openings that have been cut into it.
- ✓ The master bedroom, which
 features radiant in-floor
 heating and exposed recycled
 ceiling timbers, opens onto a
 wraparound balcony.

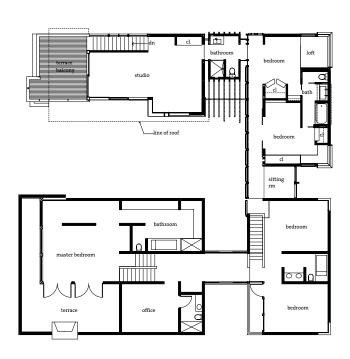






Exterior Perspective





First Floor Plan Second Floor Plan

McKinley House 139

With its often unbearable temperatures

and scarce amounts of natural water, the desert is one of the harshest environments on Earth. But it is also a place of refuge and solace—a sanctuary for people seeking rejuvenation, spiritual uplift, and relief from the crush of big cities. Recently, however, especially in the United States, large tracts of desert land have been metastasizing into suburbs, with homogenous subdivisions connected by six-lane highways.

Deserts cover one-fifth of the Earth's surface, including large swaths of a third of the world's countries, from China, South Asia, the Middle East, and much of Africa to portions of South America, Mexico, and the southwestern United States. They take the form of softly undulating sand dunes, immense arid plains of red clay, crusty salt basins, or rocky mountainous terrain. Where days are defined by punishing heat, temperatures can plummet by up to 70 degrees after the sun sets. Seemingly void, the desert is, in fact, full of life. A rare burst of rainfall can coax a carpet of wild flowers from the cracked dirt that will bloom, seed, and wither in the span of a few days.

Because so many people move to the desert to delight in its natural beauty and dry air, it has been the site of important experiments in sustainable architecture. Yet architecture has no choice but to bend to a climate so extreme, a fact that has given rise to a vernacular architecture based on passive-solar heating and cooling methods and ingenious solutions for ventilation and air-conditioning. The thick walls of an adobe house act as a sponge-like barrier against midday heat; then at night the warmth is released slowly from the walls—an extraordinarily effective means of managing indoor temperatures.

The first consideration in desert architecture is the quantity of space that needs to be kept cool enough for dwelling. Smaller is always better environmentally. But whatever the size, there is also the question of managing the challenges of

the intense sun. If a building is longer than it is wide and placed along the track of the sun, then one main wall is protected from direct sunlight. Many desert homes create a cool zone by following this simple rule. Shady interior courtyards, surrounded by the most important rooms of the house, are another tradition in arid settings. Similarly common is a u-shape design, open to the north (or south, depending on the hemisphere), which creates a courtyard in which to enjoy cool evening breezes.

The desert climate is defined not only by temperature fluctuations but by extreme aridity. Less than 10 inches of rainfall a year is typical. Extracting and storing water from deep wells or harvesting rainwater can be surprisingly difficult and expensive—falling rain, for example, must be saved and sealed before it evaporates. Water conservation and planned storage solutions are therefore essential to sustainable desert building. So-called "gray water" systems—which use the same water for more than one function, from washing dishes to landscape irrigation—can drastically reduce water use and consequently, costs. New technologies are becoming available for "cloud harvesting" and "fog catching": common in places like Chile, such systems convert atmospheric moisture into usable water.

Wind, dust, and sand storms are additional menaces. It's crucial to build houses strong enough to withstand them, but that effort is sometimes at odds with a light-on-the-land sustainable ethic. Although the desert does not offer a wide range of local construction materials, environmentally conscious builders try to avoid trucking in large quantities of timber and other materials from faraway sources. Indigenous materials like local stone are better suited to the desert climate, and they blend in better visually.

A host of other architectural solutions can increase the durability and reduce the environmental impact of a desert home: roof overhangs block the high summer sun while allowing in slanted winter rays; a variety of traditional and high-tech materials mimic the elaborately carved screens of South Asian and Middle Eastern houses; narrow windows allow in just enough sun while projecting beautiful streaks of light on the interior walls. The principles involved are rarely new, but they continue to make building in the desert not just possible but rewarding.

Desert 14



TUCSON MOUNTAIN HOUSE

Rick Joy Architects

Rick Joy

Tucson. Arizona

2001

The Tucson Mountain House sits in a secluded valley marked by unusually harsh meteorological extremes. Searing heat alternates with nighttime chills. Monsoon rains crawl up from the south. Thunderstorms appear out of nowhere, electrifying the scrub with lightning bolts. Traditionally, residents in the area have adjusted to the climate by building low-slung adobe dwellings with small windows and thick walls, and much of the area's new construction recalls this classic southwestern regional style. But the earth-colored paint and rounded corners typical of recent subdivisions can't substitute for an authentic vernacular.

Rick Joy, a National Design Award-winning practitioner of environmentally responsible architecture—or "architecture rooted in its place," as he describes it—has put a new spin on timehonored desert building methods. The Tucsonbased designer spent twelve years working as a musician and finish carpenter in Maine before enrolling in architecture school at the University of Arizona. After graduating in 1990, he worked for three years in Will Bruder's Phoenix studio before establishing his small, collaborative practice with a series of striated rammed-earth houses that pair ancient building techniques with modern lines and astonishing desert views. All of Joy's projects are driven by a careful consideration of solar orientation and resource conservation. Each one also reflects his profound respect for the landscape and poetic understanding of space. The Tucson Mountain House is a prime example of how the architect's characteristic blend of traditional building techniques, boldly modern shapes, and industrial materials harmonizes with the desert's colors, moods, and topography.


Secluded in the Sonora Desert outside of Tucson, the one-family house for a local couple is deliberately small—less than 2,000 square

feet—as if to announce that it cannot possibly compete with the vast mountains looming in the distance or the immense dome of the pitch-black night sky above. Its low profile makes the single-level home unobtrusive in the gently sloping landscape where sagebrush and cacti run rampant.

The house consists of a master bedroom and a guest room adjacent to a combined kitchendining-living room. On the north side, a large porch functions as an outdoor room. To the east, a stepped entryway leads down to the foyer. "One of my rules is no garages," Joy says, so the parking area is hidden behind the house and a simple path, aligned axially with the central spine of the house, paves the way to the front door. The compact arrangement has an angular, butterfly-shaped roof of corrugated steel. Its deep eaves shade expansive glass walls that face north and east, offering unobstructed views out to the desert without excessive solar gain. In the other directions, small, geometric cutouts frame the owners' favorite desert vistas. Throughout the house, windows positioned close to ground-level promote cross ventilation.

Ranging from deep rust to pale taupe (depending on the direction and angle of the sun), Joy's signature rammed-earth walls—a mixture of desert soil from the building site and 3-percent Portland cement—endow the Tucson Mountain House with the colors and textures of the surrounding landscape. Poured into wood casts and tamped down in layers, the compound appears striated when it hardens and is removed from the mold, as if eons of geological shifts had formed it. On the exterior, the rammed earth's rough, porous surface blends into the terrain. Inside, where a coating of sealer prevents it from dusting off, its coarseness makes an impressive contrast with the smooth polished concrete floors and minimalist built-in furnishings made of maple. Environmentally, these earthen walls—which run 2 feet thick and 16 feet high on the north and south sides of the house—make an ideal match for the desert by providing passive air-conditioning. Their mass easily absorbs daytime heat, when 100-degree

← Set in the Sonora Desert on a site far removed from the city, Rick Joy's Tucson Mountain House is designed to blend into the landscape, both aesthetically and environmentally.




← On the north side of the house, beneath one wing of the pitched roof, an expansive porch with fireplace, lounge, and views functions as an outdoor room.

temperatures are not uncommon, so that the interior remains cool. At night, when outside temperatures plummet, the walls gradually transfer the stored-up heat, warming the interior.

Like other desert dwellings built by Joy in recent years, the Tucson Mountain House is designed and constructed with a great deal of reverence for the fragile Sonoran ecosystem, a spare, forbidding environment that, on close inspection, brims with many varieties of flora and fauna. Humble yet visually confident, the house satisfies its owners' needs while intruding only minimally on its surroundings. "My version of environmentalism is about a deep level of respect for the landscape," says Joy. "That translates into how I build and what I build. The desert is always the first consideration."

→ The front door, a glass panel set between the stucture's two volumes, offers a first glimpse of the house's stunning desert views.





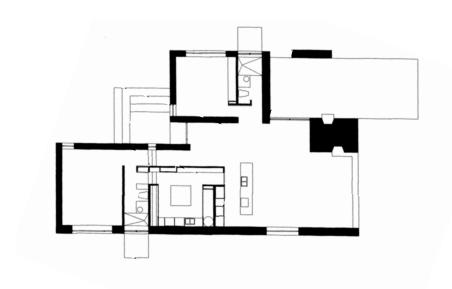


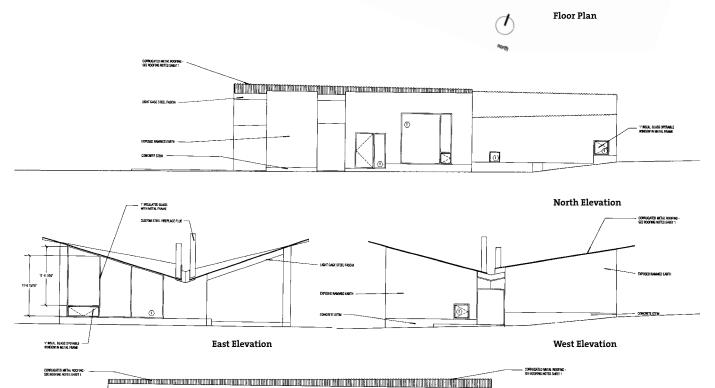




- ← A wall of east-facing glass panels in the living-dining area opens the house to the desert's rich flora and wildlife.
- \leftarrow In the bathroom, sliding glass doors and mirrored panels create the illusion of an outdoor shower.
- ∠∠ The striated rammed-earth walls supply structure as well as texture, inside and out.
- ∠ While the house has many large swaths of glass, only a few panels contain operable windows. All of these are strategically positioned to encourage cross ventilation.

1" INSULATED SLASS WITH METAL FRAME





South Elevation



GILES LOFT/STUDIO

Lake/Flato Architects

Ted Flato, Bob Harris, Heather DeGrella

San Antonio. Texas

YEAR 2001

No matter how energy-efficient a new structure may be, from the standpoint of ecological impact almost nothing beats a successful effort at saving a building from the wrecking ball. A renovated, low-slung 1920s industrial building in the edgy "Irish Flats" section of San Antonio became a case study in adaptive reuse after surviving a close call with a demolition crew not once, but twice.

Purchased in 1996 by Jill Giles, a local graphic artist, the abandoned warehouse was in the final stages of being converted into a live-work loft space by San Antonio-based Lake/Flato Architects when a welding spark set off a fire. The blaze obliterated most of the architects' renovation work as well as the original wood support structure and part of the roof. When the fire engines rolled out, not much was left other than a stark quadrangle of brick veneer and concrete walls.

Undeterred, Giles and project architect Bob Harris, a partner at Lake/Flato, together with principal-in-charge Ted Flato and Heather DeGrella, decided to make the most of an unexpected turn of events. After nearly a year of construction delays and fights with the insurance company, the design team went back to the drawing board and transformed the burned-out shell into an open-plan loft that puts few demands on the environment and the owner's pocketbook thanks to a spare aesthetic, the deft use of local materials, and a saw-tooth roof that floods the space with natural light.

Named Firm of the Year in 2004 by the American Institute of Architects, Lake/Flato established its practice building environmentally sensitive structures—mainly in rural Texas—that combine the pragmatic solutions of the vernacular with the honesty of modernism. Their sleek, no-nonsense residences and public buildings employ the visual palette of the Southwest without falling victim to frontier nostalgia.

"While writing my college thesis, which was about green design, I came to the conclusion that

sustainable building is not so much about what we build as where we build," says Harris. "This house is on the edge of downtown in what could be considered a marginalized area. Just by redoing one derelict space and putting a conscientious person in there, the whole area will begin to improve."

Occupied since 2002, the building is now a live-work space consisting of two large brick structures—each about 4,200 square feet—connected by a gated courtyard. Part of the property's initial appeal for Giles was the promise of eliminating her commute. The site offered plenty of room for both domestic and professional spaces—enough to keep them well separated—plus extra space to lease out for additional income.

In the residential building, a set of large, barnstyle rolling doors separates the bedroom and private quarters from the main living space. For the kitchen, Harris designed low-cost custom-made steel cabinets and concrete countertops. He fashioned the dining alcove from one of the only parts of the structure left intact after the fire—a steel box that once housed seismic instruments and other industrial machinery. Tucked into the loft's back corner, the box's warped and buckled walls had taken on a sinuous texture from the heat of the flames. By opening up the box to the main room, the design team created a riveting contrast between the rusted steel and the smooth finish of the surrounding plaster walls. The addition of an old window, salvaged from a warehouse in Austin, made a natural complement.

Between the domestic space and the office space, a courtyard, shielded from neighborhood activity by a 10-foot concrete wall, offers a placid urban retreat. With potted plants, an outdoor fireplace, and a lap pool (modeled on the pool in artist Donald Judd's minimalist compound in Marfa, Texas) the courtyard breathes life into the house and humanizes the industrial aesthetic.

The interior walls of the studio in the adjacent building are veneered in black chalkboard to provide a surface for notes and drawings for the benefit of Giles, her graphic design colleagues, and the staff of the film production company that leases part of

← In keeping with this building's industrial origins, Lake/Flato replaced the fire-damaged ceiling with a saw-tooth roof. From the north end facing south, there appears to be nothing but sky overhead.



↑ Black-painted concrete fiberboard (a sturdy blend of recycled paper, cement, and concrete) set into the original brick structure preserves the building's industrial character from the outside, while ensuring privacy and security for the owner on the inside.

150 Desert

the space. Within the open-plan arrangement, a mezzanine loft, accessed by a galvanized-steel staircase, allows for discrete work areas on two levels. The east building's pitched steel support structure, a kind of internal skeleton added after the fire, enables hot air to rise and dissipate. Highefficiency air-conditioning units are required only to regulate the temperature in the bottom half of the space.

Because of the massive saw-tooth roof (inspired, ironically, by an old Friedrich air conditioner factory nearby), Giles's living space receives abundant light. The north-facing clerestory windows in each pitched bay flood the space with a soft, filtered glow. From the south end facing north, the windows appear to form a contiguous opening to the sky. Additional light enters through glass doors that open onto the courtyard as well as through a band of windows coated with tiny ceramic beads that disfuse the light. Positioned high on the

northern and eastern walls, these narrow exposures offer light without sacrificing privacy. "You simply never need to turn on a light in there during the day, even when it's gray and rainy," Harris says. For a complex of this size, that means huge energy savings, since lights are the leading source of energy use in most homes.

For Harris, the house is a testament to Lake/Flato's particular brand of low-impact architecture—an approach to sustainable design that emphasizes low cost, low maintenance, and often seat-of-thepants solutions that save energy and construction costs by avoiding unnecessary waste and replication: "We're discovering that there's a divide between hardcore environmental technologists—people working toward LEED certifications and using high-tech materials and systems—and people doing smart, thoughtful, local design. The firm works on both fronts, but this house definitely falls into the latter category."

The warm, tobacco-colored patina of the floors makes his case. It was the result of rubbing the fire-damaged cement with old crank-case oil from a local lube shop, a technique that the team had discovered on another project because "it sounded like a good idea," Harris says. Finished with wax, the process is a resourceful alternative to toxic chemical concrete stains.

From the courtyard walls of unfinished concrete block, to the low-grade quarter-inch plywood walls, to the locally produced galvanized stair treads that cost about one dollar each, Lake/Flato's renovation focused on cleaning up and securing the building with the smallest amount of materials and finishes. "We wanted to leave it spare," Harris says. "That's another way to be more environmentally friendly—just put less stuff in it. Fewer elements translate into more flexibility. This building could be easily transformed again someday. That's the most efficient way to build."




→ The site plan illustrates the arrangement of home and work spaces in the two buildings as well as the courtyard and pool between them.



↑→ In the courtyard between the residential building and the office space, a sculptural lap pool helps to cool passing breezes and to offset the compound's urban austerity.





AIR-CONDITIONING
Because the peaked roof
allows hot air to rise,
less air conditioning is
needed and then, only on
the hottest days.

Covered with small ceramic dots that act like light-transmitting blinds, the windows and skylights reduce heat gain and glare while keeping the space bright.

PLASTER WALLS
With a high sand content,
the plaster walls act as
thermal collectors, aborbing
much of the heat so that the
air temperature stays cool.

SAW-TOOTH ROOF
The north-facing glass
panels flood the house with
light. Even on gray days,
artificial light is rarely
necessary.



LOLOMA 5 LOFTS

Will Bruder Architects

Will Bruder

Scottsdale, Arizona

YEAR 2004

The dry, hot city of Scottsdale, known for its false-fronted, Old-West architecture and as a home for spring-training baseball, is located just northeast of Phoenix in the urbanized Sonora Desert. The city didn't have any kind of municipal green-building program when Will Bruder, one of the Southwest's leading architects, began work on an extension to the Scottsdale Museum of Contemporary Art in the mid-1990s. His scheme for the museum, which turned an old arthouse movie theater into gallery space and draped its exterior in various kinds of galvanized steel, was eye-catching and popular when it opened in 1999, yes. But not green.

By the time another Scottsdale commission, this one residential, came Bruder's way a few years later, the city had put ambitious new sustainability guidelines into place. They call for projects that are small (less than 3,000 square feet for a singlefamily house, for example), careful to preserve water and other resources (no swimming pools or lawns), and that pay attention to passive-solar strategies (the longest axis of the project must be oriented to face within 20 degrees of due south, and low-emission windows are recommended). Points are also awarded for efficient insulation, non-toxic paints and finishes, and landscaping and driveways that mitigate impact on site topography, among other criteria. Buildings that meet the city's basic requirements receive an Entry Level green rating, while designs that meet more stringent ones are ranked at the Advanced Level.

The guidelines are not prescriptive: they don't require that every bit, or even a set percentage, of new construction in the city meet green benchmarks. But they allow sustainable developments to be put on an expedited approval track, with Advanced Level projects getting the most favorable treatment; they promote green architecture with a carrot instead of a stick. "So

you make your choice," Bruder explains. "You do something conventional and go through the old, slow process. Or you do something sustainable and move that much more quickly."

Bruder went for green and for speed. For a lot just four blocks away from the museum, on a street lined with palm trees and low-rise apartment buildings, Bruder and his colleagues at Will Bruder Architects produced a striking collection of five live-work lofts that combine attention to region and sustainability with stripped-down but forceful, even muscular, contemporary form. Each unit of the LoLoma 5 Lofts includes 1,550 square feet on three floors: commercial space on the ground floor topped by two-bedroom, two-story apartments. The building is located in the new Scottsdale Arts District and is within walking distance—at least on a relatively cool day, or in the morning or evening—not just of the museum but of other cultural facilities, restaurants, and mass transit stops. The building qualified for distinction at the Advanced Level of the city's green program.

The green elements begin just past the curb: what the architects call the "auto court" is lined with crushed compacted granite, with no concrete or asphalt. This pavement helps keep temperatures down on a surface that Bruder says "could have been a heat trap" and integrates the building with the surrounding landscape.

The western facade, facing the street, is relatively buttoned up, clad in Rheinzink panels and narrow-gauge windows that direct thin columns of evening light into the kitchens. Also visible from the street is the northern facade, which tells a more complicated story about sustainability in a region where the sun is something both to be treasured—it's the reason most people move to this part of the country, after all—and feared for the damage it can do.

The northern facade features the most glass. But because even December days can be hot here, and because spring and fall are often downright scorching, this side of the building also shows signs of an effort to protect residents from the sun. The

← The exterior of each unit in Will Bruder's LoLoma 5 building includes a balcony cantilevered from the facade to grab views of the desert from two directions. Perforated metal screens help control the level of sunlight inside.








↑↑ The western facade is faced in Rheinzink panels sliced through vertically with narrow windows.

- \uparrow The eastern facade has slightly wider windows.
- → Parking spaces at the base of the building are accessed via an auto court made with crushed granite instead of asphalt or cement—materials the architect says would have created a heat trap in the desert sun.

windows are substantially covered with perforated metal scrims, which are about 70 percent solid and 30 percent void. The scrims cover the upper half of the second-story windows and most of the windows on the third floor.

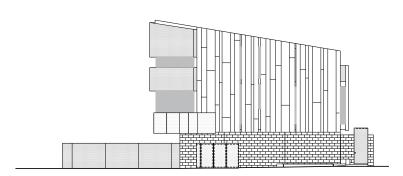
The views from inside through the scrims are more transparent than you would guess. And the design does offer plenty of opportunity for residents to step outside at times of the day—and of the year—when the sun is less than intense. Each unit includes a balcony on the second story, cantilevered out from the facade and twisted a bit to grab views to the north and west, where Camelback Mountain rises 900 feet above the desert floor. There is also a roof-top balcony for each loft on the southern side of the building, offering views of the city, the desert, and the Sandstone Papago Buttes, as well as a cool place to sleep on warm nights. "We wanted to recapture the whole spirit of sleeping porches," Bruder says, citing Rudolf Schindler's own 1922 house in Hollywood as an inspiration. The architect says that both balconies are designed to provide "outdoor living environments that accommodate the sun's path and this climate we're in."



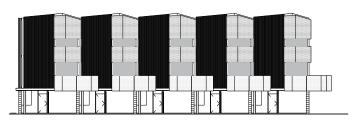
↑ The building includes a palette of materials inspired, Bruder says, by everything from the color of the desert floor to Frank Lloyd Wright's nearby Taliesen West.

Inside, the lofts are open and airy. Bruder estimates that the ventilation system will allow residents to use natural cooling for much of the year. Most residential buildings in the area close off to the elements rather than try to engage them, as Bruder's does. "I don't think most people here who live in row-house units like these are used to the ability to open and close the windows and bring ventilation all the way through the house," he says. He estimates that from the middle of September to the middle of May residents will be able to live essentially without air-conditioning, reducing to four the months of the year when they will have to rely heavily on artificial cooling.

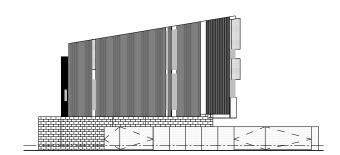
Despite their great views and striking architecture, the units in the LoLoma project are not extravagant. Bruder says he prefers working with tight spaces, where every square foot counts. He says the finished lofts "have a sailboat modesty to them—everything in its place—that breeds an attitude of efficiency."



West Elevation



North Elevation



East Elevation



South Elevation

LoLoma 5 Lofts





↑ The windows on the northern side of the building are partially enclosed inside perforated metal screens that help reduce glare and solar gain. Seen from inside, the screens maintain a surprising degree of transparency.







 $\ ^{\ }\ |\ ^{\ }$ Windows deliver thin columns of light into the kitchen and offer expansive views from the bedroom.

← Roof balconies are tucked away on the southern side of the building and can be used as sleeping porches.

LoLoma 5 Lofts 15

Between the Tropic of Cancer and the

Tropic of Capricorn lies a region where there are just two seasons and temperatures are persistently high. The oppressive heat and humidity give way to periods of epic rainfall and punishing storms—typhoons, cyclones, tornadoes—that can cause indiscriminate damage whenever and wherever they strike.

At other times, the tropics exude a tranquility that has no match elsewhere on the planet, offering a soft, sweet, and lush refuge of emerald forests and turquoise oceans that is aptly described as paradise. Almost 40 percent of the Earth's land surface falls between these two latitudes and about a third of the world's population lives there, often under chronic economic deprivation. Millions more arrive annually for short visits, spurred by an ever more ambitious and far-flung tourism industry.

"If there is one thing that characterizes life in the tropics, it is the ability to live in close contact with the exterior environment and enjoy the sensation of openness and closeness to nature this brings," writes Bruno Stagno in his book *An Architect in the Tropics*. The tropics demand adaptability from both inhabitants and the structures in which they live. Indigenous populations have been practicing green architecture for countless generations, harnessing trees for their cool shade or the sea breeze for its free and consistant ventilation—the central necessity of tropical architecture. Thatching and woven leaves serve as fans and as protection against rain. High-pitched roofs deflect the wind; jack roofs (elevated clerestory openings) enhance cross ventilation and allow heat to escape quickly. Heavy but flexible bamboo frames resist earthquakes and high winds. Terraces, canopies, blinds, covered verandas, and wide overhanging eaves block direct sunlight. Stilts and slatted floors protect against water damage and heat exposure. All these vernacular solutions reappear in the high-tech designs of contemporary green architects working in the tropics.

Environmentally conscious tropical architecture must also tackle logistical and technical problems that do not exist in the same combination elsewhere: from

bio-deterioration and excess rainwater, to pest and fungal infestation, to the limited availability of natural building materials. Planning for a fully integrated indoor-outdoor lifestyle is essential. Special consideration must be given to reducing glare and maximizing shade but also to protecting against hurricane winds, floods, landslides, earthquakes, and severe lightning.

Meteorologically, what distinguishes the tropics from other regions the most is humidity. Although it contributes to a vast and easily harnessed water supply, humidity gives rise to specific construction problems. Of particular concern is the accelerated rate at which organic materials decompose. Soil erosion creates special engineering challenges when it comes to designing foundations that will withstand severe weather. Humidity also makes it harder to balance structural stability with environmental sensitivity. To protect against virulent corrosion, for example, metal should be treated with rust-resistant agents, but such treatments are usually toxic and high in volatile organic compounds. The same is true for treatments commonly used on wood to protect against both weather and insect infestation, which can pose a serious threat to any tropical building.

In our era of rampant deforestation, when hundreds of acres of tropical rainforests are clear-cut every day, the use of sustainably harvested or fast-growth timber has never been more crucial. When the tropical canopy is destroyed, animal species that rely on trees for food and habitat suffer—and half of the globe's living species are said to be found only in tropical environments. By minimizing reliance on non-sustainable timber, architects can act responsibly in the face of these threats. Similar responses are required to counteract the alarming destruction of coral reefs, from the Florida Keys to Australia's Great Barrier Reef. Architects can help prevent further deterioration of reefs—which, like underwater rainforests, host a rich diversity of aquatic species—by limiting the use of toxic building materials and incorporating environmentally sound water and sewage treatment systems.

Though these are serious concerns for architecture in tropical regions, the beauty and serenity of tropical life can be preserved with careful long-range planning and construction. The vernacular architecture of the tropics has provided a wellspring of inspiration for contemporary green architects, who are now in the position to return the favor.

Tropics 161



CASUARINA BEACH HOUSE

Lahz Nimmo Architects

DESIGNERS

Annabel Lahz and Andrew Nimmo

Kingscliff, New South Wales, Australia

2001

The ultimate beach house: for some it's a tiny thatched hut with a hammock and a surfboard; for others it's a Gatsby-esque pile. For Annabel Lahz and Andrew Nimmo, it's a contemporary study in indoor/outdoor living that is built to be as comfortable for the local ecosystem as it is for its inhabitants.



↑ The compact, batteneddown facade of Lahz Nimmo's Casuarina Beach House forms a striking contrast to its expansive, lofty interior spaces, which open wide to the surrounding dunes.

← Slatted timber cladding and louvered windows help keep breezes flowing throughout the "sleeping box," one of two discrete structures that comprise the house.

Lahz Nimmo Architects, the partners' ten-yearold Sydney-based practice, was one of fourteen firms invited to participate in a competition to come up with the perfect spec home for a piece of ocean-front property on the Pacific near Kingscliff, in the blustery tropics of northern New South Wales. Organized by Australian developer Consolidated Properties, the "Ultimate Beach House" contest proved to be an efficient way for the company to both develop and promote its new project at Casaurina Beach. Lahz Nimmo's handsome, horizontally clad house was one of three winning designs and the first to be built on the site, a rejuvenated former sand mine. Self-sufficient and smartly stylish, it set the standard for quality design in the new development and served as a prototype for testing the marketability of "Sustainable House Packages" there. Consolidated's president Donald O'Roark, a "mad keen surfer," as Nimmo describes him, thought the project so successful, he bought the house himself.

Set back about 350 feet behind the dunes, amid the ubiquitous casuarina trees after which the beach was named, the house cuts a long, linear profile. Two rectangular volumes connected by a double-height breezeway comprise the interior space. The open-plan living pavilion on the east side of the site extends out toward the sand and sea with a retractable glass wall on one side and floor-to-ceiling windows on the other. Floating over the landscape on steel struts, it contains kitchen, dining, and lounge areas under a soaring, singlepitch roof. The two-story timber "sleeping box," which contains three bedrooms, three bathrooms, a garage, and a "rumpus room," is, by contrast, firmly anchored to the ground and more shielded

from the elements by a series of glass louvers and wood battens. The reason for separating the two structures has to do with "zoning," says Nimmo. "We were thinking about how beach holidays work, how there are always extra people around, and came up with this two-part structure as a way of allowing different groups and different activities to coexist happily."

In the spaces between and around the two buildings, the architects found room for a private garden courtyard, an extensive lawn, a covered veranda, a vast open-air deck, and a compact plunge pool. "The winds can be pretty full-on sometimes and they tend to change direction depending on the season," says Nimmo, so the different types and locations of outdoor spaces were designed to "ensure that at any time of the year or day, there will always be one perfect place to be comfortable outside the house."

Throughout the property, Lahz and Nimmo used materials that would stand up to the wind and salt without impinging on the environment. They chose blue gum, a native hardwood, salvaged from an old railway bridge, for the battens and cladding. It was more expensive than new timber, but "because builders tended to use mature trees back then, the color and grain are much more stable than what you can find now," Nimmo explains. The wood is treated only with oil, which preserves its rich color and protects against UV rays.

While they were conscious of minimizing the amount of metal in the house, since it has to be so heavily treated to avoid corrosion in the salty air, the architects did incorporate hot-dipped galvanized steel for the support trusses and aluminum for the window frames. Because heat loss is not a problem, thanks to the region's mild, tropical weather, they selected standard glass, but protected all exposures with shady overhangs or timber battens to reduce solar gain.

As a result of the wide array of ecologically sustainable design solutions incorporated into the plan, the house requires virtually no resources it cannot generate on its own. Photovoltaic panels





 $\uparrow \uparrow$ When the living room's wall-size door is retracted, the whole pavilion takes on the feel of one big veranda.

↑ The house's two discrete sections—living pavilion to the left, sleeping box to the right—are linked by a low-slung breezeway.

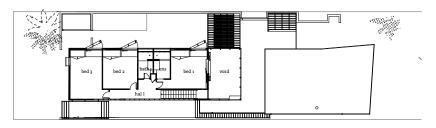




- ↑↑ The covered breezeway joining the two pavilions functions as a thermal chimney, coaxing hot air up and out while drawing in cool air from below.
- ↑ Open and covered decks, patios, and verandas fan out in every direction, allowing for outdoor activities regardless of wind direction or season.

on the roof produce electricity for the energyefficient appliances. When the house is at
maximum capacity, it may draw power from the
electrical grid, but at other times the cells generate
enough power to earn back credits from the local
utility. The extensive water-recycling program
includes a purifying system that transforms rain
into drinking water and waste water into irrigation
and flushing water. Sewage and storm water never
leave the site—they're treated in a series of gravellined cisterns—and no fresh water is imported.
(Municipal water is available, but only as a backup
in case of a drought.)

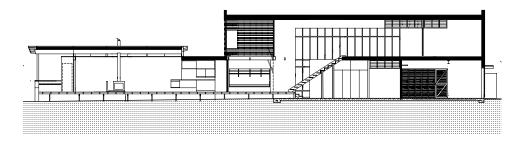
There is no air-conditioning system, either. The breezeway connecting the two parts of the house functions as a thermal chimney that draws in the cool ocean breezes at the bottom and expels hot air out the top. Shutters and louvers regulate the amount of light and air entering the building. When the sun is high, the shades can be positioned to deflect the harsh rays without blocking all of the light or air. "The first time I went for a visit after it was built, it was a stinking hot day," Nimmo remembers, "but when I walked inside, it was beautifully cool, yet flooded with light. That's the best thing about this house—it breathes."



Second Floor Plan



First Floor Plan



Section



RECLAIMED WOOD
CLADDING
All exterior timber of

All exterior timber cladding and battens are of blue gum, a hardwood native to the area that the architects salvaged from an old railway bridge. The hoop-pine plywood ceiling panels were sourced from plantation timbers.

Despite the tropical conditions, the house contains no mechanized air-conditioning aside from ceiling fans. Slatted panels above doorways allow for cross ventilation at night.

FOUNDATION-LESS
STRUCTURE
Elevated on treated steel
struts (not shown), the
house hovers over the
landscape instead of being
set into the earth. This
arrangement not only
minimizes the environmental
impact, it also allows cool
air to circulate up from
underneath.

ON-SITE WATER
PURIFICATION
A series of cisterns converts
rain into drinking water and
treats waste water for use
in irrigation and flushing so
that neither storm water nor
sewage ever leaves the site.



TAYLOR HOUSE

ARCHITECTURAL FIRM

Frank Harmon and Associates

Frank Harmon

Scotland Cav. Bahamas

YEAR 2001

From a distance, it looks like a cartoon: a crisp, boxy beach house with distinct echoes of Bauhaus modernism that's gone on a madcap spree—its windows are flapping, its doors are flailing, its decks are spread akimbo, and its pyramid-shaped roof appears to have popped up into the air, done a somersault, and landed back on the house with its pointy end facing down.

When the late industrial designer Jim Taylor began to think about a vacation house for himself and his wife, Janice, in the lush Bahaman hideaway of Scotland Cay, he knew it wouldn't be a typical home. The inventor of the first bar-code reading machine, Taylor was an innovator who always searched for unorthodox solutions to whatever puzzle he was working on (an earlier home of his, in Raleigh, North Carolina, featured rooms on air cushions that could be moved around freely). The remote spot he picked for the couple's new seaside house certainly offered challenges that would have been a deterrent to some homebuilders: though postcard-perfect from a photographer's vantage point, the Abaco Islands are full of tropical dangers, from blistering sun and swarms of scorpions to category-five hurricanes that emerge from out of nowhere and rip out whole clusters of mahogany trees.

To cope with these and other local problems, including the absence of fresh water, the Taylors turned to Frank Harmon, a Raleigh-based architect. Some of the design decisions seemed obvious. The house would have to be relatively tall, for example, not only for the views but so that the living quarters could rise above the mosquito line. Natural ventilation would have to suffice for air-conditioning. Other complexities called for more ingenuity. The biggest problem was the lack of fresh water on the island, which meant that rainwater would have to be collected for drinking, cooking, washing, and bathing.

Harmon's masterstroke—an inverted "umbrella" roof clad with marine plywood and native pine


on its underside—solved several design problems at once, while adding a signature architectural element to the house. The 6-inch steel pipe in the bottom of the funnel-like roof directs harvested rainwater through the house and down into an 8,000-gallon cistern at ground level. It provides plenty of water for all the household needs plus extra stores for emergencies. Meanwhile, the sprawling eaves offer welcome shade and circulate cool ocean breezes in the third-floor open-plan living-dining room and kitchen, which offers majestic views of the turquoise ocean and a sense of living directly under the sky. "The constant flow of fresh air makes this a very healthy home," says Harmon. "And, to me, that's the number one goal. Why else would you make a green house?"

The upside-down roof is both visually striking and functionally important. But it took Harmon some time to figure out how to keep it from flying off if hit with one of the area's frequent tropical storms, which often come with wind speeds of up to 100 miles per hour. Following the lead of structural engineer Greg Sullivan, Harmon tethered the roof's steel skeleton to four concrete columns that are connected directly to the foundation.

Additional logistical issues had to be overcome in the process of construction. The crew, working without a crane, would have to do all the heavy lifting by hand. Non-indigenous materials could play only a minimal role, since everything had to be shipped in on boats. In fact, the steel beams accounted for the only building material that did not come from within a 20-mile radius. The exterior is composed of readily available reinforced concrete blocks, wood, and stucco. On the interior, Harmon utilized one of the island's most abundant resources: coral. Both the interior and exterior floors, as well as the kitchen counters, are made from slabs of a soft, pink limestone-like coral that was excavated from the foundation hole and is naturally embedded with tiny ancient sea shells.

Much of the effort during both the design and construction phases went into creating a system of shutters, flaps, and rolling doors that can be

← To protect against the ferocious winds and epic rains that regularly hit the Bahamas, architect Frank Harmon designed a series of doors and hatches for the Taylor house that can be battened down as soon as the clouds roll in. When the skies are clear, the open flaps function as a low-tech ventilation system that keeps the whole house full of cool off-shore breezes.





- ← To reduce exposure to insects, one of the island's main hazards, Harmon elevated the main living space and cleared the brush around the base of the house.
- → Like nearly all the materials used in the house, the wood cladding on the underside of the roof's wide eaves was harvested locally.

↑ Pitched downward beneath a flat topline, the angled roof is designed to collect rainwater and then funnel it down to an 8,000gallon cistern.


battened down to brace the house against gale-force winds. In good weather, the sliding panels and flipup shutters, which are reinforced with stainless steel and Plexiglas and painted in Caribbean shades of light blue and pastel yellow, open out in every direction, lending the house an air of whimsy. But when storms approach, the house goes into lockdown mode. Thanks to this sturdy system of panels, the Taylor house survived Hurricane Floyd, which devastated many nearby homes and left the normally emerald-green island a pale shade of brown—even the grass had been ripped out of the earth.

Perched on a coral ridge 30 feet high and about 200 feet from the shore break, the beach house follows many of the key principles of sustainable design—adapting to the local climate, making use

of naturally available resources, deploying low-impact air-conditioning technologies, and minimizing long-haul transportation and disruption to the native landscape. "We were very careful not to disturb anything during construction," says Harmon. But he does admit to cutting down poisonwood trees (because they are toxic) and to replacing the brush right around the house with a sort of white sand moat (because it's a good method of deterring bugs and scorpions)—two harmless ways of ensuring a friendly environment for the house's inhabitants.

Harmon tried to make the house as selfsufficient as possible. Its two bedrooms are on the middle, or "tree-top," level, as Harmon calls it, where the stair landing leads onto a 48-foot-long deck facing due west out over the Sea of Abaco.

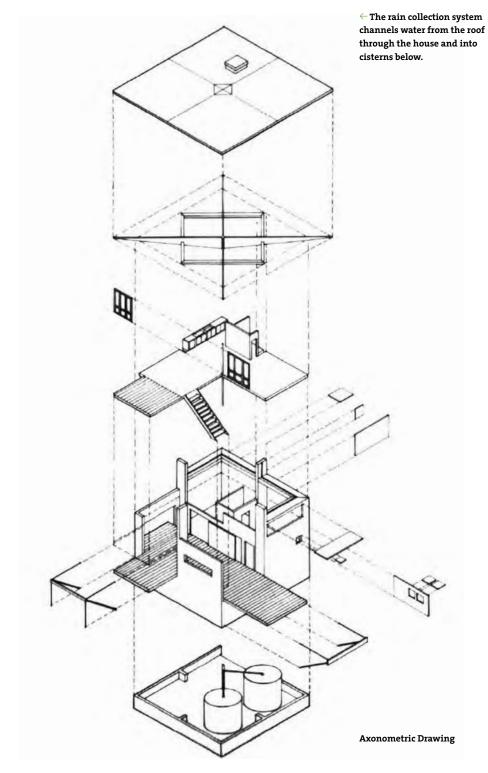
From the cantilevered balcony outside the master bedroom, Janice Taylor can reach out and pick a papaya right off the tree. Other tropical edibles grown on the half-acre property include coconuts, key limes, grapefruits, and oranges. On the ground level, which is accessed via a winding, orchid-lined footpath, a large, bunker-like workshop accounts for the remainder of the house's 3,000-square-foot living quarters (only 1,500 of which are indoors). "The first rule of the Bahamas is that everything breaks, so each house has to have a workshop," says Harmon. "It's a place where people become really resourceful. There are no shops, no doctors, no organized entertainments whatsoever. It may look like paradise, but it's real. That's why the Taylors chose it. They wanted to live in the environment; they weren't looking for Disneyland."

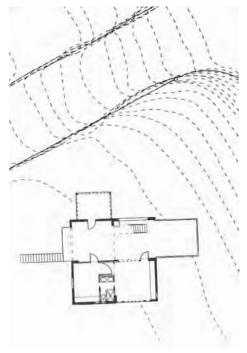




 \uparrow With only 1,500 square feet of interior space, much of the living at the Taylor house happens outdoors, where another 1,500 square feet

of deck space, including this covered terrace off the kitchen, provides room for eating, lounging, and admiring the view of the Abaco Sea.





Site Plan

Taylor House 17



CASA DE CARMEN

Leddy Maytum Stacy Architects

DESIGNERS

Marsha Maytum and Roberto Sheinberg

Baja California Sur. Mexico

YEAR 2001

Though geographically tropical, Baja California Sur—the southern portion of Mexico's thousand-mile-long peninsula stretching between the Pacific Ocean and the Sea of Cortez—is technically part of the Sonora Desert. Its arid climate and parched terrain appeared like something of an oasis to Carmen Gutierrez and Rodney Bradley, a retired couple from Anchorage. After years of freezing Alaskan winters, Baja's warm Pacific waters and golden, sandy bluffs were just what they had been looking for. So when they spotted a "Land for Sale" sign while cruising off the region's west coast, they didn't hesitate to commit.

Part of a new development in an unpopulated area, their lot—a 70-by-250-foot-long swath atop a 20-foot-high bluff facing the Pacific—is twenty minutes from the nearest town. While the property's splendid isolation appealed to the couple as a perfect antidote to their life up north, its consequent lack of utilities—water is available via an aquifer, but there is no infrastructure for gas, oil, or electricity—presented a host of challenges when it came time to build a house.

Gutierrez and Bradley knew Marsha Maytum, a principal of Leddy Maytum Stacy Architects in San Francisco (formerly Tanner Leddy Maytum Stacy), would be up for the job. Maytum was Gutierrez's college roommate and had been a friend ever since. A member of the Green Building Council and of the International Green Building Challenge's U.S. team, Maytum built a practice designing residential and commercial structures—including San Francisco's Thoreau Center for Sustainability—that combine "modern, rational, economic, and sustainable solutions." as she has described them.

Working with project architect Roberto Sheinberg, a native of Mexico City, Maytum responded to the clients' request for "something Mexican and modern." The design's boxy volumes, vibrant colors,

and emphasis on gardens and outdoor spaces certainly evoke the work of Mexican modernist Luis Barragán. But its large windows, loft-like spaces, and unconcealed photovoltaic panels also suggest a more contemporary approach.

The couple's requirements were relatively simple: they wanted a second-floor master bedroom facing the ocean, a casual living-dining area, some space for houseguests, and a garden. "We decided to make all the rooms open to the ocean," says Sheinberg, "but also to keep the water views hidden until you enter the house—that way there is an element of surprise, a payoff for the long journey from Alaska."

Composed of two main volumes that break up the elongated site and afford ample windprotected patio space, the 4,700-square-foot house (including patio and garage) is a reinterpretation of the traditional Mexican courtyard arrangement. A ceremonial entry sequence proceeds from the desert via a slatted-wood gate along a series of paths, through an open-air tower past gardens and patios, and culminating in the shelter of the house and its stunning ocean vistas (which frequently include a pod of majestic California Gray whales that migrate to Baja's warm waters for mating and birthing). To the basic living spaces the architects added a rooftop deck, a terrace off the guest rooms, a covered outdoor dining area, and the tower with its cut-out corner as a quiet reading space. "The tower was important compositionally," says Sheinberg, "but it was also another way to create outdoor space. We felt this house should encourage as much outdoor living as possible."

From the largest forms to the smallest details, the design was based on locally available materials and techniques that the members of the construction crew, who came from a small town on the Mexican mainland, would know how to handle. Mexican stucco—a nearly maintenance-free cement-plaster recipe that is harder and more concrete-like than American stucco—covers the exterior. The thick concrete-block walls, a typically Mexican construct, are in-filled with concrete for

← Set between a vast track of tropical desert and the shimmering water of the Pacific Ocean, Leddy Maytum Stacy's Casa de Carmen is designed for both shade and spectacular views. extra protection against the heat. The country's ubiquitous blue mosaic tile and blue-gray slate pave the garden walls and paths. Cantera, a pale Mexican stone that looks like limestone but is harder and less porous, adorns the interior floors. All the woodwork—including numerous shutters, gates, and doors—was done on site with available alder wood by local carpenters accustomed to its texture and density.

In every case the architects tried to use what was there and not import from the mainland or the States. This includes all the furniture, which was custom built on site, as well as everything in the gardens. "From the beginning we planned to do a

desert garden," says Sheinberg. "It was always meant to be very dry, using sand from the site. At some point we added a line of cacti, but everything else was found on site."

With no electrical grid to tap into, the house has to generate its own power for everything from heating water to turning on a light. Two 12-by-12-foot photovoltaic panels set in the middle of the garden on a rotating base track the sun for maximum solar gain. So far, Gutierrez and Bradley have not had to resort to the backup generator they keep on hand, even when the house is full of overnight guests. High-efficiency appliances and lighting fixtures help conserve energy. The whole house was designed

to minimize the need for artificial lighting and mechanical air-conditioning: cross ventilation and ceiling fans promote cooling breezes; sun shading at all openings minimizes heat gain; skylights and clerestory windows increase natural light; pale pavers on the roof deck reflect the sunlight and improve heat-gain; and the ocean wall supports a trellis, which provides shade and protects the house during hurricanes.

"We studied all of the ways—both ancient and modern—of keeping the house comfortable," says Sheinberg. "It really helped us understand how to keep the environment comfortable, too."



→ The entry path to the lowslung, concrete and stucco house leads from the slatted gate in the sand-colored wall past the courtyard garden.

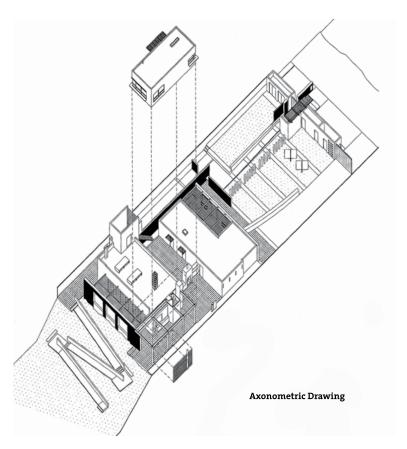


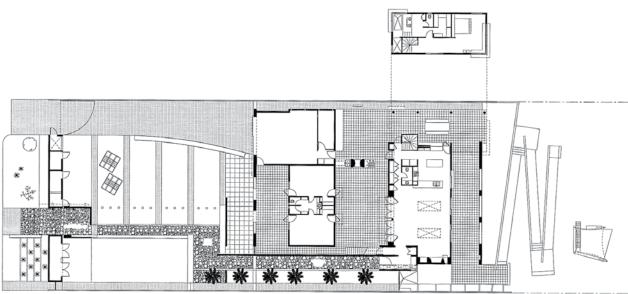
∠ A "dry" garden, composed of cacti and other desert flora collected from around the property, forms the centerpiece of the compound. 





- \leftarrow The interior palette of red tiles, pale yellow walls, and blue accents mimics the colors used outdoors to extend the sense of living space.





Site and Floor Plan

One of the most significant

developments in residential architecture over the last several years, particularly in the United States and Europe, has been the effort to rehabilitate the reputation of prefabricated, or modular, housing. Using powerful design software that allows them to combine the cost savings of factory-built homes with the aesthetic benefits of customized design, a number of young firms are creating modular houses that offer sophisticated architecture at a remarkably low price.

It is now becoming possible to pick a design from one of those firms' Web sites, order a house that can be altered specifically to fit your family's needs and the contours of your building site, get the house delivered on the back of a truck, and have it built—all within in a few short months. Perhaps most important of all, these are not the banal tract homes one tends to associate with the term "prefab." Instead, many are sleek and attractive, driven as much by aesthetics as by economy. A significant number are designed in the modernist idiom, which means you can now bring the Bauhaus to your house on an everyman's budget.

Of course, using mass-produced parts and automated design technology to bring well-designed residences to the middle class has been a dream of architects since the beginning of the modern movement. It emerged during the early years of the twentieth century, as European architects predicted that modern building techniques would help liberate families from cramped, decrepit housing, and again in the postwar period, as architects from Jean Prouvé to Buckminster Fuller to Charles and Ray Eames tried to perfect modular residential designs that could be all but erected on an assembly line. Alas, those dreams have been repeatedly dashed by the realities of the building trade, whose leading companies have proved reluctant to change their ways or to test the market for houses with forward-looking, ornament-free design.

This new wave of prefab-modern architects, however, shows significantly more promise than the ones that came before. There are now more than a dozen firms selling "modern modular" designs; many are run by young, ambitious architects who in the past three to four years have displayed more savvy about how the construction industry works than their prefab predecessors ever did. And as the design featured in the following pages, by the California-based architect Michelle Kaufmann, demonstrates, prefab housing and sustainability are well matched. Every prefab design is fundamentally green by definition, at least in the sense that its construction is bound to leave far less debris and do less damage to a building site than a typical new house. And incorporating additional green features, from solar panels to ambitious ventilation systems, is likely to make prefab housing only that much more attractive to environmentally minded buyers.

In a prefab marketplace that is increasingly crowded with attractive designs and featured regularly in the popular and design press, sustainability can be a smart marketing tool too. If this new crop of modular houses achieves its great potential and allows middle-class families to build their own stylish houses quickly and affordably, prefabrication might just become the best delivery system for sustainable design yet.

 $_{
m Anywhere}$ 181

GLIDE HOUSE

Michelle Kaufmann Designs

Michelle Kaufmann

Anywhere

YEAR 2004

Among the emerging breed of modernist prefab homes, the first to take an active interest in sustainability is the Glide House, an airy, light-filled design by Michelle Kaufmann, a young architect based in Northern California. Kaufmann spent five years in the office of Frank O. Gehry & Partners before leaving to start her own firm. Working with a modular design company in Washington State and builders in Toronto and Vancouver, Kaufmann has begun selling several variations of the Glide House, ranging from one to four bedrooms and from 672 to 2,016 square feet on one or two stories. The price—including the cost of the design, trucking materials to the site, and construction, but excluding the solar panels on the roof and the appliances in the kitchen—begins at about \$120 per square foot for a level lot.

That translates to less than \$200,000 for most variations, a bargain for a house of this level of architectural quality and attention to detail. Kaufmann built a version of the house for herself and her husband in Northern California in early 2004. A few months later, the first Glide House to be sold was erected in Washington state.

A basic wood-frame construction made of prefabricated panels, the house is "designed for clean, simple living in collaboration with nature," in Kaufmann's words. In the single-story base model, the living areas are contained in one long rectangular room. Beneath a relatively high, gently pitched shed roof, the plan includes a glass wall on one side and a row of clerestory windows on the other, above built-in cabinets with sliding birch doors. Bedrooms and bathrooms are tucked away in an adjacent suite of rooms. The basic modules are 14 or 16 feet wide, which allows them to fit on the back of a flatbed truck for delivery and also makes for shallow rooms that are easily ventilated by cross-breezes.

The house features a significant number of green elements. The prefabricated nature of the design results in comparatively little construction waste, particularly on site. Photovoltaic panels can be ordered to cover a sizable percentage of the roof area. More ambitious homeowners can order a version of the house that uses those panels or wind power, or a combination of the two, to produce enough electricity to remove the house from the grid. That means it can be built even on remote sites that lie beyond the reach of local utilities.

In terms of passive rather than active solar power, Kaufmann will work with clients to position the house on their site to minimize solar loss in the winter and solar gain in the summer. Sliding panels of louvered wood cover the long glass facade; they can be adjusted to control the level of sunlight entering the house while maintaining air flow. These panels can be moved to follow the sun or locked in place even when the glass doors behind them are kept open; that arrangement allows owners to cool their houses on a warm day by circulating air rather than running an air conditioner, even when they have to go out.

The materials and finishes, from bamboo flooring to composite concrete countertops that include recycled newspaper and granite ash, were also chosen with sustainability in mind. The walls and roof are made of structurally insulated panels, or SIPS, a system that is well regarded for its insulation and its resistance to mold. The exterior paneling, a choice of COR-TEN steel or the corrugated metal known as Galvalume, is durable and requires little maintenance.

The sustainable ethic in this remarkable design extends even to the smallest details: the storage cabinets that run beneath the clerestory windows in the living room are topped by reflective panels, placed specifically to bounce late-afternoon sunlight onto the ceiling and back down into the house. This small, studied detail, which helps delay the time of day when it becomes necessary to turn on the lights inside, reflects the architect's sensitivity toward potential residents as well as the planet.

→ The basic Glide House module is an attractively spare single-story residence with sliding glass doors along the length of the southern facade. Solar panels and wind turbines can be added to the roof for an additional fee, allowing buyers of the house to live without connection to the power grid.







← The master bedroom features louvered panels that can offer shade or, as shown, slide out of sight on a frame when more sun, or air, is desired.

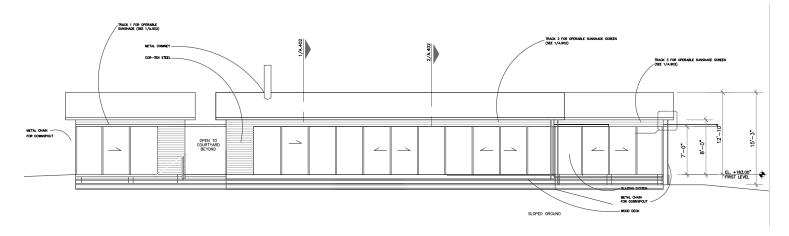
↑ One configuration of the house includes a small courtyard with a fountain or pool. Above the siding, which can be made of either galvanized aluminum or COR-TEN steel, are operable clerestory windows.



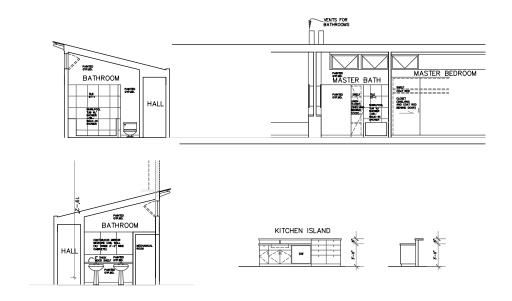
↑ The interior features a loft-like space combining living room, dining room, and kitchen. The tall, narrow room is easily ventilated by cross-breezes flowing from sliding doors on the south side to clerestory windows on the north.

→ The kitchen features composite concrete countertops that include a high percentage of recycled material. The storage bar is finished with birch siding, and the flooring is made of bamboo.





South Elevation



 \leftarrow Section shows the double-pitch of the multi-unit roofline. The roof is angled for optimum performance of (optional) solar panels.

Section

Glide House 187

FEATURED ARCHITECTS

Joachim and Gabriele Achenbach Achenbach Architekten + Designer Reutlinger Strasse 93 Stuttgart D-70597 Germany www.achenbach-architekten.com

David Arkin and Anni Tilt Arkin Tilt Architects 1101 8th Street, #180 Berkeley, California 94710 U.S.A.

www.arkintilt.com

Shigeru Ban Shigeru Ban Architects 5-2-4 Matsubara, Setagaya-ku Tokyo 156-0043 Japan www.shigeruban.com

Mikko Bonsdorff Arkkitehtitoimisto Okulus Oy Kuortaneenkatu 5 00520 Helsinki Finland

Angela Brooks
Pugh + Scarpa Architecture
2525 Michigan Avenue, Building F1
Santa Monica, California 90404
U.S.A.
www.pugh-scarpa.com

Will Bruder Will Bruder Architects 111 West Monroe, Suite 444 Phoenix, Arizona 85003 U.S.A.

www.willbruder.com

Peter Carmichael Cocks Carmichael 200 Gladstone Street South Melbourne 3205 New South Wales Australia

Georg Driendl
Driendl Architects
Mariahilferstrasse 9
A-1060 Vienna
Austria
www.driendl.at

Allison Ewing and William McDonough William McDonough + Partners 700 East Jefferson Street Charlottesville, Virginia 22902 U.S.A. www.mcdonoughpartners.com

Ted Flato, Bob Harris, Heather DeGrella Lake/Flato Architects 311 Third Street, #200 San Antonio, Texas 78205 U.S.A. www.lakeflato.com Cath Hall, Mike Verdouw, Fred Ward 1+2 Architecture 31 Melville Street Hobart, Tasmania 7000 Australia www.1plus2architecture.com

Frank Harmon
Frank Harmon and Associates
706 Mountford Street
Raleigh, North Carolina 27603
U.S.A.
www.frankharmon.com

David Hertz
David Hertz Architects/Syndesis
2908 Colorado Avenue
Santa Monica, California 90403
U.S.A.
www.syndesisinc.com

Steven Holl
Steven Holl Architects
450 West 31st Street, 11th floor
New York, New York 10001
U.S.A.
www.stevenholl.com

Reijo Jallinoja Arkkitehti Oy Reijo Jallinoja Siltatie 1 00140 Helsinki Finland Rick Joy Rick Joy Architects 400 South Rubio Avenue Tucson, Arizona 85701 U.S.A.

Michelle Kaufmann Michelle Kaufmann Designs Novato, CA 94945 U.S.A. www.michellekaufmanndesigns.com

Hannu Kiiskilä ARRAK Arkkitehdit Unioninkatu 45 B 42 00170 Helsinki Finland

www.glidehouse.com

Rien Korteknie and Mechthild Stuhlmacher Korteknie Stuhlmacher Architecten 's Gravendijkwal 73f 3021 EE Rotterdam postbus 25012 3001 HA Rotterdam The Netherlands www.kortekniestuhlmacher.nl

Kengo Kuma Kengo Kuma & Associates 2- 24- 8 Minami Aoyama Minato- ku Tokyo 107- 0062 Japan wwwo2.so-net.ne.jp/~kuma Annabel Lahz and Andrew Nimmo Lahz Nimmo Architects Level 5 116-122 Kippax Street Surry Hills, New South Wales 2010 Australia www.lahznimmo.com

Brian MacKay-Lyons Brian MacKay-Lyons Architects 2188 Gottingen Street Halifax, Nova Scotia B3K 3B4 Canada www.bmlaud.ca

Marsha Maytum and Roberto Sheinberg Leddy Maytum Stacy Architects 677 Harrison Street San Francisco, California 94107 U.S.A. www.lmsarch.com

Dave Miller
The Miller/Hull Partnership
Polson Building
71 Columbia, 6th floor
Seattle, Washington 98104
U.S.A.
www.millerhull.com

Jim Olson
Olson Sundberg Kundig Allen Architects
159 South Jackson Street, 6th floor
Seattle, Washinton 98104
U.S.A.
www.olsonsundberg.com

Rafael Pelli Cesar Pelli & Associates Architects 322 8th Avenue, 18th floor New York, New York 10001 U.S.A. www.cesar-pelli.com

Dietrich Schwarz Schwarz Architektur Via Calundis 8 CH-7013 Domat/Ems Switzerland www.schwarz-architektur.ch

Jennifer Siegal Office of Mobile Design 1725 Abbot Kinney Boulevard Venice, California 90291 U.S.A. www.designmobile.com

Kirsti Siven Kirsti Sivén & Asko Takala Korkeavuorenkatu 25 A 5 00130 Helsinki Finland

Werner Sobek
Werner Sobek Ingenieure
Albstrasse 14
70597 Stuttgart
Germany
www.wernersobek.com

RESOURCES

Alliance to **Energy and Environmental Energy Star** Environmental Save Energy **Building Association Appliances Program Building News** (www.buildinggreen.com) (www.ase.org) (www.eeba.org) (www.energystar.gov) **Global Environmental** Global Green Green Building Rocky Mountain Options Institute Alliance (www.geonetwork.org) (www.globalgreen.org) (www.gbapgh.org) (www.rmi.org) Sustainable **U.S.** Department U.S. Green **World Green Building Building Industry Council** of Energy **Building Council** Council (www.sbicouncil.org) (www.energy.gov) (www.usgbc.org) (www.worldgbc.org)

PHOTOGRAPHY CREDITS

P.A.R.A.S.I.T.E.	Anne Bousema
156 Reade Street	Paul Warchol
Colorado Court	Marvin Rand
Viikki	Jussi Tiainen
130 East Union Street	James F. Housel/Benjamin Benschneider (p. 40 bottom left)
Sea Train House	Undine Pröhl
The Solaire	Jeff Goldberg/Esto
Solar Tube	Bruno Klomfar (p. 59 bottom)/James Morris
Charlotte Residence	Philip Beaurline
Villa Sari	Matti Karjanoja
Little Tesseract	Bilyana Dimitrova
Mill Valley Straw-Bale House	Edward Caldwell (p. 80; 83 top and middle)/John Dolan (p. 82; 83 bottom)
Naked House	Hirooyuki Hirai
House with Shades	Holger Hill
SolarHaus III	Frederic Comtesse
Great (Bamboo) Wall	Satoshi Asakawa
R128	Roland Halbe
Howard House	Undine Pröhl (p. 114; p. 117 left; p. 118 top left and right)
	James Steeves (p. 116; p. 117 right; p. 118 bottom left and right)
Swart Residence	Derek Swalwell
Lake Washington House	Eduardo Calderón
Walla Womba Guest House	1 + 2 Architecture/Peter Hyatt (p. 130)
McKinley House	Mark Seelen
Tucson Mountain House	Undine Pröhl
Giles Loft/Studio	Paul Hester
LoLoma 5 Lofts	Bill Timmerman
Casaurina Beach House	Brett Boardman
Taylor House	James West
Casa de Carmen	Luis Gordoa

Photography Credits 191

This book is printed on Zander Mega, which is made from 40 percent reclaimed pulp.

The typefaces used in this book are Thesis Serif, Clarendon, and Rosewood.

Colophon